

FILTER PANEL

Outlet Location ...
All

Outlet Size
All

Outlet Type
All

\$1.20M

TOTAL SALES



\$141

AVG SALES



9K

NO OF ITEMS



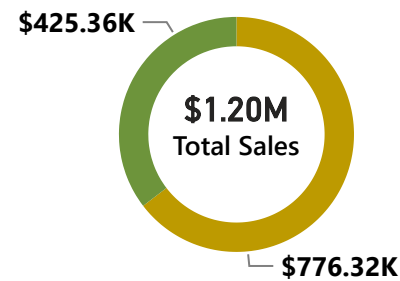
3.9

AVG RATING



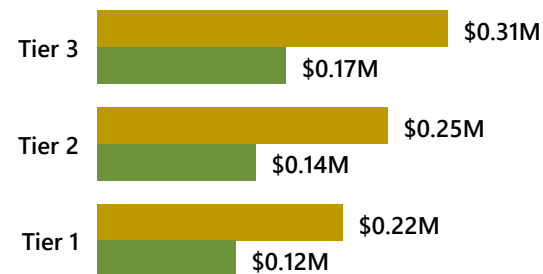
FAT CONTENT

● Low Fat ● Regular

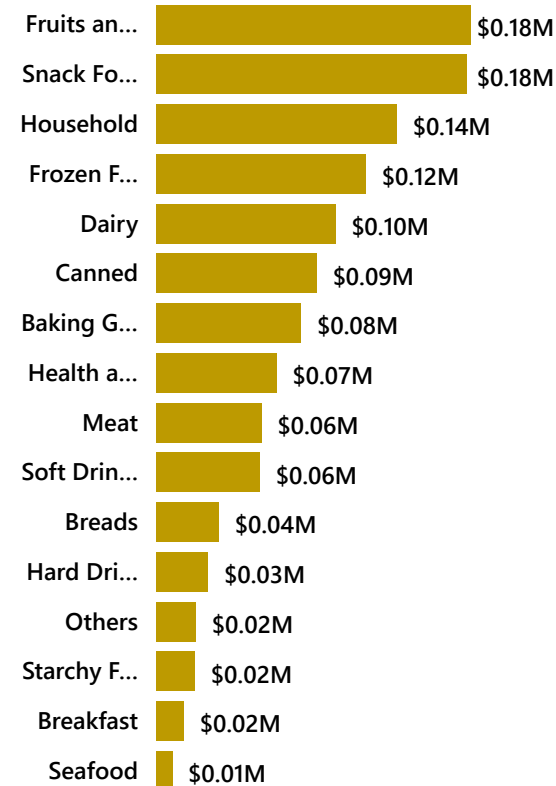


FAT BY OUTLET

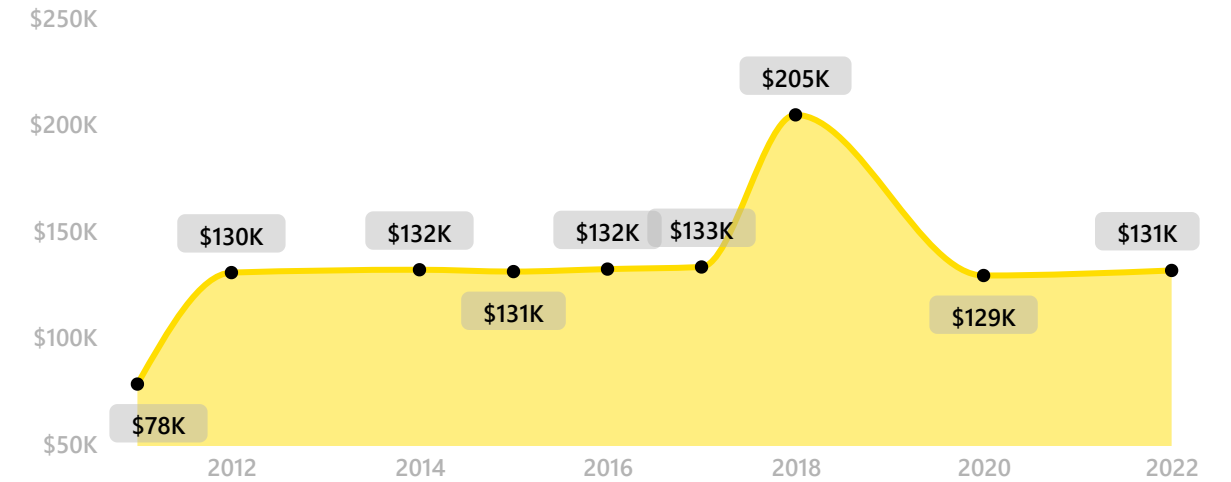
● Low Fat ● Regular



ITEM TYPE

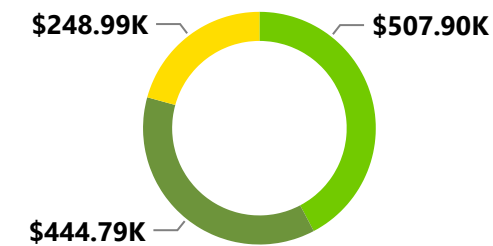


OUTLET ESTABLISHMENT

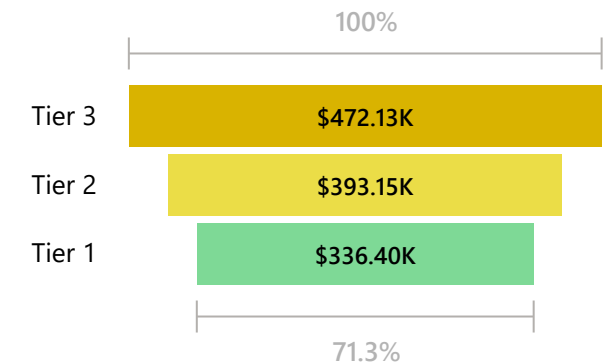


OUTLET SIZE

● Medium ● Small ● High



OUTLET LOCATION



OUTLET TYPE

Outlet Type	Total Sales	No Of Itmes	Avg Sales	Avg of rating	Item Visibility
Grocery Store	\$151.94K	1083	\$140	3.93	0.10
Supermarket Type1	\$787.55K	5577	\$141	3.92	0.06
Supermarket Type2	\$131.48K	928	\$142	3.93	0.06
Supermarket Type3	\$130.71K	935	\$140	3.91	0.06