

ROAD ACCIDENT ANALYSIS

CY = Current
..

Road Type

All

Weather Condition

All

Total CY Casualties

195.7K

-11.9%

Total CY Accidents

144.4K

-11.7%

CY Fatal Casualties

2.9K

-33.3%

CY Serious Casualties

27.0K

-18.2%

CY Slight Casualties

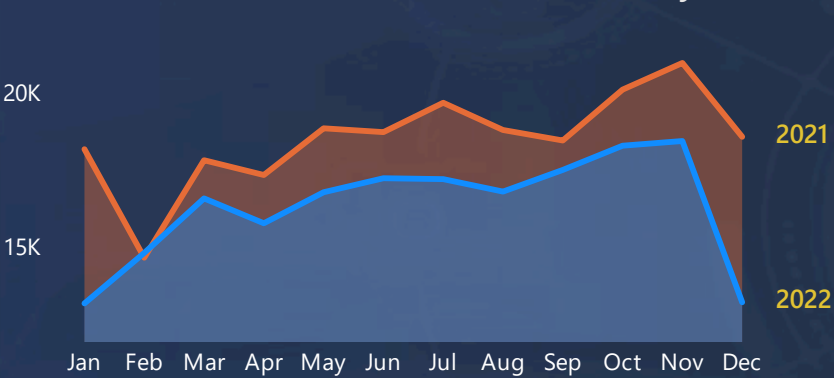
165.8K

-10.6%

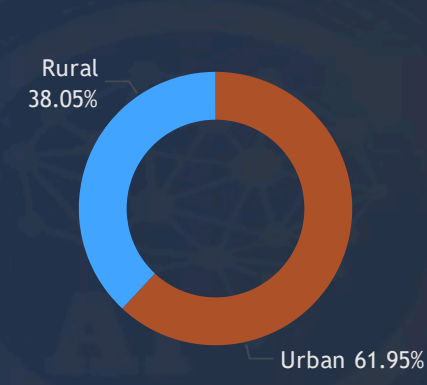
Casualties by Vehicle Type



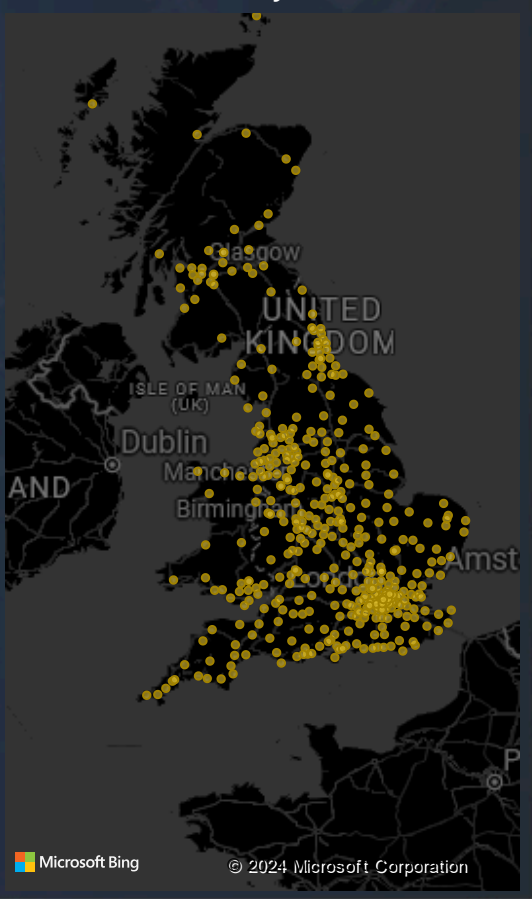
CY Casualties Vs PY Casualties Monthly Trend



C.Y Casualties by Urban/Rural



Casualties by Location



C.Y Casualties by Road Type



C.Y Casualties by Light Cond.

