

# Credit Card Transaction Dashboard

Total Revenue

55M

Total Interest

7.8M

Amount

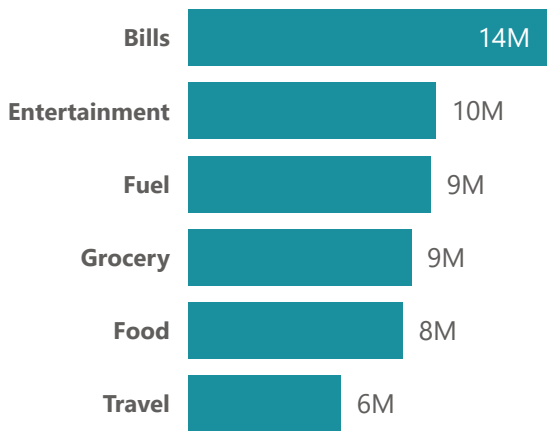
45M

Count

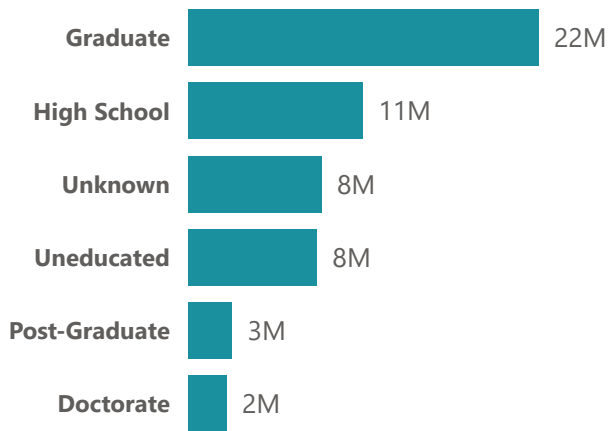
656K

Card_Category	Sum of Revenue	Sum of Total_Trans_Amt	Sum of Interest_Earned
Blue	46139398	36957875	6495888
Silver	5586332	4586746	812081
Gold	2454072	2024078	373784
Platinum	1135608	953314	161629
Total	55315410	44522013	7843382

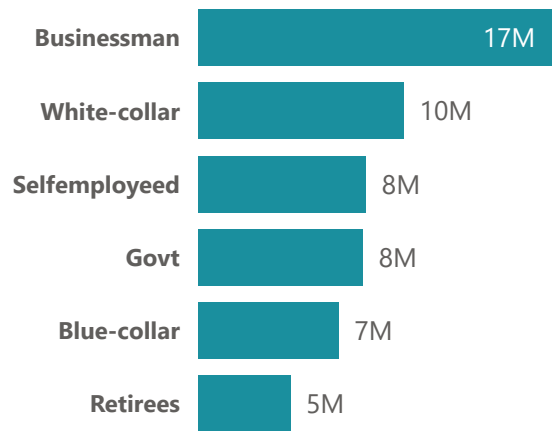
## Revenue by Expenditure Type



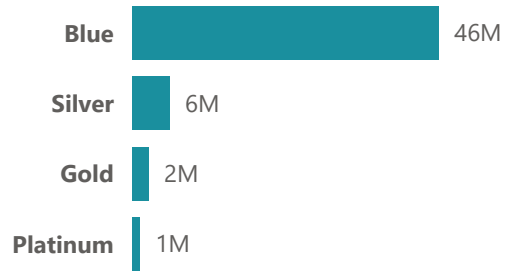
## Revenue by Education Level



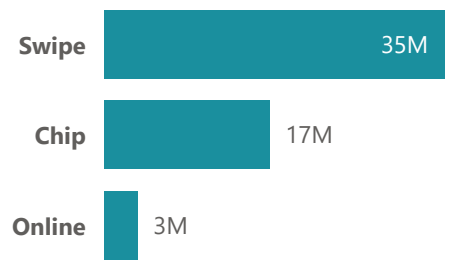
## Revenue by Customer Job



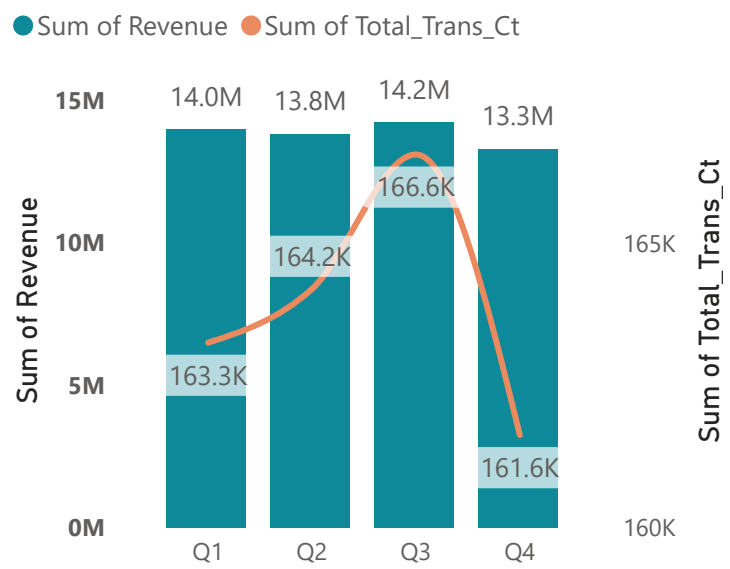
## Revenue by Card



## Revenue by Use Chip



## QTR Revenue and Total Trans Count



Week\_Start\_Date

All

F M

Medium Low High

Silver Blue Gold Platinum

# Credit Card Customer Dashboard

Total Revenue

55M

Total Interest

7.8M

Amount

45M

CSS

3.19

Q4

Q3

Q2

Q1

Week\_Start\_Date

All

Silver

Blue

Gold

Platinum

Swipe

Online

Chip

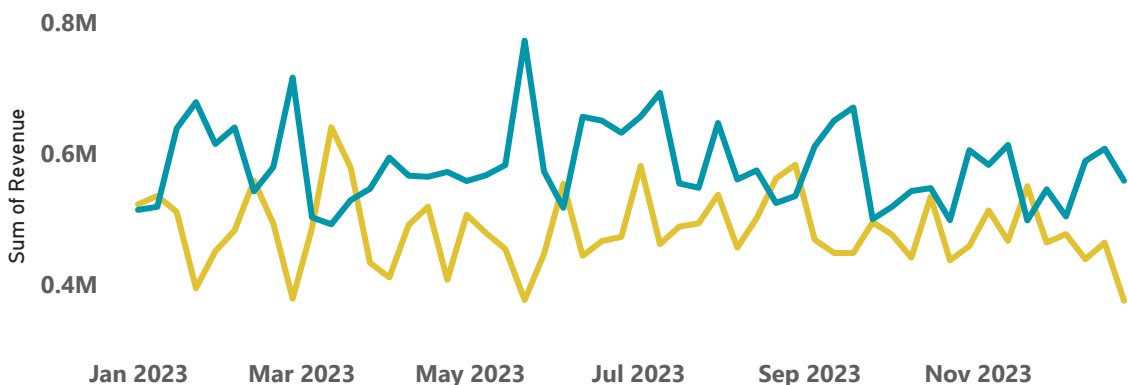
M

30M

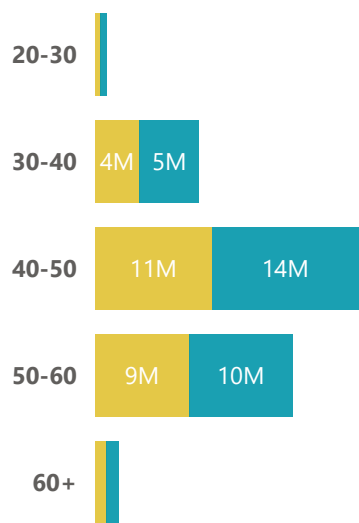
F

25M

## Revenue by Week



## Revenue by Age Group



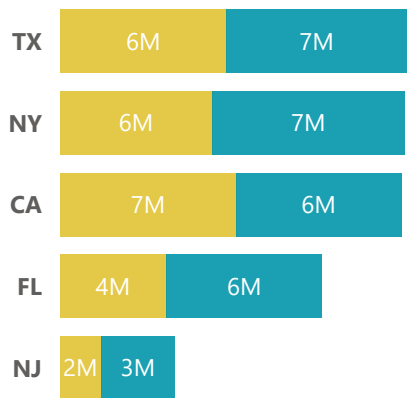
Customer\_Job

Sum of Revenue

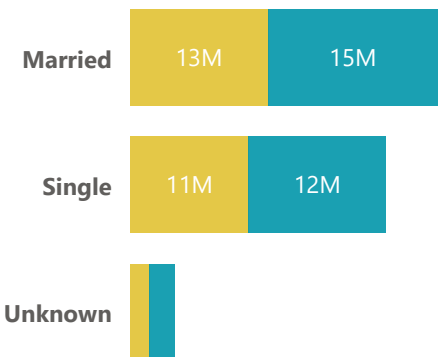
Sum of Income

White-collar	10114656	103930055
Selfemployed	8261758	75313288
Govt	8111701	88773989
Businessman	17387832	186959919
Blue-collar	6904279	72262158
Total	50780226	527239409

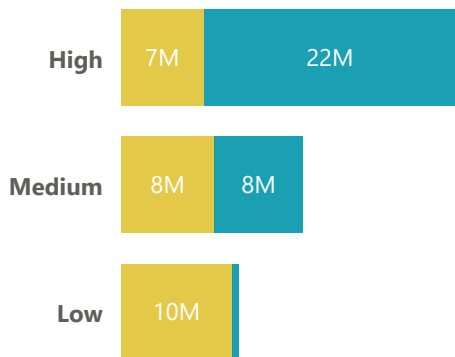
## Top 5 States



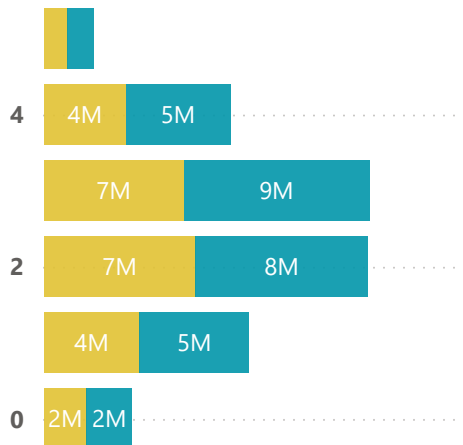
## Revenue by Martial Status



## Revenue by Income Group



## Revenue by Dependent



## Revenue by Education

