



## Shorts

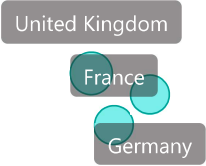
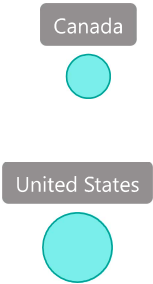


Select all

Europe

North America

Pacific





Selected Product:

Road Tire Tube

Price Adjustment (%)

0.40



Product Metric Selection

- ☐ Orders
- ☐ Revenue
- ☒ Profit
- ☐ Returns
- ☐ Return %

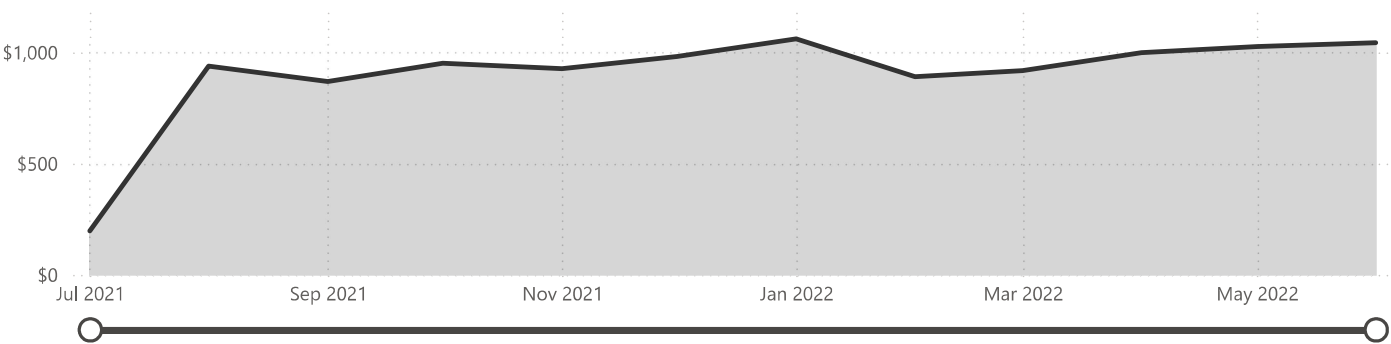
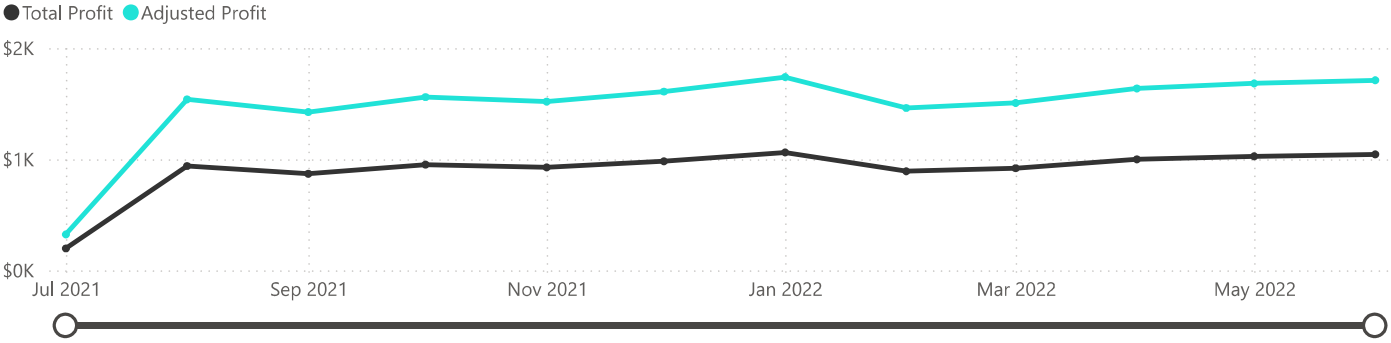
Monthly Orders vs. Target



Monthly Revenue vs. Target



Monthly Profit vs. Target



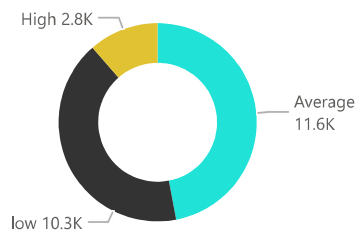
17.4K

UNIQUE CUSTOMER'S

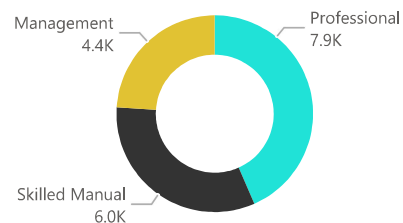
\$1,431

REVENUE PER CUSTOMER

Orders by Income Level

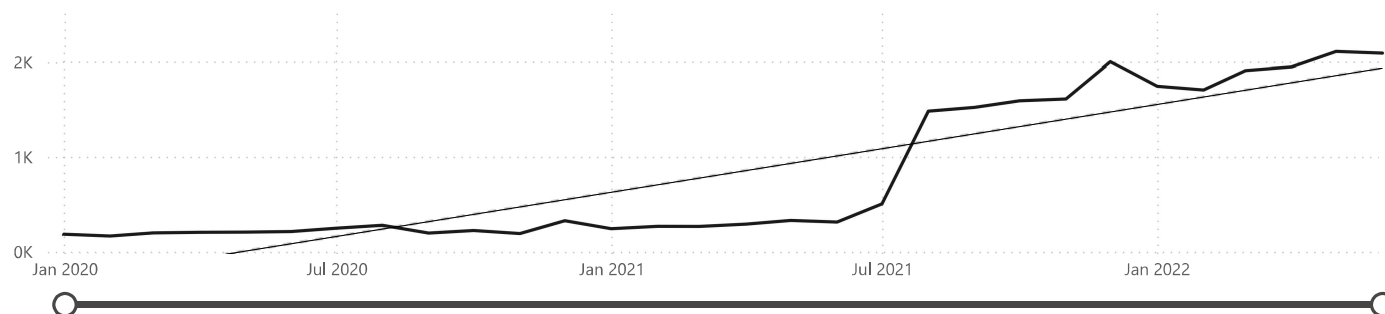


Orders by Occupation



Total Customers

Revenue Per Customer



Top 100 Customers

Customer Key	Full Name	Orders	Revenue
11091	Mr. Dalton Perez	26	\$1,513
11223	Mrs. Hailey Patterson	26	\$1,616
11300	Mr. Fernando Barnes	26	\$1,839
11330	Mr. Ryan Thompson	26	\$1,597
11331	Mrs. Samantha Jenkins	26	\$1,740
11185	Mrs. Ashley Henderson	25	\$1,717
11200	Mr. Jason Griffin	25	\$1,614
11176	Mr. Mason Roberts	24	\$1,526
11262	Mrs. Jennifer Simmons	24	\$1,465
11277	Mr. Charles Jackson	24	\$1,777
11287	Mr. Henry Garcia	24	\$1,443
11566	Ms. April Shan	24	\$1,424
11711	Mr. Daniel Davis	24	\$1,404
11276	Mrs. Nancy Chapman	23	\$1,111
11203	Mr. Luis Diaz	17	\$1,002
11215	Mrs. Ana Perry	17	\$1,336
11078	Ms. Gina Martin	16	\$991
Total		1,272	\$6,15,329

2020

2022

Top Customer By Revenue:

Mr. Maurice Shan

Orders:

6

Revenue:

12.4K



Among customers in skilled manual roles in 2022, Ruben Suarez drove the most revenue at \$4683