

# GLOBAL TERRORISM DASHBOARD

The graphic features a stylized background with a warm orange and yellow gradient, suggesting a sunset or sunrise. Silhouettes of five armed individuals are positioned across the middle ground, holding various types of firearms. Behind them, a city skyline is visible with several tall buildings. The overall aesthetic is modern and thematic, related to security and terrorism.

**OVERVIEW**

**ANALYTICAL**

YEAR   
All

COUNTRY   
All

WEAPON TYPE   
All

# OVERVIEW REPORT

OVERVIEW

ANALYTICAL



Total attacks  
**182K**

Rate of success  
**162K**

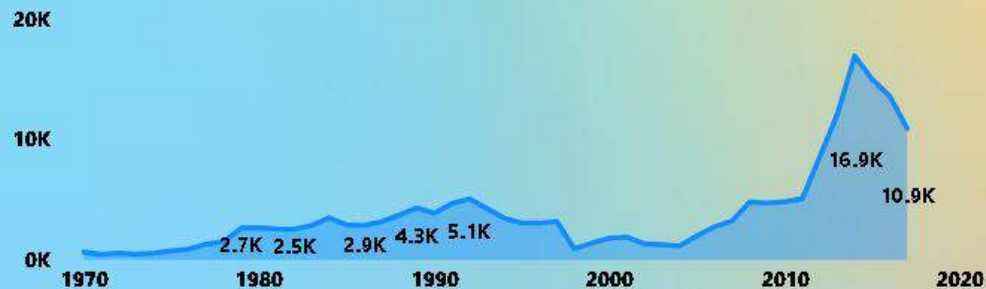
Total countries  
**205**

Wounded people  
**524K**

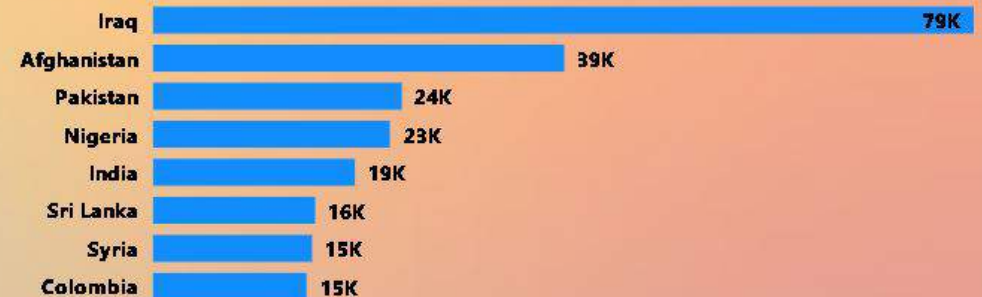
Most Deadly group  
**Taliban**

Total killed people  
**412K**

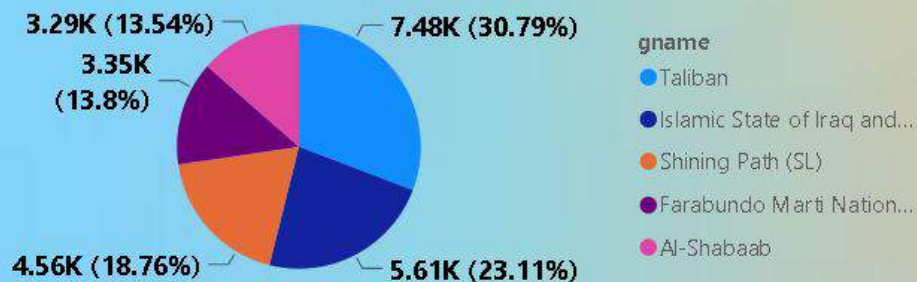
Total attacks by year



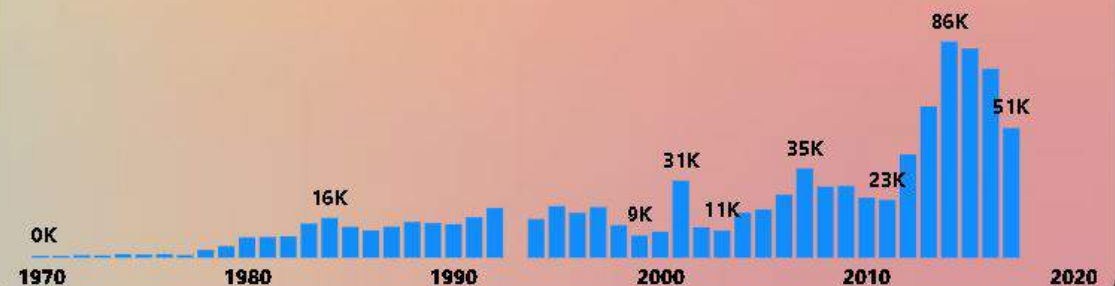
Most killed people by country



Top 5 Terrorist Group



Year wise casualties





YEAR

▼

All

▼

COUNTRY

▼

All

▼

WEAPON TYPE

▼

All

▼

# ANALYTICAL REPORT

OVERVIEW

ANALYTICAL



## Most common attack type

Bombing/Explosion

## Most used weapon type

Explosives

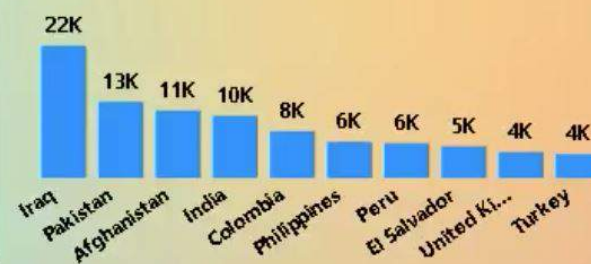
## Most attacked country

Iraq

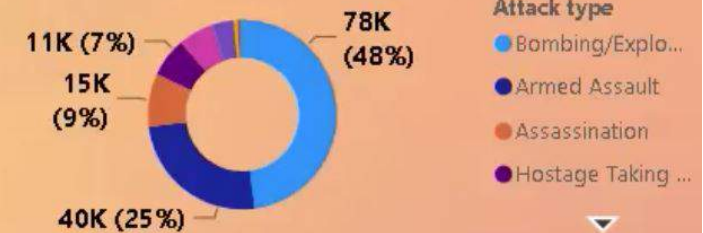
## Success rate by region



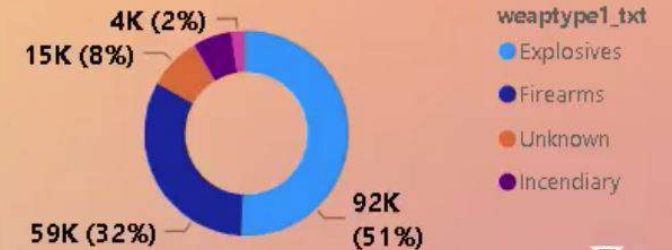
## Success rate by country (Top 10)



## Success rate by Attack type



## Success rate by weapon type



## Success rate by country



## Success rate by target type

