

12.97K

Sum of Profit

1673

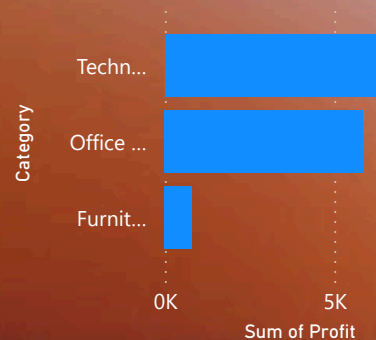
Sum of Quantity

93.33K

Sum of Sales

Sales Dashboard

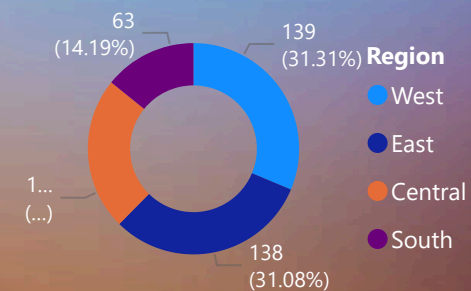
Sum of Profit by Category



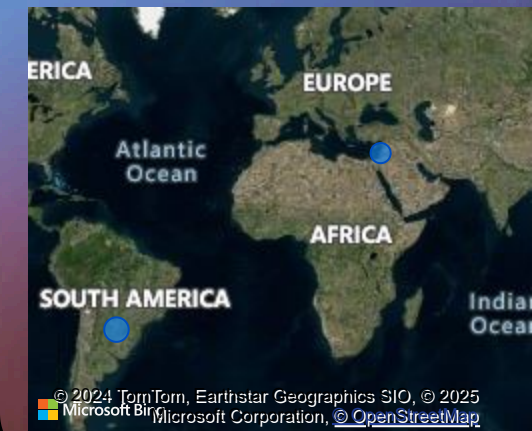
Count of Customer Name by City



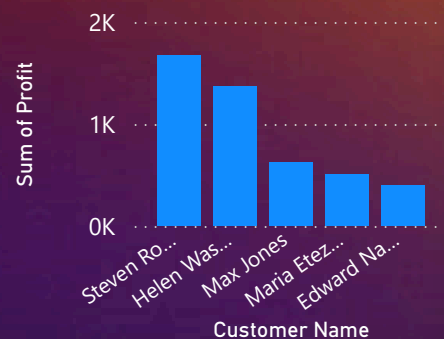
Count of Customer Name by Region



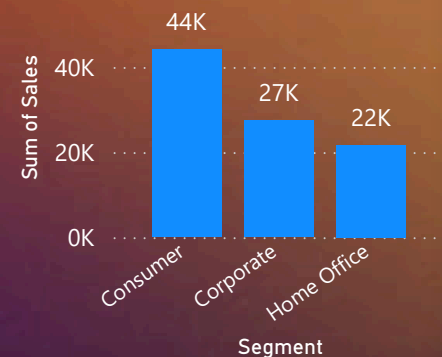
Sum of Sales by Region



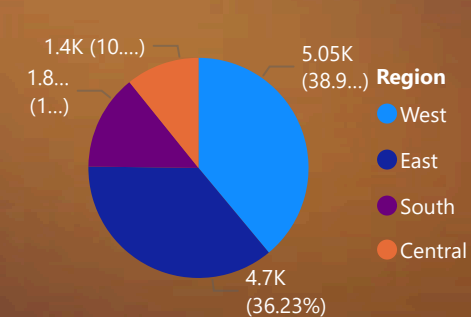
Sum of Profit by Customer Name



Sum of Sales by Segment



Sum of Profit by Region



Month, Year

- ☐ Select all
- ☐ January
- ☐ February
- ☐ March
- ☐ April
- ☐ May
- ☐ June
- ☐ ...