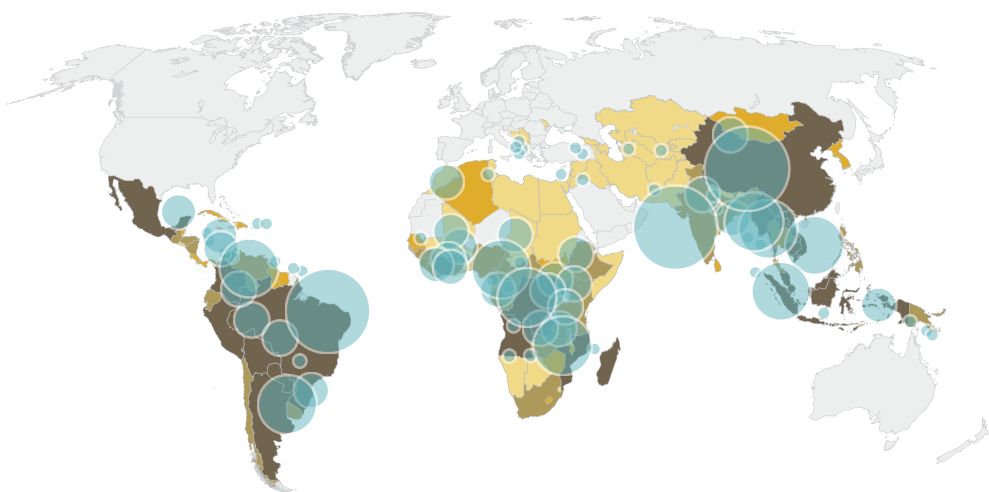
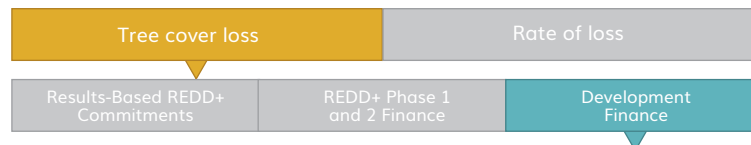


NYDF Interactive Map (edit title)

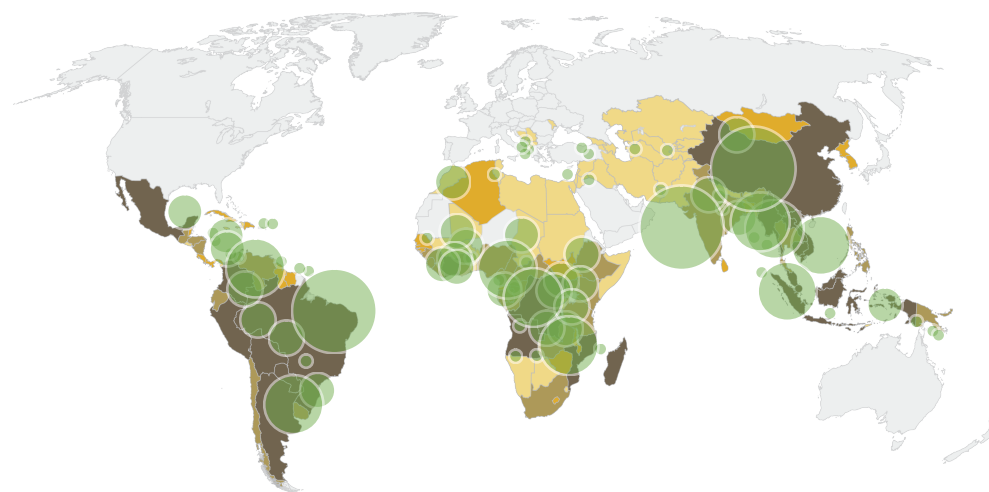
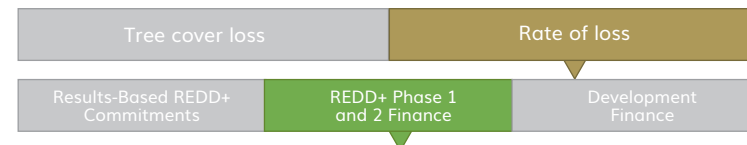


■ <30,000 ha
 ■ 30,000 - 100,000 ha
 ■ 100,000 - 1,000,000 ha
 ■ >1,000,000 ha
 ■ No data available, no forest loss reported, and Annex 1 countries




Tree cover loss (Mha) TOP 10 Cumulative 2010-2015		Mitigation-related development finance commitments for the forestry sector (USD million) TOP 10	
Brazil	14.4	India	372
Indonesia	9.9	China	290
DRC	5.1	Brazil	247
China	3.3	Indonesia	181
Malaysia	3.0	Vietnam	168
Paraguay	2.4	Philippines	121
Argentina	2.2	Argentina	89
Bolivia	1.7	Cameroon	89
Madagascar	1.4	DRC	75
Myanmar	1.4	Laos	73

NYDF Interactive Map (edit title)



■ <30,000 ha
 ■ 30,000 - 100,000 ha
 ■ 100,000 - 1,000,000 ha
 ■ >1,000,000 ha
 ■ No data available, no forest loss reported, and Annex 1 countries



Tree cover loss (Mha) TOP 10 Cumulative 2010-2015		Mitigation-related development finance commitments for the forestry sector (USD million) TOP 10	
Brazil	14.4	India	372
Indonesia	9.9	China	290
DRC	5.1	Brazil	247
China	3.3	Indonesia	181
Malaysia	3.0	Vietnam	168
Paraguay	2.4	Philippines	121
Argentina	2.2	Argentina	89
Bolivia	1.7	Cameroon	89
Madagascar	1.4	DRC	75
Myanmar	1.4	Laos	73