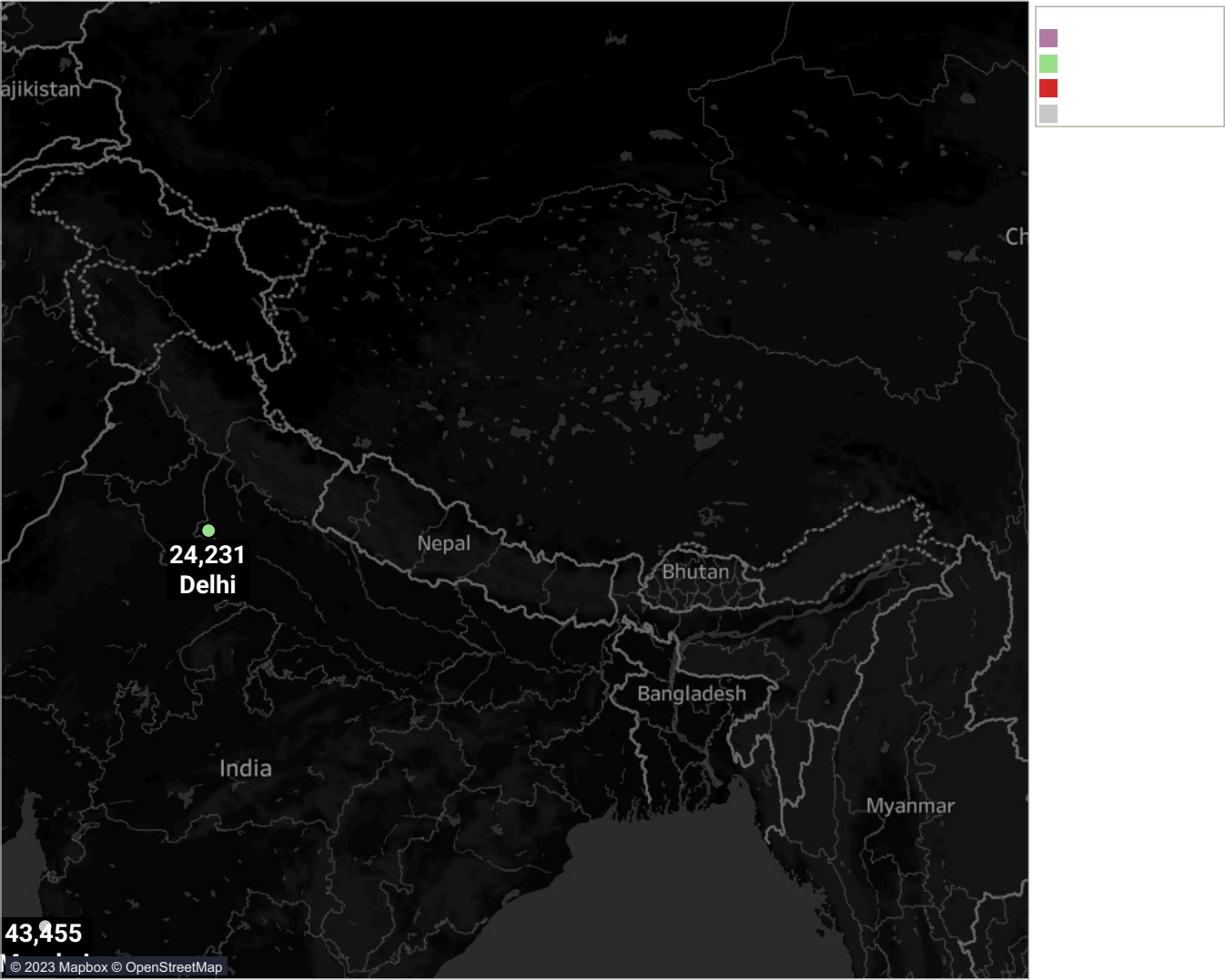



Radisson Analysis Story

Mumbai has made highest No of Successful Bookings-43,455	Elite and Premium room classes are the top 2 highest revenue contributors	Other platforms and make your trip contributed 42% of the total checked out bookings	All properties have average 25% cancellation rate and 50% Occupancy rate
--	---	--	--



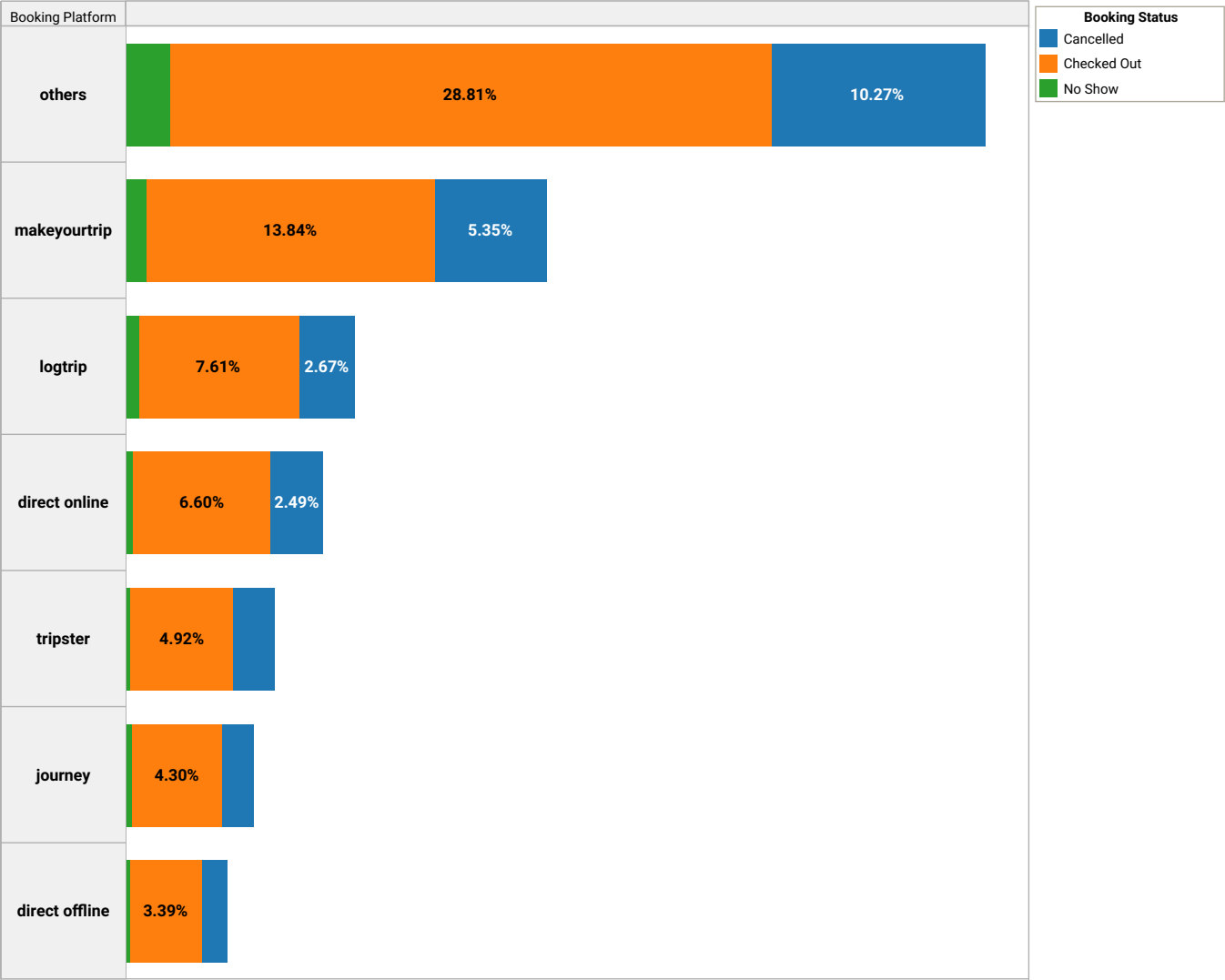
Radisson Analysis Story

Mumbai has made highest No of Successful Bookings-43,455	Elite and Premium room classes are the top 2 highest revenue contributors	Other platforms and make your trip contributed 42% of the total checked out bookings	All properties have average 25% cancellation rate and 50% Occupancy rate
--	---	--	--



Radisson Analysis Story

Mumbai has made highest No of Successful Bookings-43,455	Elite and Premium room classes are the top 2 highest revenue contributors	Other platforms and make your trip contributed 42% of the total checked out bookings	All properties have average 25% cancellation rate and 50% Occupancy rate
--	---	--	--



Radisson Analysis Story

Mumbai has made highest No of Successful Bookings-43,455	Elite and Premium room classes are the top 2 highest revenue contributors	Other platforms and make your trip contributed 42% of the total checked out bookings	All properties have average 25% cancellation rate and 50% Occupancy rate
--	---	--	--

Property Name	Property Id (..	Revenue	Capacity	Successful ..	Occupancy %	Cancelled B..	
Radisson Bay	16562	\$4.37M	9,016	4,820	53.46%	30.83%	
	17562	\$3.91M	7,636	3,424	44.84%	29.30%	
	18562	\$4.56M	11,132	7,333	65.87%	27.59%	
	19562	\$5.71M	8,832	5,812	65.81%	21.77%	
Radisson Blu	16561	\$4.70M	6,716	4,418	65.78%	26.80%	
	17561	\$5.91M	7,820	5,183	66.28%	23.77%	
	18561	\$3.68M	9,844	6,458	65.60%	26.26%	
	19561	\$4.78M	10,764	5,736	53.29%	28.50%	
Radisson City	16560	\$4.61M	8,740	4,693	53.70%	21.50%	
	17560	\$6.96M	11,316	6,013	53.14%	25.68%	
	18560	\$4.11M	10,028	6,638	66.19%	23.15%	
	19560	\$5.39M	9,108	5,979	65.65%	25.25%	
Radisson Exotica	16559	\$9.40M	11,132	7,338	65.92%	25.81%	
	17559	\$7.44M	9,292	6,142	66.10%	25.45%	
	18559	\$3.83M	11,776	5,256	44.63%	23.47%	
	19559	\$4.02M	8,740	4,705	53.83%	25.39%	
Radisson Grands	16558	\$2.91M	4,784	3,153	65.91%	26.05%	
	17558	\$6.09M	9,384	5,036	53.67%	28.81%	
	18558	\$3.93M	8,372	4,475	53.45%	22.55%	
	19558	\$3.81M	9,844	4,371	44.40%	22.59%	
Radisson Palace	16563	\$7.41M	10,764	7,147	66.40%	24.03%	
	17563	\$7.83M	9,568	6,337	66.23%	27.45%	
	18563	\$2.97M	8,924	4,728	52.98%	25.24%	
	19563	\$4.43M	10,120	5,413	53.49%	27.27%	
Radisson Seasons	17564	\$4.42M	8,924	3,982	44.62%	23.48%	