

INVESTMENT ASSIGNMENT SUBMISSION

Name: Rohan Bhale

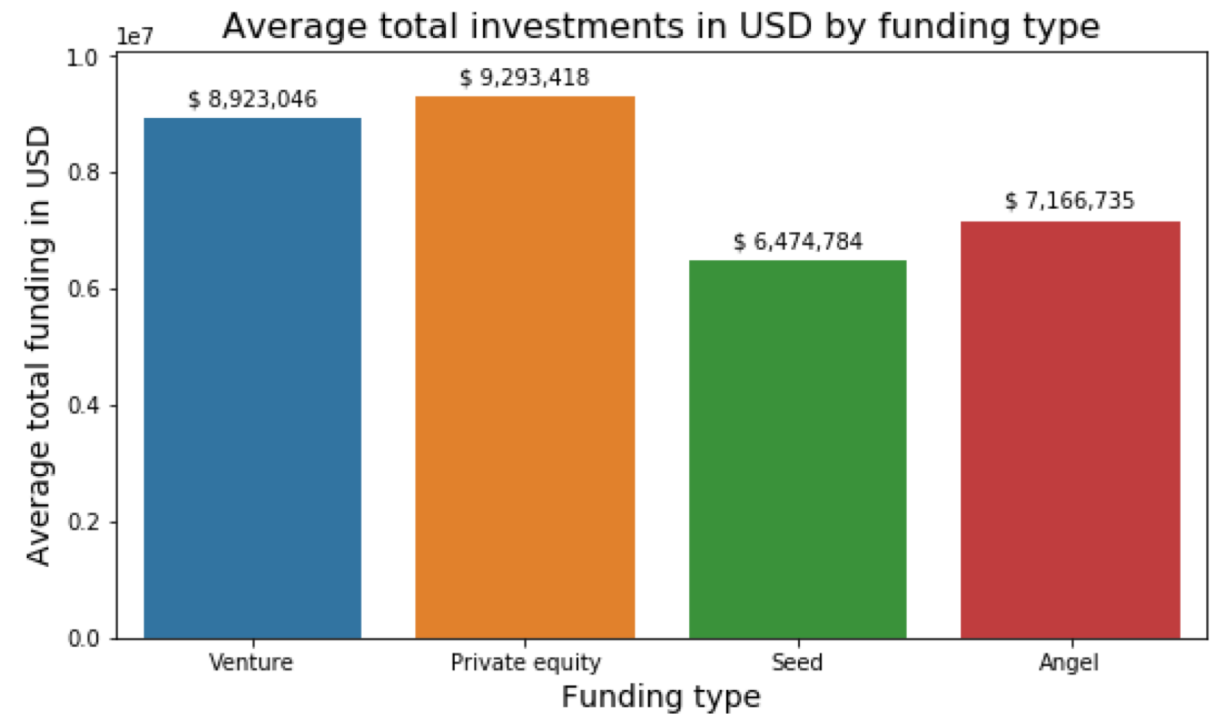
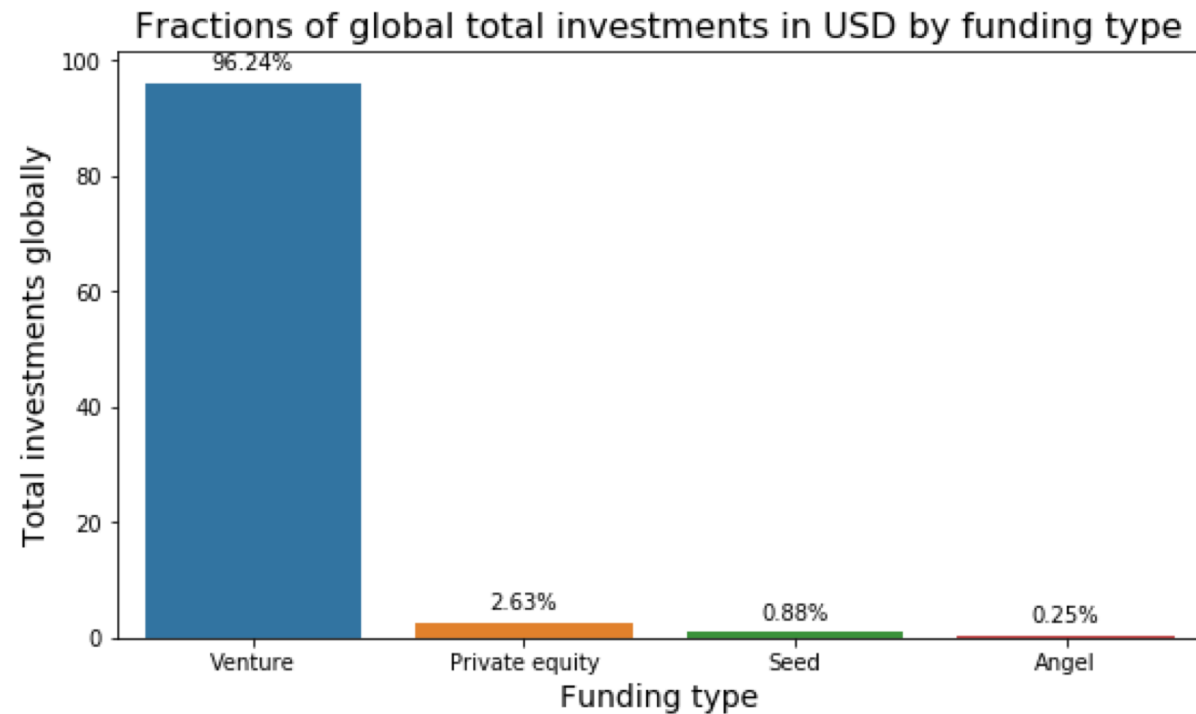
Spark Funds Investment Objectives and Strategy

- Finding the best funding type.
- Finding the top 3 countries for investing.
- Finding top 3 sectors for investing
- Invest where most other investors are investing.

Finding the best funding type(Criteria)

- We are limiting funding types to **venture, private equity, seed and angel.**
- **Higher the fraction of investment of a type, higher the number of investors can be assumed.**
- **Higher the average amount of investment in a type, higher the number of investors can be assumed.**

Finding the best funding type(Analysis)



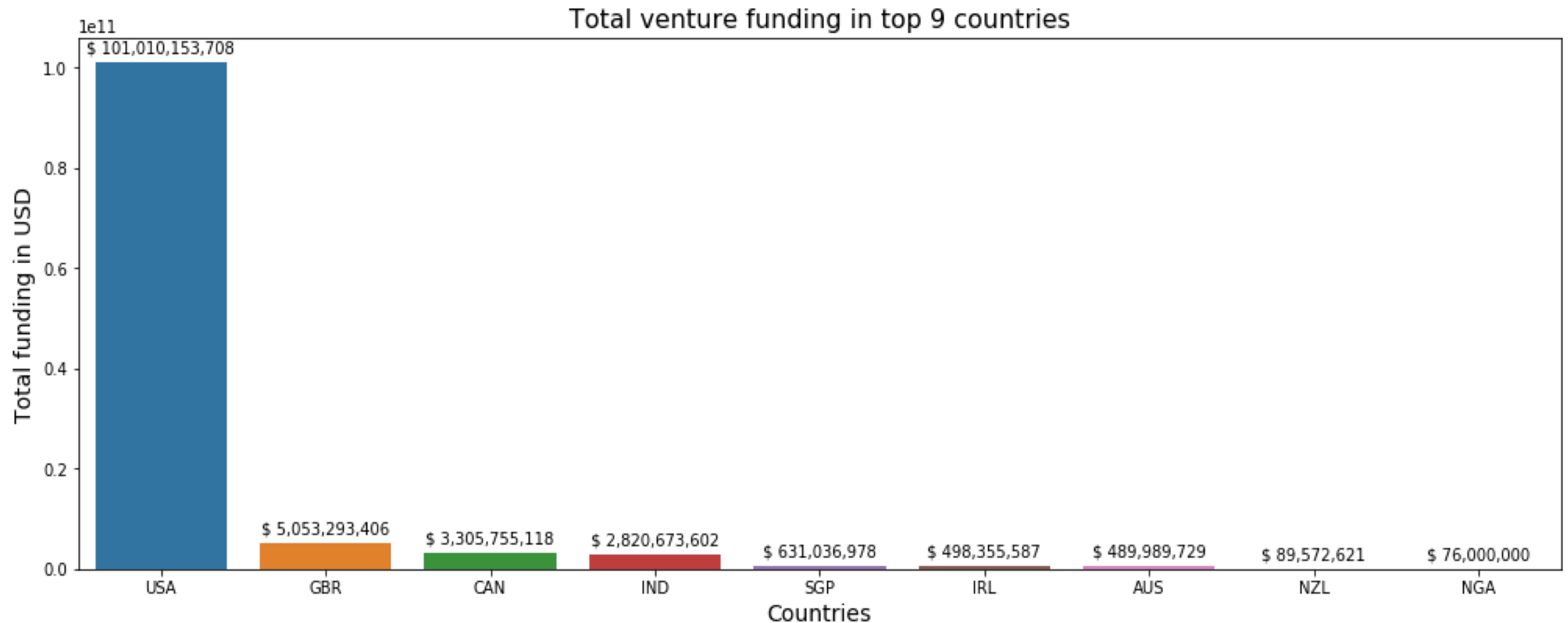
Finding the best funding type(Conclusion)

- **Venture** funding has a very high fraction of **96.24%** in the total investments globally.
- The average total investments are high in **Venture** and **Private equity**.
- Venture and Private equity have roughly \$ 89,00,000 and \$ 92,00,000 investments.
- Considering the factors of **fraction of investments** and **average amount**, we can confirm the fact that **Venture has the highest number of investors**.
- Best funding type: **Venture**

Finding the top 3 countries for investing(Criteria)

- The country should be **English-Speaking**.
- The **total venture funding for investments between the range 5-15 million USD** should be high.

Finding the top 3 countries for investing(Analysis)



Finding the top 3 countries for investing(Conclusion)

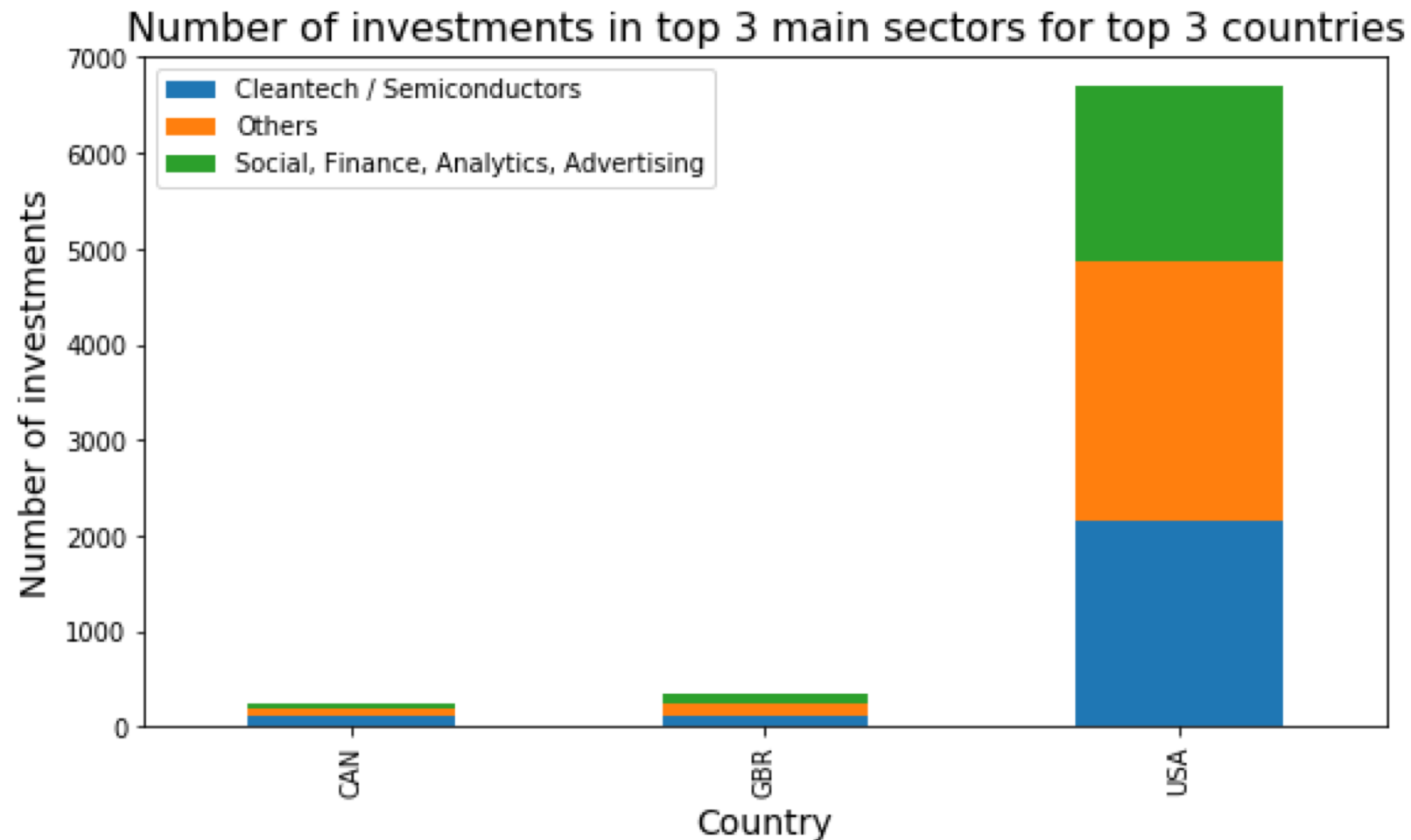
- The plot shows **English-Speaking** countries for **total venture funding** for **investments between the range 5-15 million USD** should be high.
- Top 3 countries for venture investing based on total venture funding:
 1. **United States: \$ 101,010,000,000**
 2. **United Kingdom: \$ 5,053,293,406**
 3. **Canada: \$ 3,305,755,118**

Finding top 3 sectors for investing(Criteria/Analysis)

- The **number of investments** should be high for the sectors.
- The table below shows the number of investments in 8 different sectors.

main_sector	Others	Cleantech / Semiconductors	Social, Finance, Analytics, Advertising	News, Search and Messaging	Health	Manufacturing	Entertainment	Automotive & Sports
country_code								
CAN	99.0	99.0	50.0	44.0	17.0	30.0	20.0	2.0
GBR	137.0	114.0	95.0	66.0	23.0	40.0	51.0	16.0
USA	2732.0	2145.0	1813.0	1445.0	853.0	739.0	520.0	157.0

Finding top 3 sectors for investing(Analysis)



Finding top 3 sectors for investing(Conclusion)

- The top 3 sectors for investing can be determined from the table and plot, with respect to number of investments in the top 3 countries:
 1. **Others**
 2. **Cleantech / Semiconductors**
 3. **Social, Finance, Analytics, Advertising**

Spark Funds Investment Objectives and Strategy

Conclusions:

- Finding the best funding type: **Venture**
- Finding the top 3 countries for investing:
 1. **United States**
 2. **United Kingdom**
 3. **Canada**
- Finding top 3 sectors for investing
 1. **Others**
 2. **Cleantech / Semiconductors**
 3. **Social, Finance, Analytics, Advertising**