

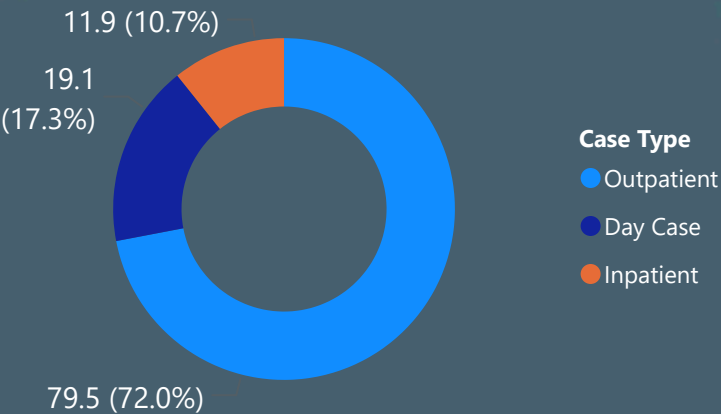
Summary

689K

Latest Month Wait List

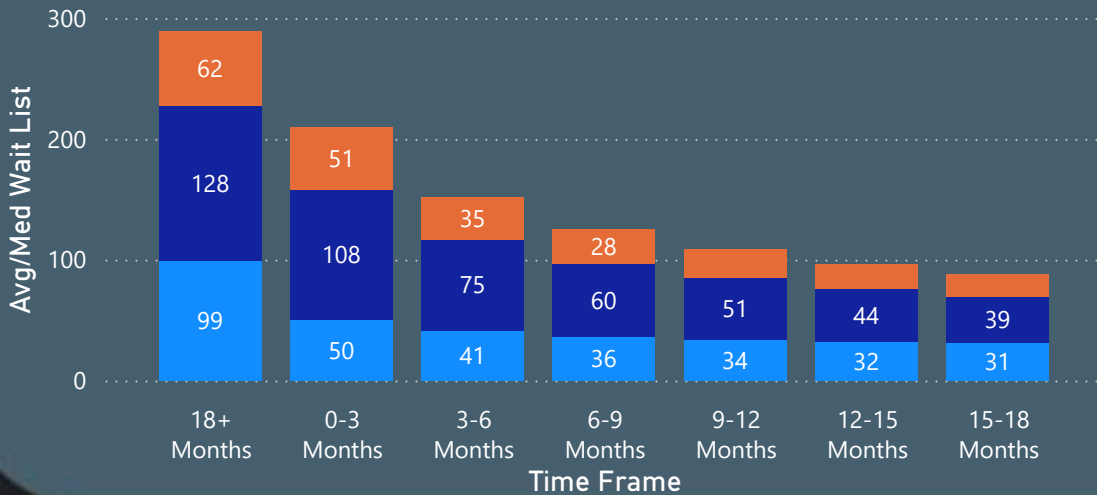
638K

PY Latest Month Wait List



Wait List by Time Frame and Age Profile

Age Profile: 0-15 (Blue), 16-64 (Dark Blue), 65+ (Orange)

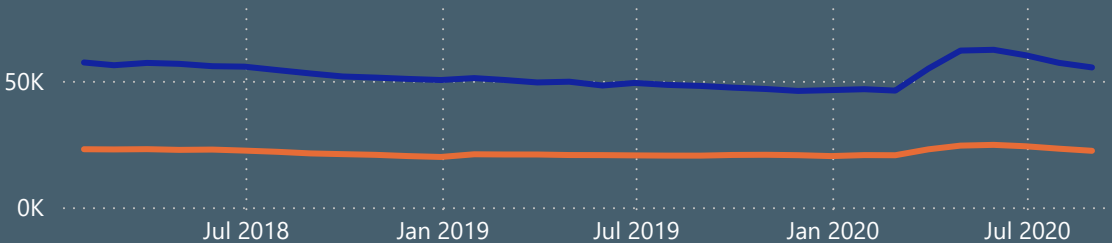


Top 5 Specialty

Paediatric ENT	163
Paediatric Dermatology	155
Paed Orthopaedic	109
Paed Cardiology	107
Dermatology	99

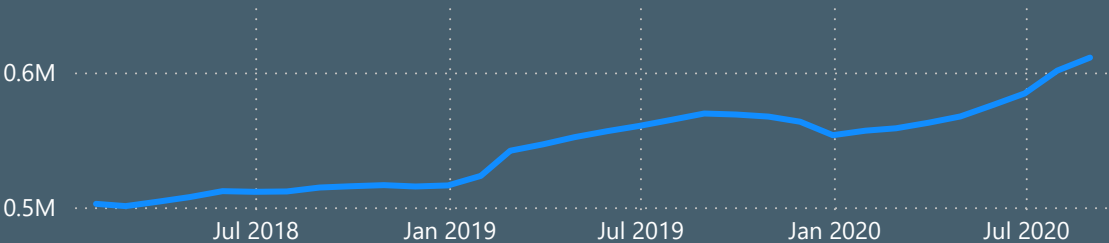
Sum of Total by Archive_Date and Case_Type

Case_Type: Day Case (Blue), Inpatient (Orange)



Sum of Total by Archive_Date and Case_Type

Case_Type: Outpatient (Blue)



Detailed View



Archive Date

1/31/2018



9/16/2020



Case Type

All



Specialty Name

All



Age Profile

All



Time Frame

All



Archive Date



Day Case

Inpatient

Outpatient

Total

+ Monday, August 31, 2020	55305	22315	610996	688616
+ Friday, July 31, 2020	57127	23156	601362	681645
+ Tuesday, June 30, 2020	60120	24103	584399	668622
+ Sunday, May 31, 2020	62283	24663	575863	662809
+ Thursday, April 30, 2020	61974	24369	567329	653672
+ Tuesday, March 31, 2020	54848	22900	562693	640441
+ Saturday, February 29, 2020	46142	20563	558554	625259
+ Friday, January 31, 2020	46687	20616	556770	624073
+ Tuesday, December 31, 2019	46339	20224	553434	619997
+ Saturday, November 30, 2019	46010	20584	563410	630004
+ Thursday, October 31, 2019	46771	20740	567221	634732
+ Monday, September 30, 2019	47314	20671	568747	636732
+ Saturday, August 31, 2019	47984	20406	569477	637867
+ Wednesday, July 31, 2019	48395	20412	564807	633614
+ Sunday, June 30, 2019	49168	20503	560227	629898
+ Friday, May 31, 2019	48156	20609	556383	625148
+ Tuesday, April 30, 2019	49655	20640	551944	622239
+ Sunday, March 31, 2019	49367	20852	546608	616827
+ Thursday, February 28, 2019	50345	20860	541877	613082
+ Thursday, January 31, 2019	51087	20940	523206	595233
+ Monday, December 31, 2018	50324	19880	516142	586346
Total	1675013	691772	17412941	19779726