

Years

2019

2020

Quarter

QTR 1

QTR 3

QTR 2

QTR 4

Rank

Store 1

Store 3

Store 5

Store 2

Store 4

127,41 mln

Total Revenue

3264

Total Transactio

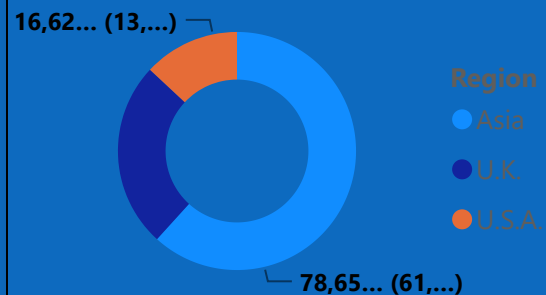
39,04 tys.

Average Revenue

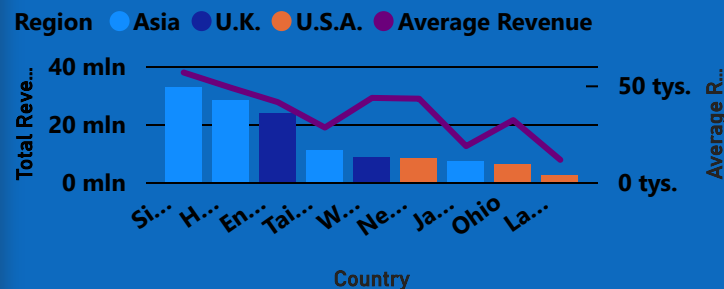
3264

Total Country


Total Revenue wg Region



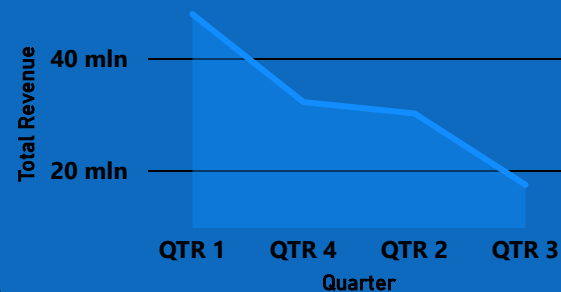
Total Revenue i Average Revenue wg Country i Region



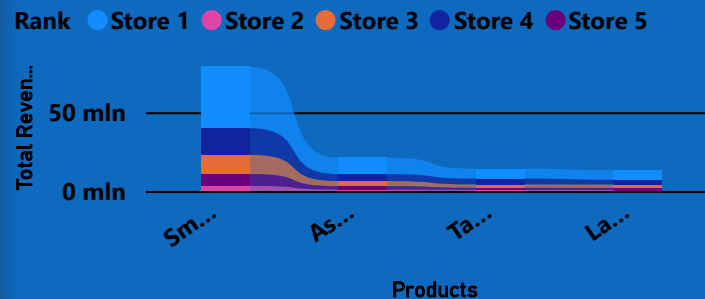
Total Revenue by Store



Total Revenue by Quarter



Total Revenue by Products and Rank



Sales Reps Total Revenue Average Revenue

Sales Reps	Total Revenue	Average Revenue
Yui M.	3 206 644,79	16 70
Winnie C.	5 632 002,98	29 33
Trevor P.	8 352 822,38	43 50
Toshiro T.	3 919 573,19	20 41
Simon W.	3 112 132,04	16 20
Michelle L.	3 384 749,78	17 62
Louis N.	19 008 610,84	99 00
Jason W.	8 313 976,45	43 30
Jansen B.	13 743 773,06	71 58
George C.	6 147 842,04	32 02
Emma J.	2 200 990,77	11 46
Edson L.	3 453 300,71	17 98
Dennis C.	8 649 488,06	45 04
Claire P.	6 930 946,28	36 09
Brvan K.	8 273 187,89	43 08
Suma	127 414 058,93	39 03

Total Revenue and Average Revenue by Month

