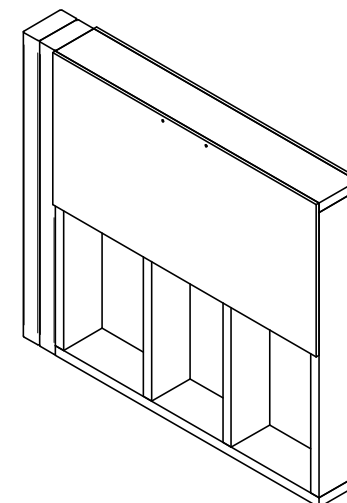


| REVISION HISTORY | | | |
|------------------|-------------|------|----------|
| REV | DESCRIPTION | DATE | APPROVED |
| | | | |

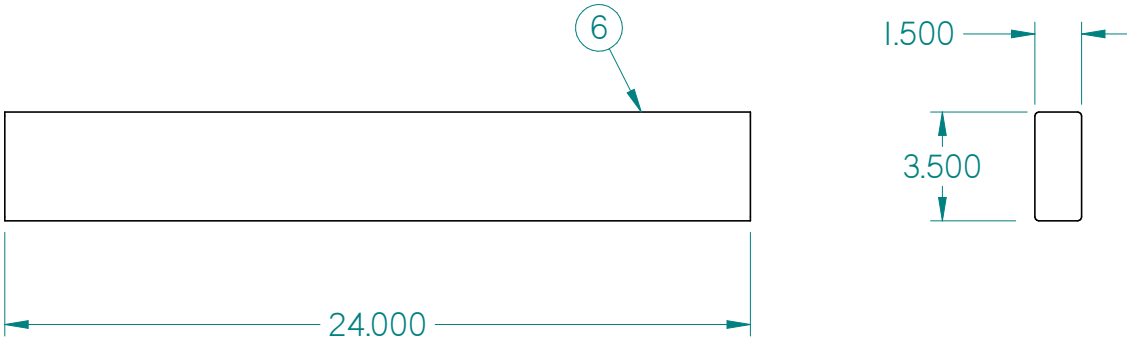
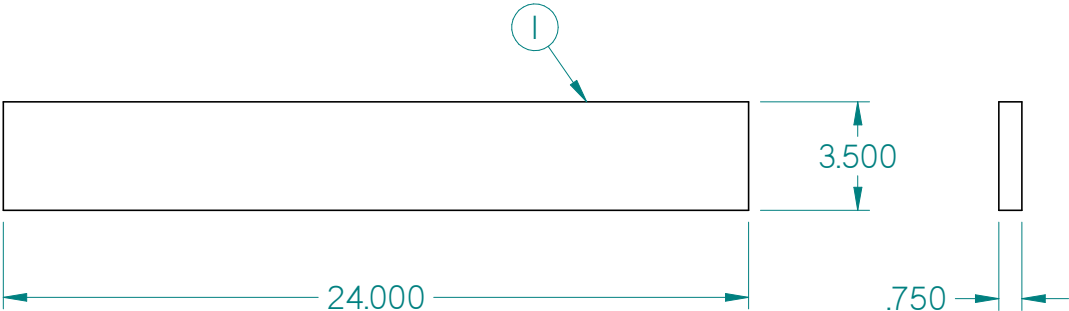


| Item Number | File Name (no extension) | Author | Quantity |
|-------------|--------------------------|--------|----------|
| 1 | 1x4x48 | mqm | 1 |
| 2 | 1x4x46d5 | mqm | 4 |
| 3 | 1x4x48_side Holes | mqm | 1 |
| 4 | osb_for_wall_plain | mqm | 1 |
| 5 | drywall_for_wall_plain | mqm | 1 |
| 6 | blocking | mqm | 2 |

SOLID EDGE ACADEMIC COPY

| NAME | DATE | Solid Edge | |
|--|------|------------|--------|
| DRAWN | mqm | 08/28/18 | |
| CHECKED | | | |
| ENG APPR | | | |
| MGR APPR | | | |
| UNLESS OTHERWISE SPECIFIED DIMENSIONS ARE IN INCHES ANGLES ±0.1° | | SCALE | WEIGHT |
| 2 PL ±XXX 3 PL ±XXXX | | | |

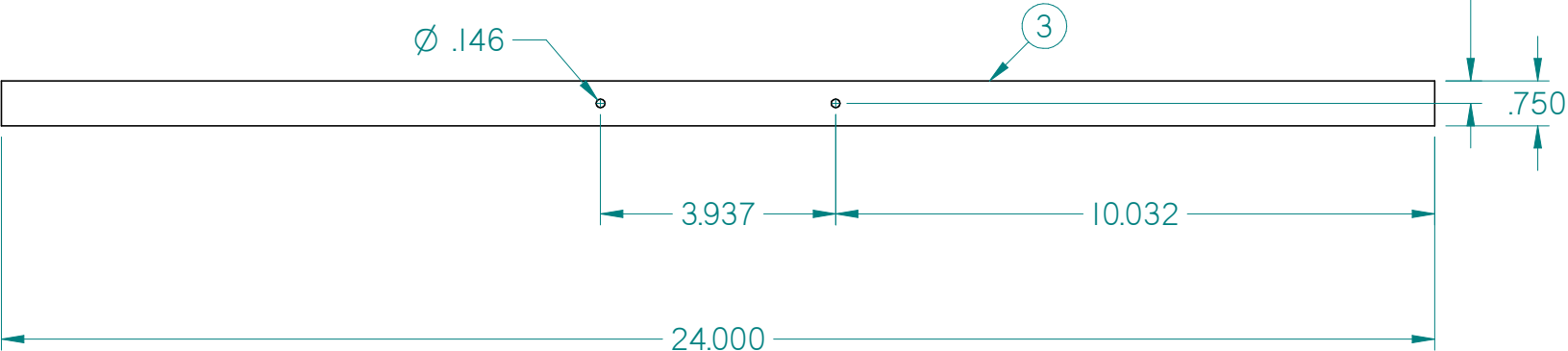

| REVISION HISTORY | | | |
|------------------|-------------|------|----------|
| REV | DESCRIPTION | DATE | APPROVED |
| | | | |



SOLID EDGE ACADEMIC COPY

| | | | | |
|---|-----|------|--|--------|
| | | | Solid Edge | |
| DRAWN | mgm | DATE | TITLE | |
| CHECKED | | | | |
| ENG APPR | | | | |
| MGR APPR | | | | |
| UNLESS OTHERWISE SPECIFIED DIMENSIONS ARE IN INCHES ANGLES ±.0° | | | SIZE | REV |
| | | | D | |
| | | | FILE NAME: wall_plan_with_blocking.dft | |
| | | | SCALE | WEIGHT |
| 2 PL ±.000 3 PL ±.000 | | | SHEET 2 OF 4 | |


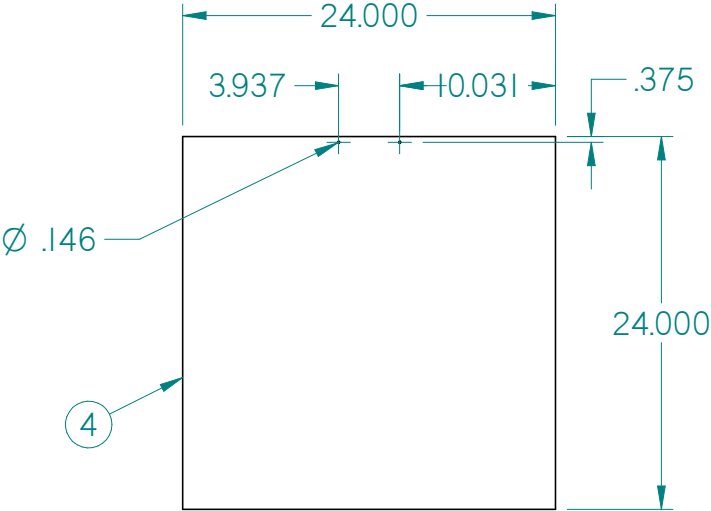
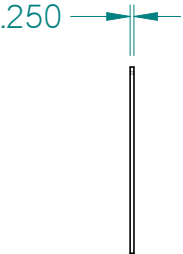
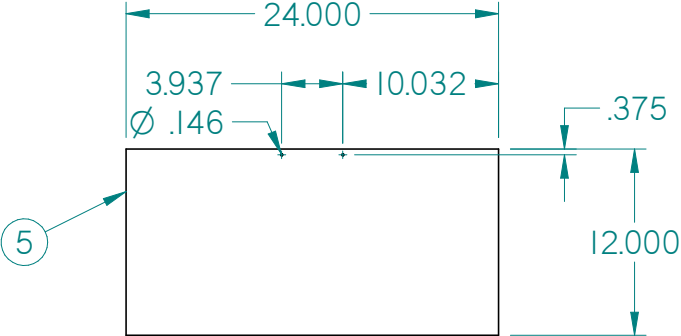
| REVISION HISTORY | | | |
|------------------|-------------|------|----------|
| REV | DESCRIPTION | DATE | APPROVED |
| | | | |



SOLID EDGE ACADEMIC COPY

| | | | | |
|---|-----|------|--|--------|
| | | | Solid Edge | |
| DRAWN | mgm | DATE | TITLE | |
| CHECKED | | | | |
| ENG APPR | | | | |
| MGR APPR | | | | |
| UNLESS OTHERWISE SPECIFIED DIMENSIONS ARE IN INCHES ANGLES ±.0° | | | SIZE | REV |
| | | | D | |
| 2 PL ±.000 3 PL ±.000 | | | FILE NAME: wall_plan_with_blocking.dft | |
| | | | SCALE | WEIGHT |
| | | | SHEET 3 OF 4 | |

| REVISION HISTORY | | | |
|------------------|-------------|------|----------|
| REV | DESCRIPTION | DATE | APPROVED |
| | | | |



SOLID EDGE ACADEMIC COPY

| | | |
|--|--------|--------------|
| Solid Edge | | |
| DRAWN | NAME | DATE |
| CHECKED | mgm | 08/28/18 |
| ENG APPR | | |
| MGR APPR | | |
| UNLESS OTHERWISE SPECIFIED DIMENSIONS ARE IN INCHES ANGLES ±.01° | | |
| 2 PL ±.003 3 PL ±.004 | | |
| SCALE | WEIGHT | SHEET 4 OF 4 |