

Credit Card

Analysis Dashboard



CC Transaction

This page contains information and possible insights on transaction history

CC Transaction

This page contains information and possible insights on customer details

Credit Card Transaction Report

Home

CC transaction

CC customer

Q1

Q2

Q3

Q4

F

M

Week Start Date

All

10K

Total Client

57M

Total Revenue

46M

Trans amount

8.0M

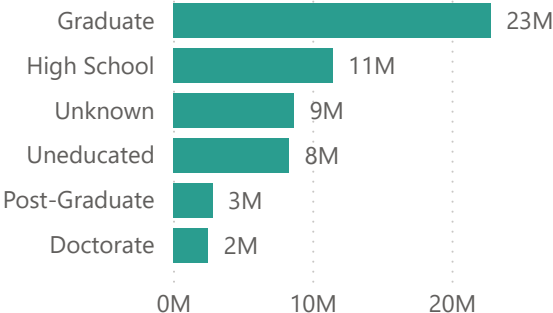
Interest

667K

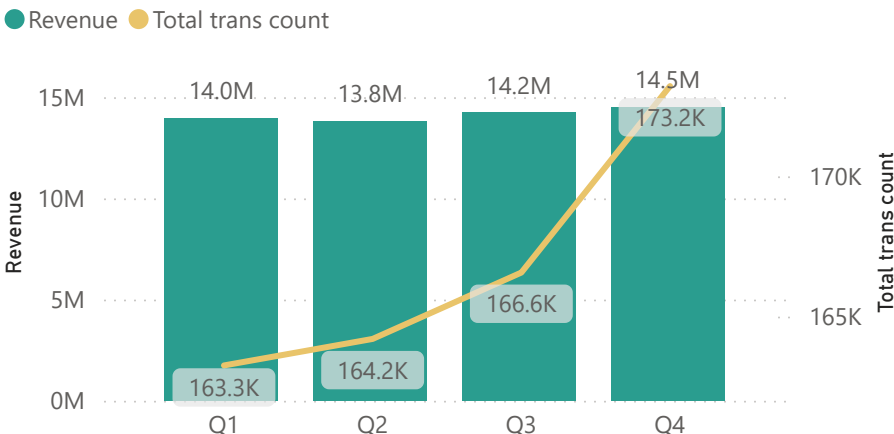
Trans count

Card Cat	Revenue	Total trans amount	Interest earned
Blue	47188612	37840749	6614172.6
Silver	5659109	4647596	821923.0
Gold	2533682	2091362	384755.2
Platinum	1135608	953314	161629.1
Total	56517011	45533021	7982479.8

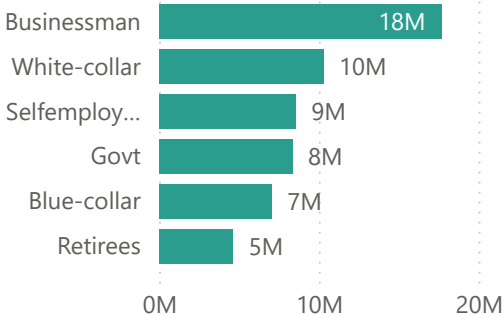
Revenue by Education lvl



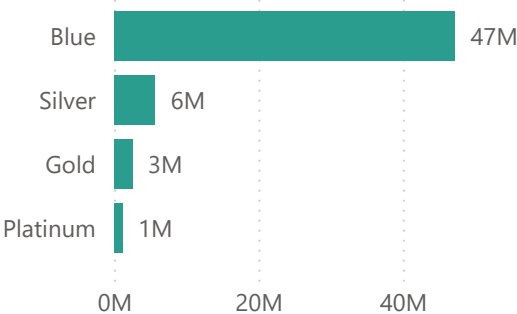
QTR Revenue and Total trans count



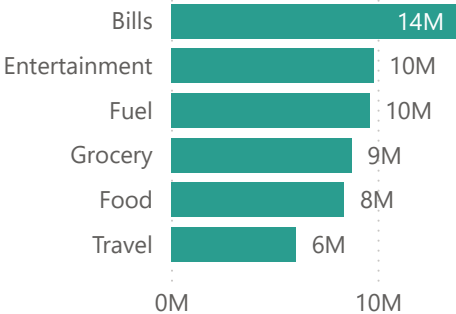
Revenue by Job cat



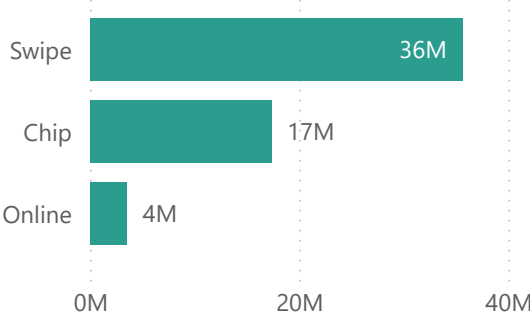
Revenue by Card type



Revenue by Expenditure type



Revenue by Use Chip



Credit Card Customer Report

Home

CC transaction

CC customer

Q1

Q2

Q3

Q4

10K

Total Client

57M

Total Revenue

8.0M

Total Interest

588M

Income

3.19

CSS

M

31M

F

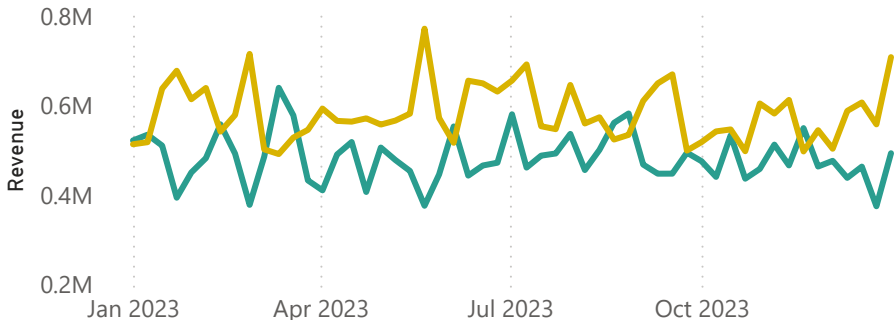
26M

Week Start Date

All

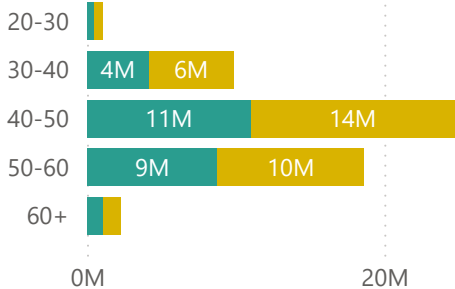
Revenue by Week

Gender ● F ● M



Revenue by Age group

gender ● F ● M

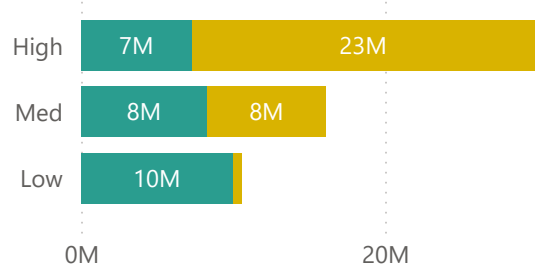


customer_job Revenue Trans amount Interest earned

Businessman	17697472	14538883	2584604.0
White-collar	10283124	8359688	1464690.9
Selfemployeed	8542826	6640301	1141510.4
Govt	8335534	6701573	1182230.8
Blue-collar	7040606	5602930	967751.4
Retirees	4617448	3689646	641692.2
Total	56517011	45533021	7982479.8

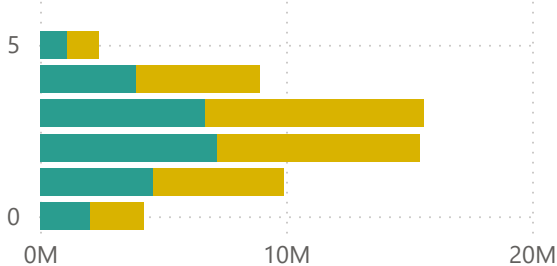
Revenue by Income group

gender ● F ● M



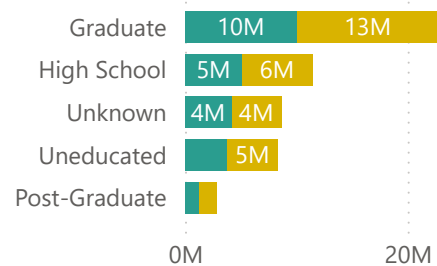
Revenue by Dependency

gender ● F ● M



Revenue by Edu level

gender ● F ● M



Revenue by State code

gender ● F ● M

