

Hospital

Analysis Dashboard



Overview

This page shows overview of information and insights on all pages



Patient

The page is show the information about patients and their insights



Doctor

The page shows the information about doctor and their insights



Hospital

The page shows the information about hospital and their possible insights



Finance

The page shows the finance insights about hospital, doctors and patients

Hospital Overview Dashboard



Medicine

Tracking by Day and Year

Month	Fri	Mon	Sat	Sun	Thu	Tue	Wed
May		232					150
Jun					204	118	517
Jul	117	345	4		163		107
Aug		195	216	133	149		75
Sep				293	354		
Oct	95		56	150	138	117	
Total	212	772	276	576	1008	235	849

Details

Home

Overview

Patient

Doctor

Hospital

Finance



Stock Status

● Stock
● Sales



Bed status

● Available
● Occupied

30

Patient Count

15

Doctor Count

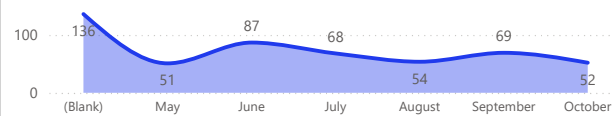
20

Staff Count

30

Bills Count

Patient Discharge by Month



Ratings

★★★★★

Patients

Total 8 patients admitted



73%

Discharge%

22

Appointments



01:00 PM • 04-Aug
Ajay Nair

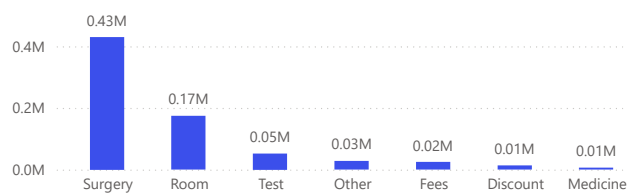


01:00 PM • 04-Jul
Ajay Nair



01:00 PM • 04-Jun
Ajay Nair

Patient Charges type



Hospital

Patient Dashboard



Medicine

Tracking by Day and Year

Month	Mon	Sun	Thu	Tue	Wed	Total
Jun					10	10
Jul	21				3	24
Aug		3	11			18
Sep		11	20		4	31
Oct		5	8	6		19
Total	21	19	39	6	17	102

[Home](#)[Overview](#)[Patient](#)[Doctor](#)[Hospital](#)[Finance](#)

Amit Kumar

Discharged

* Doctor Dr. Suresh Nair
* Age 58
* Diagnosis Acid reflux
* Ratings ★★★★★

Treatment was good but had to wait too long.

Personal

Address Hill View
Weight 82
Blood Group AB+
Gender Male

Patient

Department
Bed ID
Email amit.kumar@email.com

20-May-23

Admission Date

30-May-23

Discharge Date

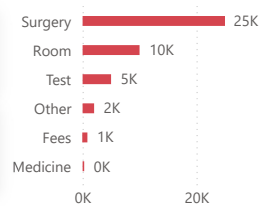
43K

Total Bill Amt

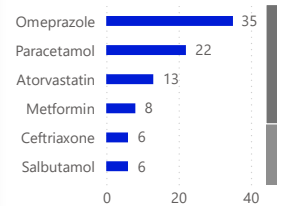
102

Medicine QTY

Patient Charges type



Medicine Sale (QTY)



Hospital

Doctor's Dashboard

Home

Overview

Patient

Doctor

Hospital

Finance



Dr. Aditya Gupta

Available

* Department
* Specialization
* Salary

Cardiology
Cardiologist
300K

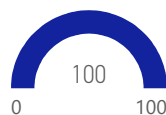
Ratings

★★★★★
Jan

100.00K
Estimated

84K
Patient Spend

10%
Commission Rate



Commission Calculator

Commission rate



Patient Spend



Appointments



02:00 PM • 19-Jul
Rahul Sharma



02:00 PM • 25-Oct
Rahul Sharma



10:00 AM • 14-May
Rahul Sharma

8.40K

Commission Earned

10%

Commission Rate

84K

Patient Spend

1650

Patient Fees

patient_img	patient_name	patient_status	total_Bill_Amt	Fees
	Rahul Sharma	Discharged	10010	800
	Ravi Khanna	Discharged	74010	850
Total			84020	1650

Hospital

Hospital Dashboard



Surgery

	01:00 PM • 04-Aug Ajay Nair
	01:00 PM • 04-Jul Deepak Menon
	01:00 PM • 04-Jun Vikram Malhotra

Home

Overview

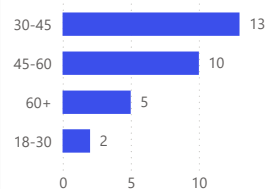
Patient

Doctor

Hospital

Finance

Patient by Age Category



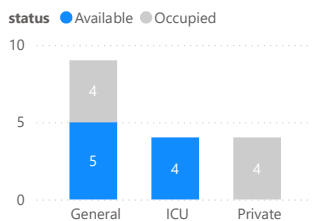
Patient Test

patient_name	status	result	notes	Status
Suresh Reddy	Completed	Normal	All parameters within range	
Dinesh Agarwal	Completed	Normal	Blood counts normal	
Suresh Reddy	Completed	Abnormal	Brain lesion detected	
Dinesh Agarwal	Completed	Abnormal	Cardiac irregularities noted	

Staffs



Room Status



Doctor Appointments

doctor_name	patient_name	reason	Status
Dr. Sonali Bhatia	Ajay Nair	Breathing Difficulty	
Dr. Suresh Nair	Amit Kumar	Stomach Pain	
Dr. Anita Patel	Anita Saxena	Acne Treatment	
Dr. Rajesh Kumar	Anjali Mathur	Joint Pain	
Dr. Rajesh Kumar	Anjali Mathur	Joint Pain Followup	
Dr. Amit Khanna	Deepak Menon	Kidney Pain	
Dr. Moha Verman	Dinesh Agarwal	Stroke Symptoms	

Hospital

Finance Dashboard

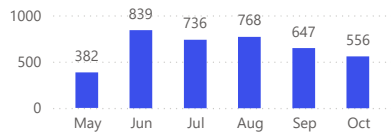


Select all

Jan

Feb

Monthly Med Sales



Home

Overview

Patient

Doctor

Hospital

Finance

30

Patient Count

15

Doctor Count

20

Staff Count

30

Bills Count

714K

Total Bill Amount

4K

Med Sale QTY

4M

Doctors Salary

794K

Staffs Salary

24

Room Capacity

30

Bills Count

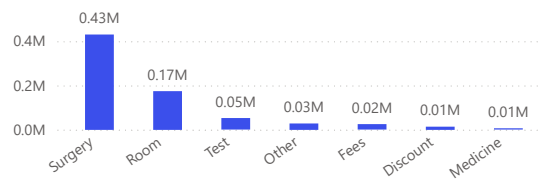
714K

Total Bill...

4K

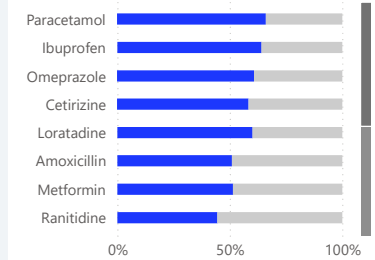
Med Sale QTY

Patient Charges type



Medicines Stock Status

● Stock ● Sales



Medicines Stock Status

● Stock ● Sales

