

Cucumber Report

Nov 27, 2022, 8:46:00 AM

Start : Nov 27, 8:45:58.183 AM

End : Nov 27, 8:45:59.171 AM

Duration : 0.988 s

Features

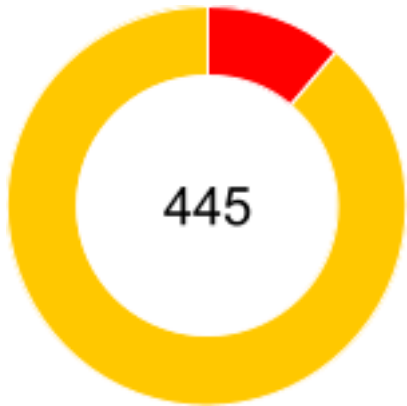
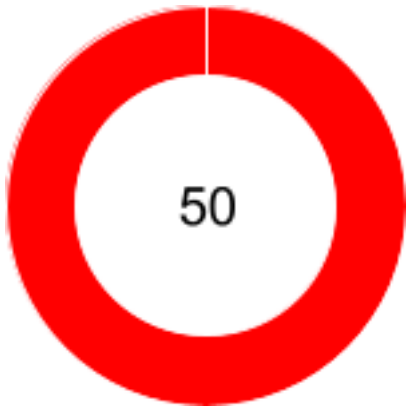
Scenarios

Steps

PASSED - 0
FAILED - 2
SKIPPED - 0

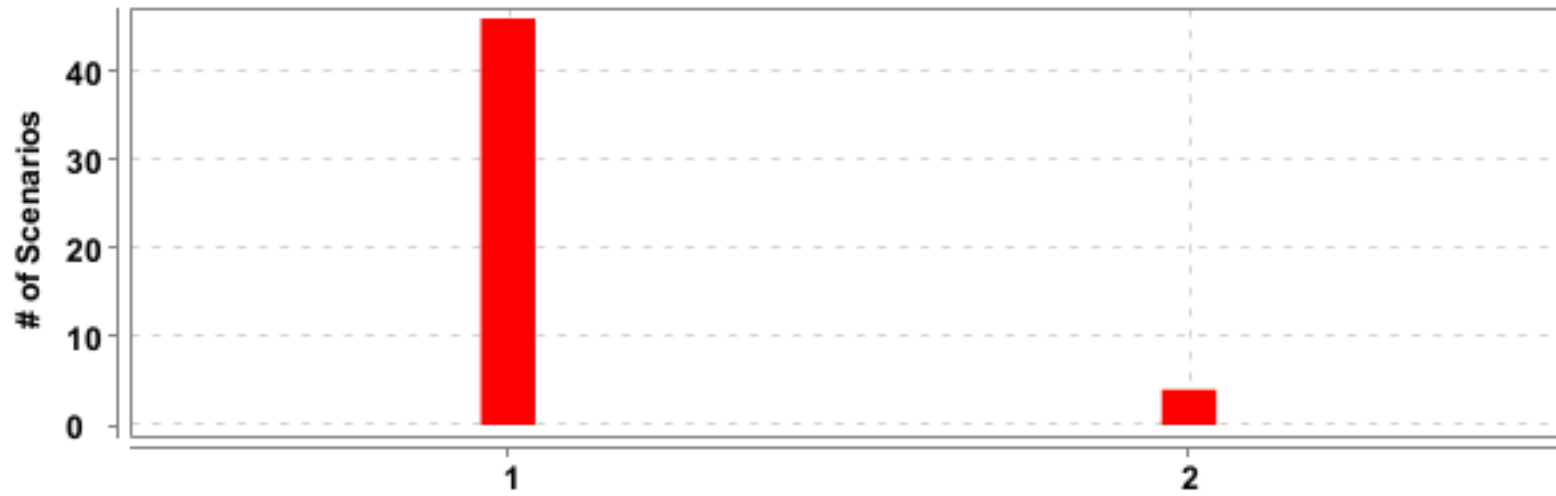
PASSED - 0
FAILED - 50
SKIPPED - 0

PASSED - 0
FAILED - 50
SKIPPED - 395

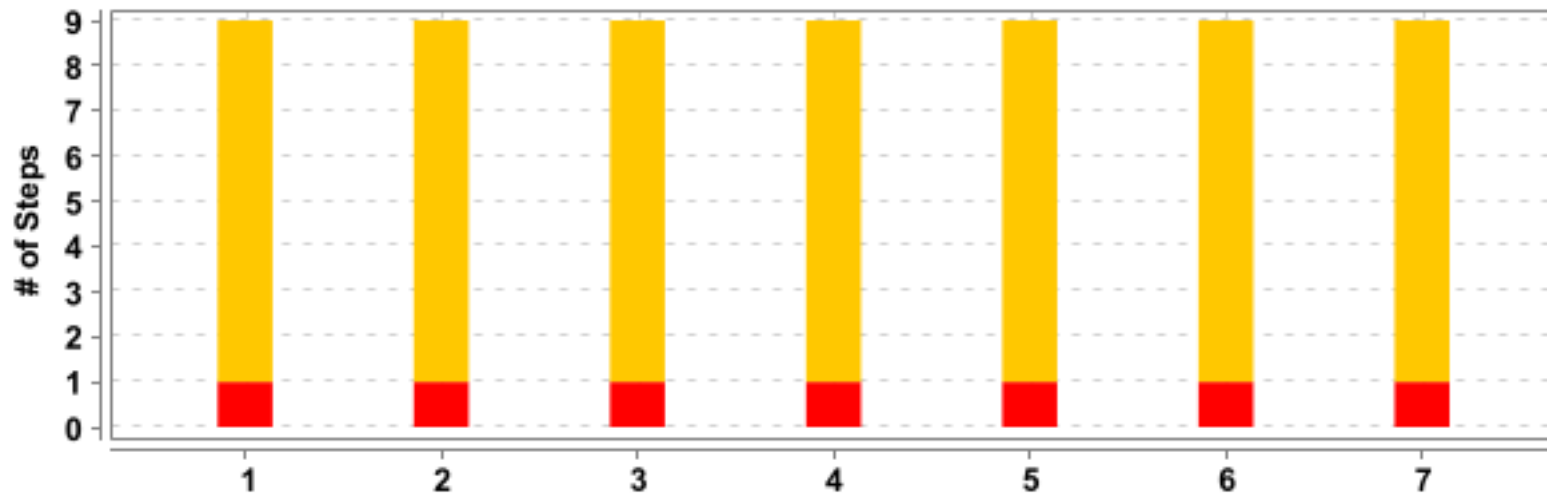


Feature		Scenario				Step			
Name	Duration	T	P	F	S	T	P	F	S
<u>Verify that the title of the Home page is LMS</u>	0.933 s	46	0	46	0	421	0	46	375
<u>LMS loginpage</u>	0.039 s	4	0	4	0	24	0	4	20

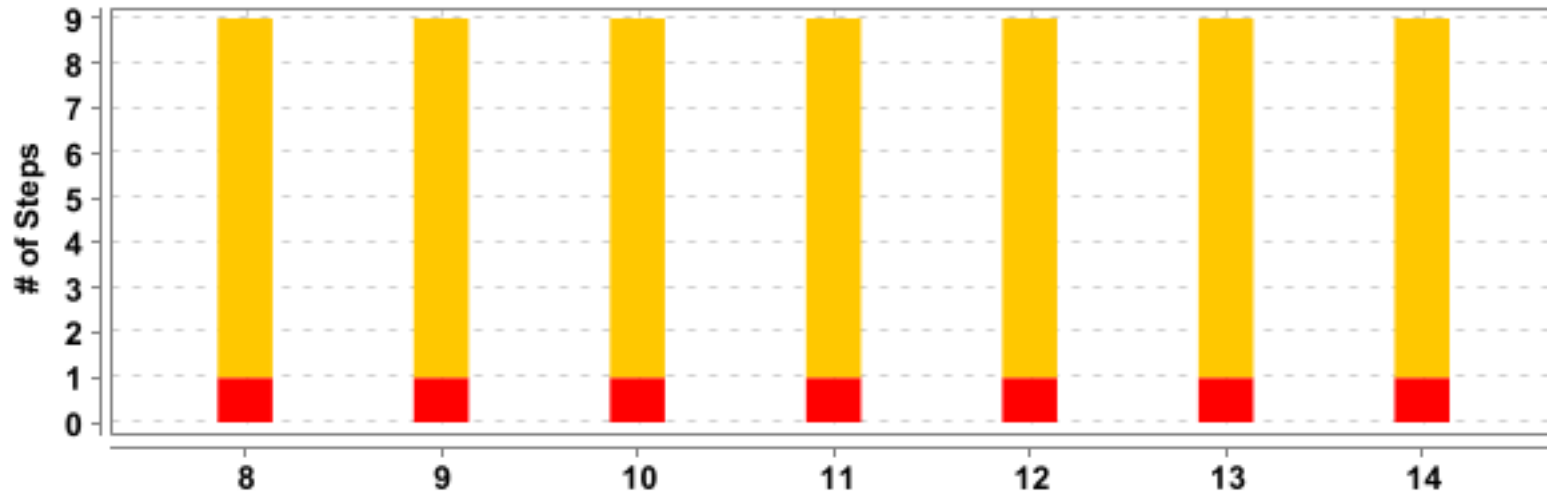
Tag	Scenario				Feature			
Name	<i>T</i>	<i>P</i>	<i>F</i>	<i>S</i>	<i>T</i>	<i>P</i>	<i>F</i>	<i>S</i>
@TC003	46	0	46	0	1	0	1	0
@TC002	1	0	1	0	1	0	1	0
@TC001	4	0	4	0	1	0	1	0



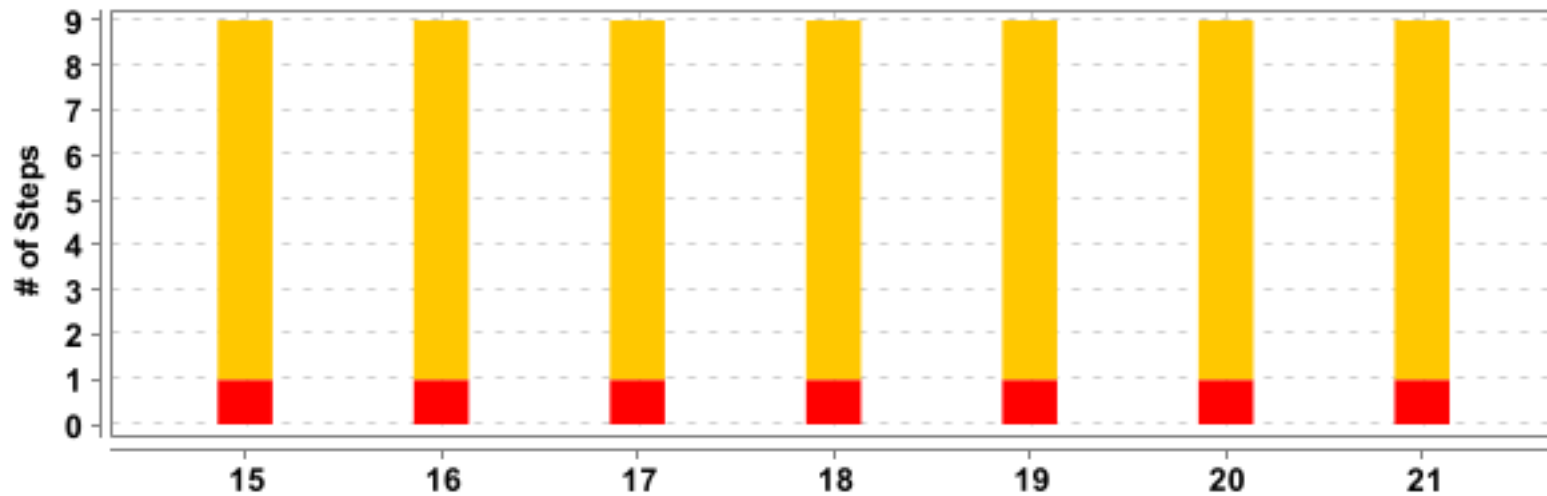
#	Feature Name	T	P	F	S	Duration
1	<u>Verify that the title of the Home page is LMS</u>	46	0	46	0	0.933 s
2	<u>LMS loginpage</u>	4	0	4	0	0.039 s



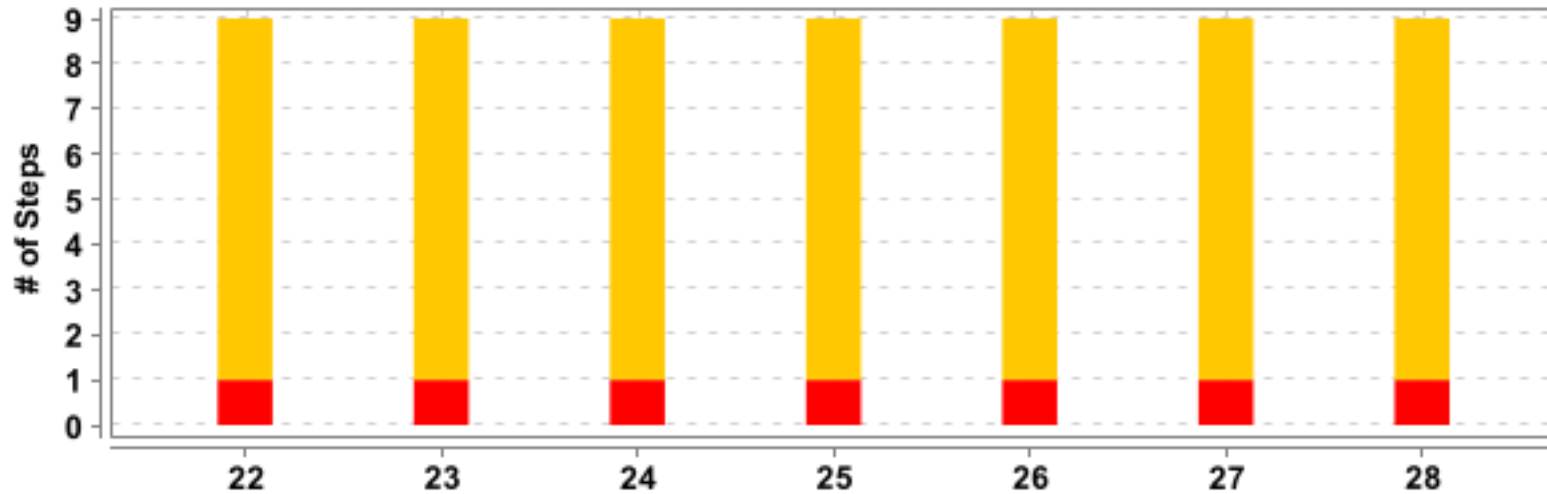
#	Feature Name	Scenario Name	T	P	F	S	Duration
1	<u>Verify that the title of the Home page is LMS</u>	<u>Validate the heading</u>	9	0	1	8	0.058 s
2	<u>Verify that the title of the Home page is LMS</u>	<u>Validating the default state of Delete button</u>	9	0	1	8	0.013 s
3	<u>Verify that the title of the Home page is LMS</u>	<u>Validate that number of records (rows of data in the table) displayed</u>	9	0	1	8	0.013 s
4	<u>Verify that the title of the Home page is LMS</u>	<u>Search by Batch Name</u>	9	0	1	8	0.010 s
5	<u>Verify that the title of the Home page is LMS</u>	<u>Edit Feature</u>	9	0	1	8	0.009 s
6	<u>Verify that the title of the Home page is LMS</u>	<u>Edit Batch Name</u>	9	0	1	8	0.009 s
7	<u>Verify that the title of the Home page is LMS</u>	<u>Edit Batch Description</u>	9	0	1	8	0.008 s



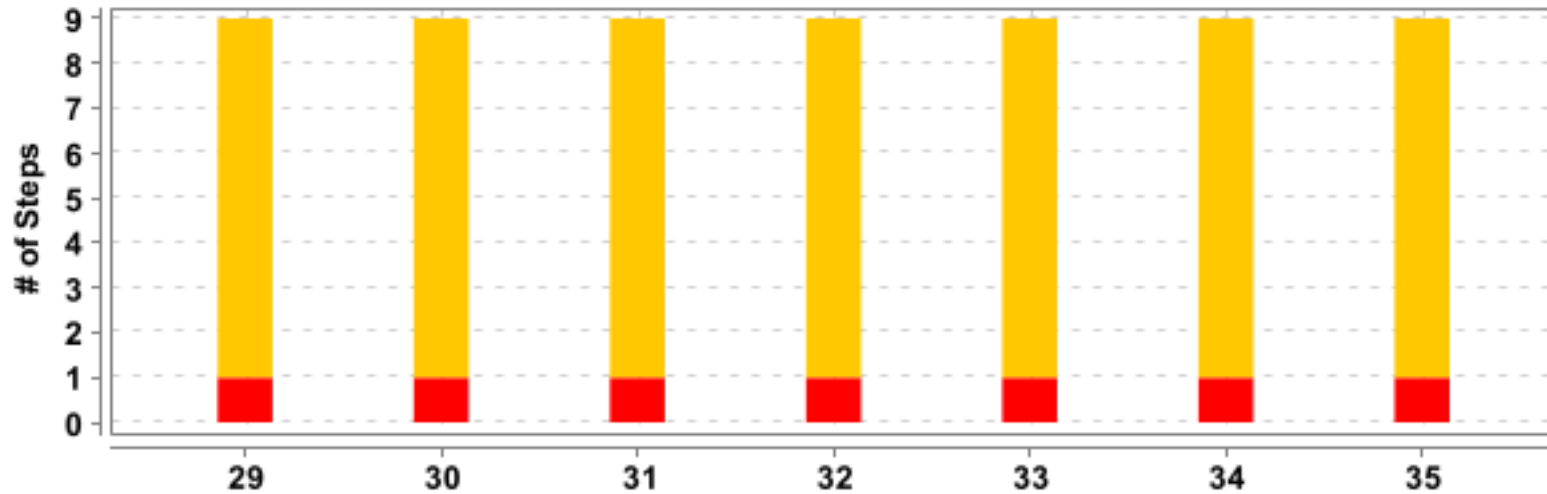
#	Feature Name	Scenario Name	T	P	F	S	Duration
8	<u>Verify that the title of the Home page is LMS</u>	<u>Edit program name</u>	9	0	1	8	0.010 s
9	<u>Verify that the title of the Home page is LMS</u>	<u>change status</u>	9	0	1	8	0.010 s
10	<u>Verify that the title of the Home page is LMS</u>	<u>Edit No of classes</u>	9	0	1	8	0.007 s
11	<u>Verify that the title of the Home page is LMS</u>	<u>Click Cancel1</u>	9	0	1	8	0.008 s
12	<u>Verify that the title of the Home page is LMS</u>	<u>click save</u>	9	0	1	8	0.009 s
13	<u>Verify that the title of the Home page is LMS</u>	<u>Verify Edited Batch details</u>	9	0	1	8	0.009 s
14	<u>Verify that the title of the Home page is LMS</u>	<u>Select Batch</u>	9	0	1	8	0.006 s



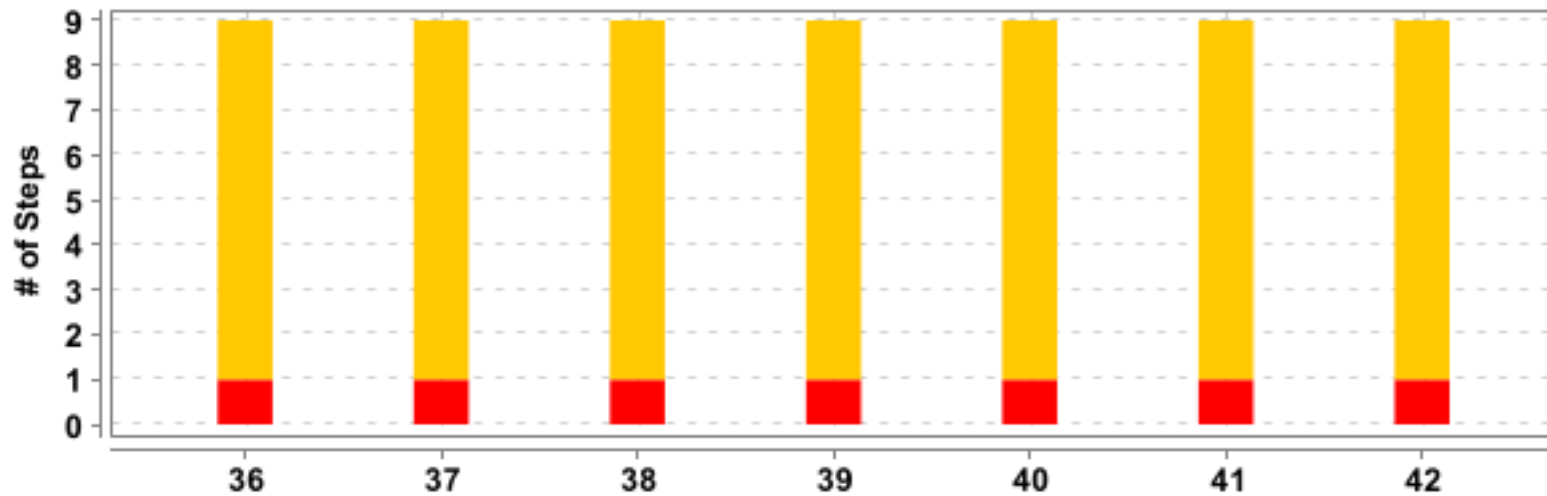
#	Feature Name	Scenario Name	T	P	F	S	Duration
15	<u>Verify that the title of the Home page is LMS</u>	<u>Delete multiple batches</u>	9	0	1	8	0.005 s
16	<u>Verify that the title of the Home page is LMS</u>	<u>Click Yes</u>	9	0	1	8	0.006 s
17	<u>Verify that the title of the Home page is LMS</u>	<u>Verify deleted batches</u>	9	0	1	8	0.006 s
18	<u>Verify that the title of the Home page is LMS</u>	<u>click no</u>	9	0	1	8	0.005 s
19	<u>Verify that the title of the Home page is LMS</u>	<u>delete feature</u>	9	0	1	8	0.004 s
20	<u>Verify that the title of the Home page is LMS</u>	<u>Click Yes</u>	9	0	1	8	0.004 s
21	<u>Verify that the title of the Home page is LMS</u>	<u>Verify deleted batch</u>	9	0	1	8	0.005 s



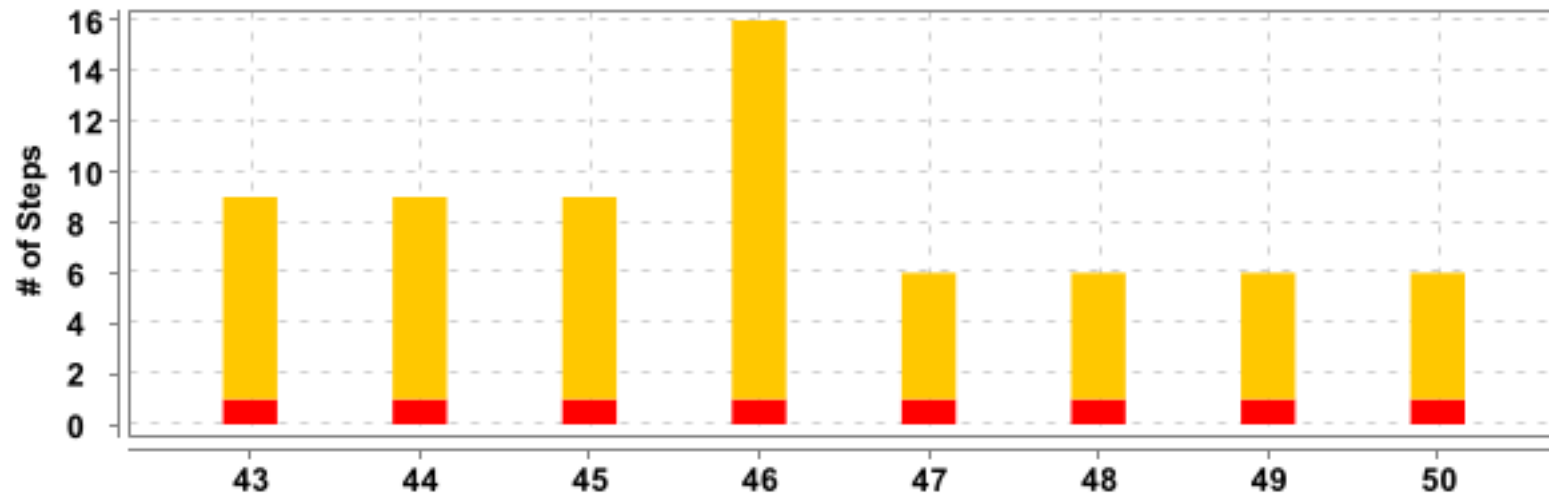
#	Feature Name	Scenario Name	T	P	F	S	Duration
22	<u>Verify that the title of the Home page is LMS</u>	<u>click no</u>	9	0	1	8	0.006 s
23	<u>Verify that the title of the Home page is LMS</u>	<u>Add Batch</u>	9	0	1	8	0.006 s
24	<u>Verify that the title of the Home page is LMS</u>	<u>Empty form submission</u>	9	0	1	8	0.007 s
25	<u>Verify that the title of the Home page is LMS</u>	<u>Click Cancel</u>	9	0	1	8	0.006 s
26	<u>Verify that the title of the Home page is LMS</u>	<u>Enter Batch Name</u>	9	0	1	8	0.006 s
27	<u>Verify that the title of the Home page is LMS</u>	<u>Enter Program name</u>	9	0	1	8	0.005 s
28	<u>Verify that the title of the Home page is LMS</u>	<u>Select Status</u>	9	0	1	8	0.005 s



#	Feature Name	Scenario Name	T	P	F	S	Duration
29	<u>Verify that the title of the Home page is LMS</u>	<u>Enter No of classes</u>	9	0	1	8	0.006 s
30	<u>Verify that the title of the Home page is LMS</u>	<u>Click Save</u>	9	0	1	8	0.005 s
31	<u>Verify that the title of the Home page is LMS</u>	<u>Verify Added Batch is created</u>	9	0	1	8	0.004 s
32	<u>Verify that the title of the Home page is LMS</u>	<u>Verify previous link on the first page</u>	9	0	1	8	0.005 s
33	<u>Verify that the title of the Home page is LMS</u>	<u>Verify next link</u>	9	0	1	8	0.003 s
34	<u>Verify that the title of the Home page is LMS</u>	<u>Verify previous link</u>	9	0	1	8	0.003 s
35	<u>Verify that the title of the Home page is LMS</u>	<u>Verify next link on the last page</u>	9	0	1	8	0.004 s


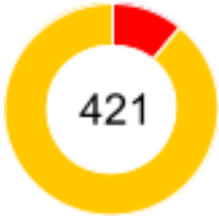


#	Feature Name	Scenario Name	T	P	F	S	Duration
36	<u>Verify that the title of the Home page is LMS</u>	<u>Verify that the results are displayed in Ascending order of Batch name</u>	9	0	1	8	0.003 s
37	<u>Verify that the title of the Home page is LMS</u>	<u>Verify that the results are displayed in Ascending order of batch Description</u>	9	0	1	8	0.003 s
38	<u>Verify that the title of the Home page is LMS</u>	<u>Verify that the results are displayed in Ascending order of Batch Status</u>	9	0	1	8	0.003 s
39	<u>Verify that the title of the Home page is LMS</u>	<u>Verify that the results are displayed in Ascending order No of Classes</u>	9	0	1	8	0.006 s
40	<u>Verify that the title of the Home page is LMS</u>	<u>Verify that the results are displayed in Ascending order of Program Name</u>	9	0	1	8	0.005 s
41	<u>Verify that the title of the Home page is LMS</u>	<u>Verify that the results are displayed in Descending order of Batch name</u>	9	0	1	8	0.004 s
42	<u>Verify that the title of the Home page is LMS</u>	<u>Verify that the results are displayed in Descending order of Batch Description</u>	9	0	1	8	0.003 s

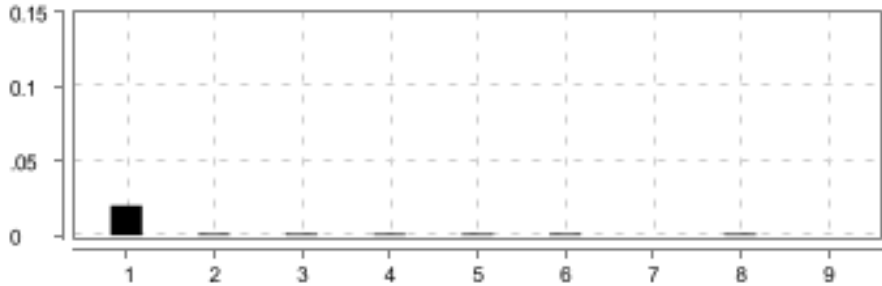
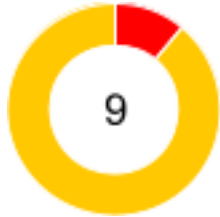


#	Feature Name	Scenario Name	T	P	F	S	Duration
43	<u>Verify that the title of the Home page is LMS</u>	<u>Verify that the results are displayed in Descending order of Batch Status</u>	9	0	1	8	0.004 s
44	<u>Verify that the title of the Home page is LMS</u>	<u>Verify that the results are displayed in Descending order No of Classes</u>	9	0	1	8	0.003 s
45	<u>Verify that the title of the Home page is LMS</u>	<u>Verify that the results are displayed in Descending order of Program Name</u>	9	0	1	8	0.008 s
46	<u>Verify that the title of the Home page is LMS</u>	<u>Verify that the title of the Home page is "LMS"</u>	16	0	1	15	0.007 s
47	<u>LMS loginpage</u>	<u>user opens login page</u>	6	0	1	5	0.003 s
48	<u>LMS loginpage</u>	<u>user opens login page</u>	6	0	1	5	0.003 s
49	<u>LMS loginpage</u>	<u>user opens login page</u>	6	0	1	5	0.002 s
50	<u>LMS loginpage</u>	<u>user opens login page</u>	6	0	1	5	0.003 s

Verify that the title of the Home page is LMS

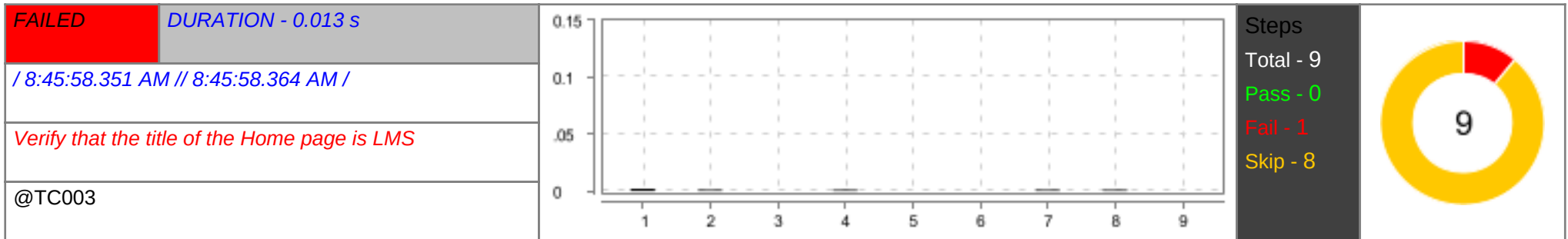
FAILED	DURATION - 0.933 s	Scenarios Total - 46 Pass - 0 Fail - 46 Skip - 0		Steps Total - 421 Pass - 0 Fail - 46 Skip - 375	
/ 8:45:58.183 AM // 8:45:59.116 AM /					

Validate the heading

FAILED	DURATION - 0.058 s		Steps Total - 9 Pass - 0 Fail - 1 Skip - 8	
/ 8:45:58.189 AM // 8:45:58.247 AM /				
Verify that the title of the Home page is LMS				
@TC003				

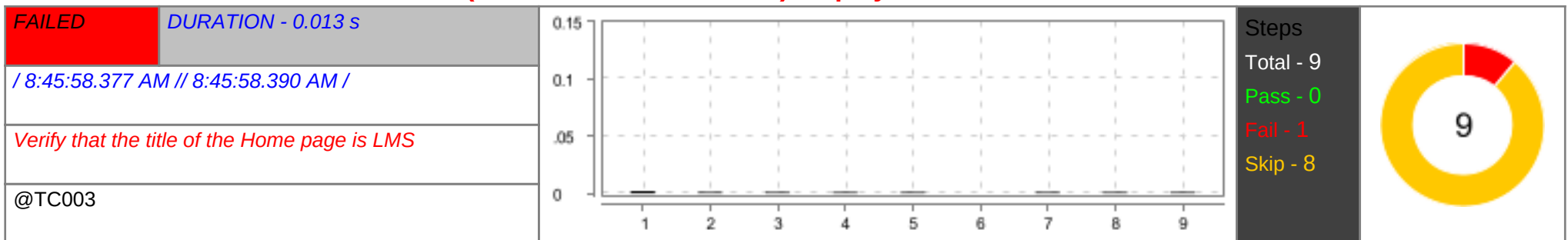
#	Step / Hook Details	Status	Duration
1	Given User is on the browser	FAILED	0.020 s
	Step undefined		
2	When User opens the LMS Website URL "https://lms-frontend-phase2.herokuapp.com/login"	SKIPPED	0.001 s
3	Then User should see the Login page.	SKIPPED	0.001 s
4	When User clicks the Login button after entering valid username as "LMS" and password as "LMS"	SKIPPED	0.001 s
5	Then user clicks the login button	SKIPPED	0.001 s
6	Then User should see the LMS Home page	SKIPPED	0.001 s
7	Given User is on the LMS Home program page	SKIPPED	0.000 s
8	When User clicks Batch button on top	SKIPPED	0.001 s
9	Then User should see a heading with text Manage Batch on the page	SKIPPED	0.000 s

Validating the default state of Delete button



#	Step / Hook Details	Status	Duration
1	Given User is on the browser	FAILED	0.002 s
	Step undefined		
2	When User opens the LMS Website URL "https://lms-frontend-phase2.herokuapp.com/login"	SKIPPED	0.001 s
3	Then User should see the Login page.	SKIPPED	0.000 s
4	When User clicks the Login button after entering valid username as "LMS" and password as "LMS"	SKIPPED	0.001 s
5	Then user clicks the login button	SKIPPED	0.000 s
6	Then User should see the LMS Home page	SKIPPED	0.000 s
7	Given User is on the LMS Home Program pages	SKIPPED	0.001 s
8	When User is on Batch page1	SKIPPED	0.001 s
9	Then Verify that the Delete button next to the search box is Disabled	SKIPPED	0.000 s

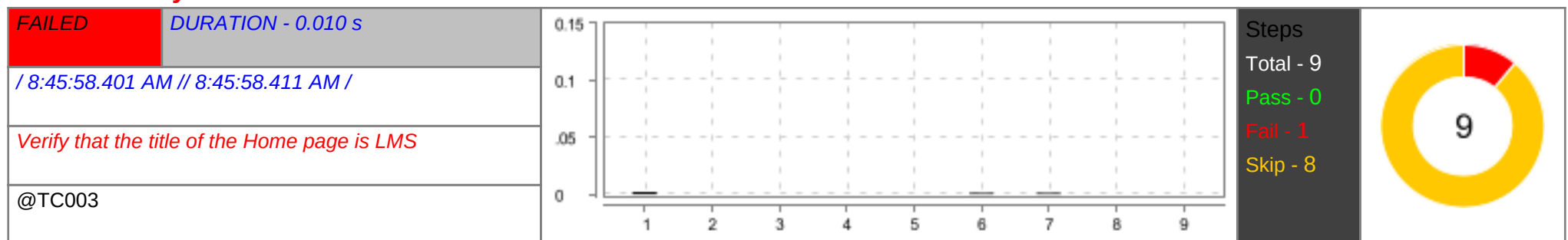
Validate that number of records (rows of data in the table) displayed



#	Step / Hook Details	Status	Duration
1	Given User is on the browser	FAILED	0.002 s
	Step undefined		
2	When User opens the LMS Website URL "https://lms-frontend-phase2.herokuapp.com/login"	SKIPPED	0.001 s

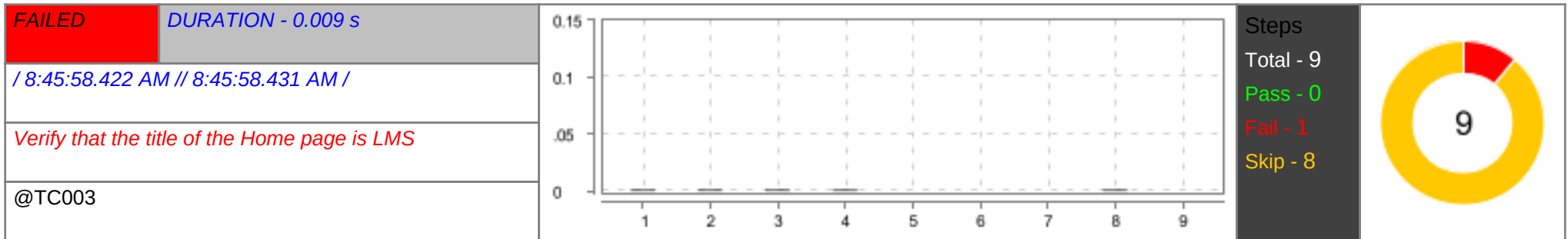
#	Step / Hook Details	Status	Duration
3	Then User should see the Login page.	SKIPPED	0.001 s
4	When User clicks the Login button after entering valid username as "LMS" and password as "LMS"	SKIPPED	0.001 s
5	Then user clicks the login button	SKIPPED	0.001 s
6	Then User should see the LMS Home page	SKIPPED	0.000 s
7	Given User is on the LMS Homes page	SKIPPED	0.001 s
8	When User is on Batch pages	SKIPPED	0.001 s
9	Then Verify that "number of records" rows of data in the table displayed on the page are five	SKIPPED	0.001 s

Search by Batch Name



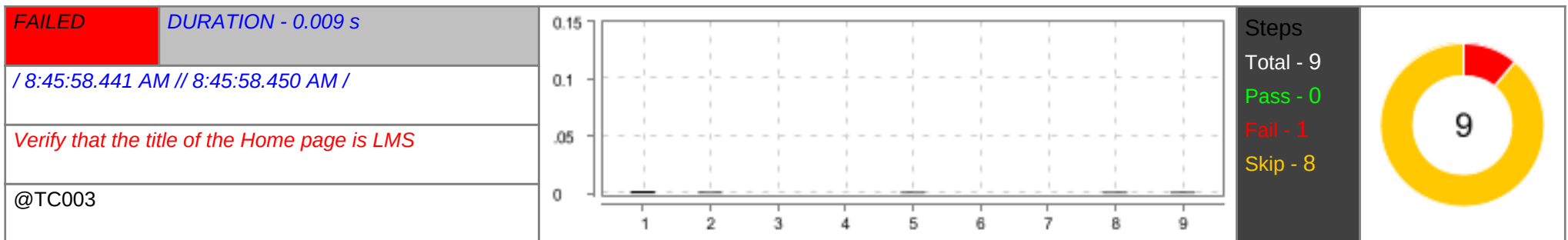
#	Step / Hook Details	Status	Duration
1	Given User is on the browser	FAILED	0.002 s
	Step undefined		
2	When User opens the LMS Website URL "https://lms-frontend-phase2.herokuapp.com/login"	SKIPPED	0.000 s
3	Then User should see the Login page.	SKIPPED	0.000 s
4	When User clicks the Login button after entering valid username as "LMS" and password as "LMS"	SKIPPED	0.000 s
5	Then user clicks the login button	SKIPPED	0.000 s
6	Then User should see the LMS Home page	SKIPPED	0.001 s
7	Given User is on Batch pagess	SKIPPED	0.001 s
8	When user clicks on search box with "Batch Name" entered in it	SKIPPED	0.000 s
9	Then records of that "Batch Name" are displayed	SKIPPED	0.000 s

Edit Feature



#	Step / Hook Details	Status	Duration
1	Given User is on the browser	FAILED	0.001 s
	Step undefined		
2	When User opens the LMS Website URL "https://lms-frontend-phase2.herokuapp.com/login"	SKIPPED	0.001 s
3	Then User should see the Login page.	SKIPPED	0.001 s
4	When User clicks the Login button after entering valid username as "LMS" and password as "LMS"	SKIPPED	0.001 s
5	Then user clicks the login button	SKIPPED	0.000 s
6	Then User should see the LMS Home page	SKIPPED	0.000 s
7	Given User is on Batch page	SKIPPED	0.000 s
8	When User clicks on Edit button	SKIPPED	0.001 s
9	Then User lands on Batch Details form.	SKIPPED	0.000 s

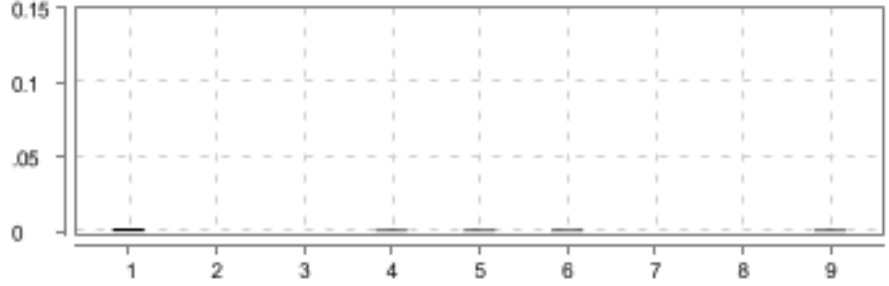
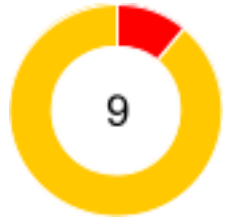
Edit Batch Name



#	Step / Hook Details	Status	Duration
1	Given User is on the browser	FAILED	0.002 s
	Step undefined		
2	When User opens the LMS Website URL "https://lms-frontend-phase2.herokuapp.com/login"	SKIPPED	0.001 s

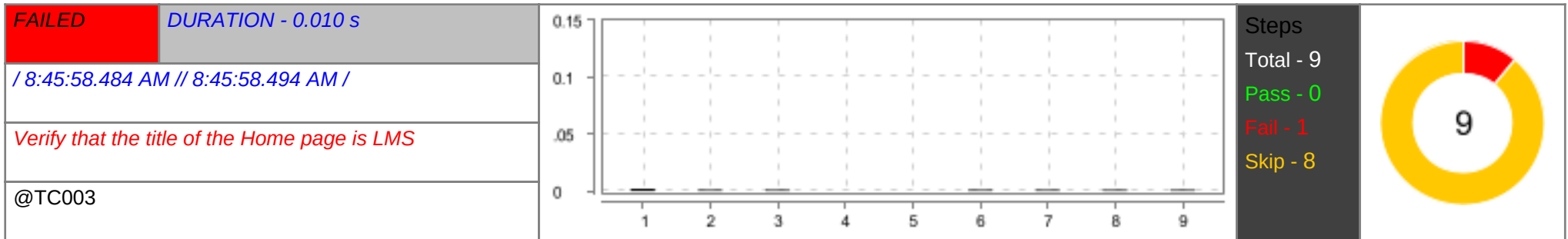
#	Step / Hook Details	Status	Duration
3	Then User should see the Login page.	SKIPPED	0.000 s
4	When User clicks the Login button after entering valid username as "LMS" and password as "LMS"	SKIPPED	0.000 s
5	Then user clicks the login button	SKIPPED	0.001 s
6	Then User should see the LMS Home page	SKIPPED	0.000 s
7	Given User is on Batch details page	SKIPPED	0.000 s
8	When User "edits Name"	SKIPPED	0.001 s
9	Then User can see edited Name	SKIPPED	0.001 s

Edit Batch Description

FAILED	DURATION - 0.008 s		Steps Total - 9 Pass - 0 Fail - 1 Skip - 8	
/ 8:45:58.462 AM // 8:45:58.470 AM /				
Verify that the title of the Home page is LMS				
@TC003				

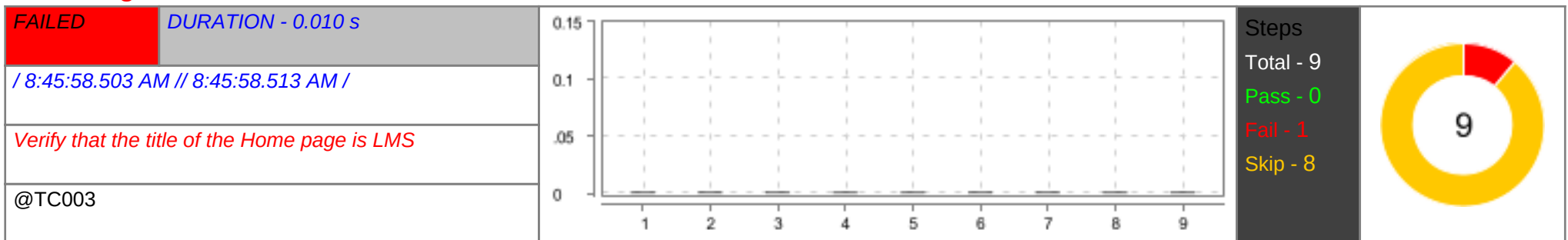
#	Step / Hook Details	Status	Duration
1	Given User is on the browser	FAILED	0.002 s
	Step undefined		
2	When User opens the LMS Website URL "https://lms-frontend-phase2.herokuapp.com/login"	SKIPPED	0.000 s
3	Then User should see the Login page.	SKIPPED	0.000 s
4	When User clicks the Login button after entering valid username as "LMS" and password as "LMS"	SKIPPED	0.001 s
5	Then user clicks the login button	SKIPPED	0.001 s
6	Then User should see the LMS Home page	SKIPPED	0.001 s
7	Given User is on Batch details page	SKIPPED	0.000 s
8	When user edit "edits description"	SKIPPED	0.000 s
9	Then User can see edited description	SKIPPED	0.001 s

Edit program name



#	Step / Hook Details	Status	Duration
1	Given User is on the browser	FAILED	0.002 s
	Step undefined		
2	When User opens the LMS Website URL "https://lms-frontend-phase2.herokuapp.com/login"	SKIPPED	0.001 s
3	Then User should see the Login page.	SKIPPED	0.001 s
4	When User clicks the Login button after entering valid username as "LMS" and password as "LMS"	SKIPPED	0.000 s
5	Then user clicks the login button	SKIPPED	0.000 s
6	Then User should see the LMS Home page	SKIPPED	0.001 s
7	Given User is onn Batch details page	SKIPPED	0.001 s
8	When user prog "edits program name"	SKIPPED	0.001 s
9	Then user can see edited program name	SKIPPED	0.001 s

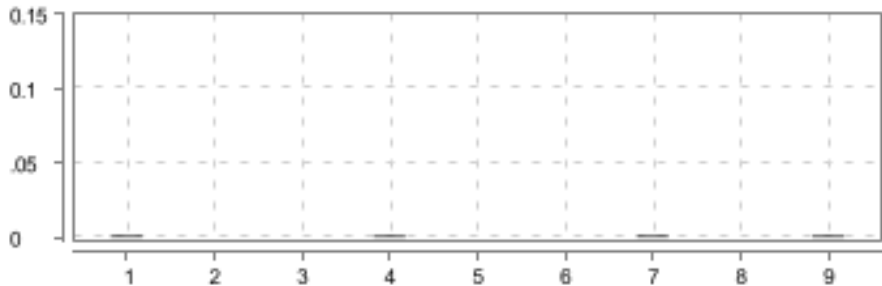

change status



#	Step / Hook Details	Status	Duration
1	Given User is on the browser	FAILED	0.001 s
	Step undefined		
2	When User opens the LMS Website URL "https://lms-frontend-phase2.herokuapp.com/login"	SKIPPED	0.001 s

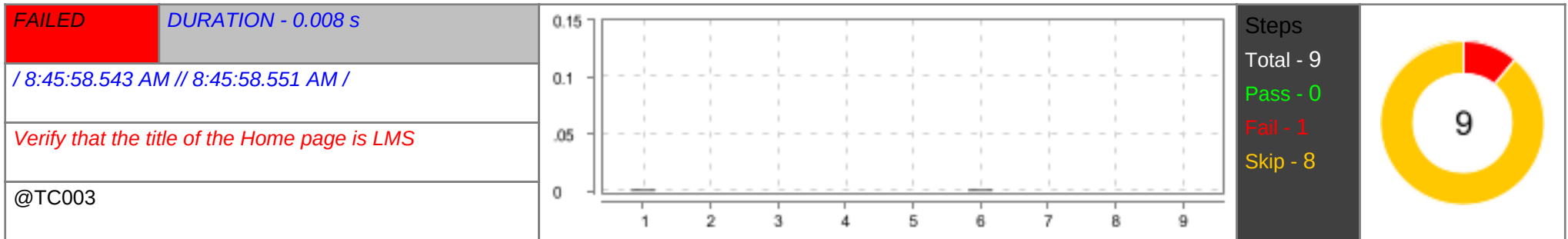
#	Step / Hook Details	Status	Duration
3	Then User should see the Login page.	SKIPPED	0.001 s
4	When User clicks the Login button after entering valid username as "LMS" and password as "LMS"	SKIPPED	0.001 s
5	Then user clicks the login button	SKIPPED	0.001 s
6	Then User should see the LMS Home page	SKIPPED	0.001 s
7	Given User is on Batch detailS page	SKIPPED	0.001 s
8	When user changes status	SKIPPED	0.001 s
9	Then User can see updated Status	SKIPPED	0.001 s

Edit No of classes

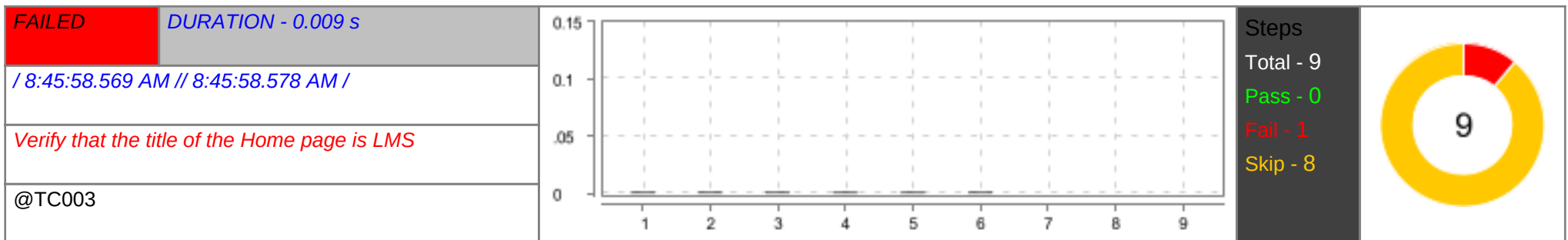
FAILED	DURATION - 0.007 s		Steps Total - 9 Pass - 0 Fail - 1 Skip - 8	
/ 8:45:58.524 AM // 8:45:58.531 AM /				
Verify that the title of the Home page is LMS				
@TC003				

#	Step / Hook Details	Status	Duration
1	Given User is on the browser	FAILED	0.001 s
	Step undefined		
2	When User opens the LMS Website URL "https://lms-frontend-phase2.herokuapp.com/login"	SKIPPED	0.000 s
3	Then User should see the Login page.	SKIPPED	0.000 s
4	When User clicks the Login button after entering valid username as "LMS" and password as "LMS"	SKIPPED	0.001 s
5	Then user clicks the login button	SKIPPED	0.000 s
6	Then User should see the LMS Home page	SKIPPED	0.000 s
7	Given User is on Batch details page	SKIPPED	0.001 s
8	When user edits "No of classes"	SKIPPED	0.000 s
9	Then user can see updated No of classes	SKIPPED	0.001 s

Click Cancel1



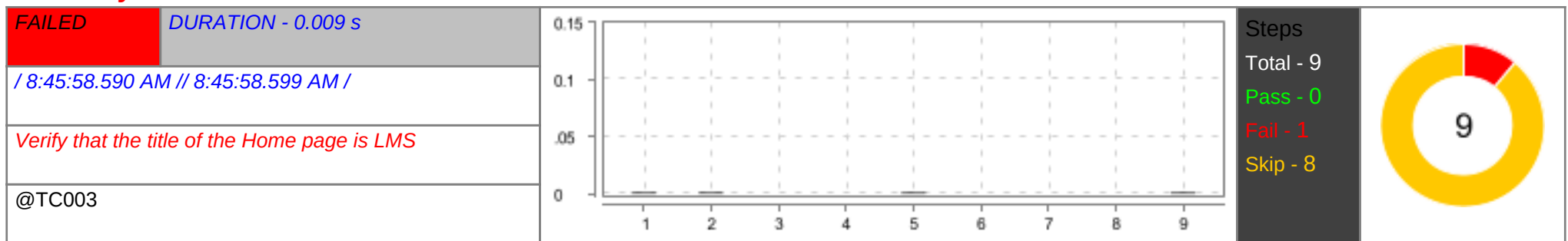
#	Step / Hook Details	Status	Duration
1	Given User is on the browser	FAILED	0.001 s
	Step undefined		
2	When User opens the LMS Website URL "https://lms-frontend-phase2.herokuapp.com/login"	SKIPPED	0.000 s
3	Then User should see the Login page.	SKIPPED	0.000 s
4	When User clicks the Login button after entering valid username as "LMS" and password as "LMS"	SKIPPED	0.000 s
5	Then user clicks the login button	SKIPPED	0.000 s
6	Then User should see the LMS Home page	SKIPPED	0.001 s
7	Given User is on Batch dEtails page	SKIPPED	0.000 s
8	When user clicks cancel button	SKIPPED	0.000 s
9	Then User can see Batch Details are not updated	SKIPPED	0.000 s

click save

#	Step / Hook Details	Status	Duration
1	Given User is on the browser	FAILED	0.001 s
	Step undefined		
2	When User opens the LMS Website URL "https://lms-frontend-phase2.herokuapp.com/login"	SKIPPED	0.001 s

#	Step / Hook Details	Status	Duration
3	Then User should see the Login page.	SKIPPED	0.001 s
4	When User clicks the Login button after entering valid username as "LMS" and password as "LMS"	SKIPPED	0.001 s
5	Then user clicks the login button	SKIPPED	0.001 s
6	Then User should see the LMS Home page	SKIPPED	0.001 s
7	Given User is on Batch details pAge	SKIPPED	0.000 s
8	When user clicks save buttona	SKIPPED	0.000 s
9	Then User can see Successful Batch Updated alert	SKIPPED	0.000 s

Verify Edited Batch details



#	Step / Hook Details	Status	Duration
1	Given User is on the browser	FAILED	0.001 s
	Step undefined		
2	When User opens the LMS Website URL "https://lms-frontend-phase2.herokuapp.com/login"	SKIPPED	0.001 s
3	Then User should see the Login page.	SKIPPED	0.000 s
4	When User clicks the Login button after entering valid username as "LMS" and password as "LMS"	SKIPPED	0.000 s
5	Then user clicks the login button	SKIPPED	0.001 s
6	Then User should see the LMS Home page	SKIPPED	0.000 s
7	Given User is on Batch page2	SKIPPED	0.000 s
8	When User searches with newly updated "Batch Name"	SKIPPED	0.000 s
9	Then User verifies that the details are correctly updated.	SKIPPED	0.001 s

Select Batch

FAILED	DURATION - 0.006 s		Steps Total - 9 Pass - 0 Fail - 1 Skip - 8	
/ 8:45:58.613 AM // 8:45:58.619 AM /				
Verify that the title of the Home page is LMS				
@TC003				

#	Step / Hook Details	Status	Duration
1	Given User is on the browser	FAILED	0.001 s
	Step undefined		
2	When User opens the LMS Website URL "https://lms-frontend-phase2.herokuapp.com/login"	SKIPPED	0.001 s
3	Then User should see the Login page.	SKIPPED	0.001 s
4	When User clicks the Login button after entering valid username as "LMS" and password as "LMS"	SKIPPED	0.000 s
5	Then user clicks the login button	SKIPPED	0.001 s
6	Then User should see the LMS Home page	SKIPPED	0.000 s
7	Given User is on Batch page	SKIPPED	0.001 s
8	When User selects more than one Batch using checkbox	SKIPPED	0.000 s
9	Then Batches gets selected	SKIPPED	0.000 s

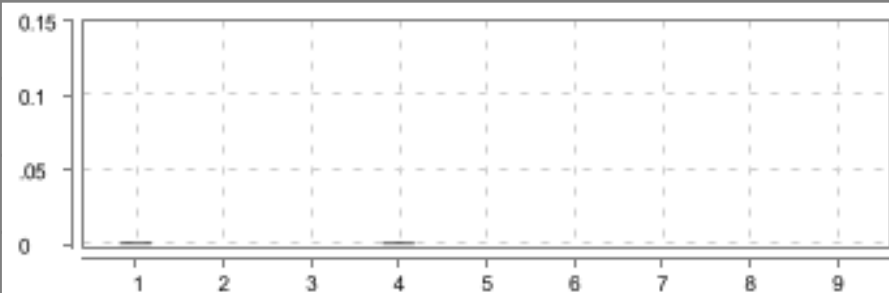

Delete multiple batches

FAILED	DURATION - 0.005 s		Steps Total - 9 Pass - 0 Fail - 1 Skip - 8	
/ 8:45:58.630 AM // 8:45:58.635 AM /				
Verify that the title of the Home page is LMS				
@TC003				

#	Step / Hook Details	Status	Duration
1	Given User is on the browser	FAILED	0.001 s
	Step undefined		
2	When User opens the LMS Website URL "https://lms-frontend-phase2.herokuapp.com/login"	SKIPPED	0.001 s

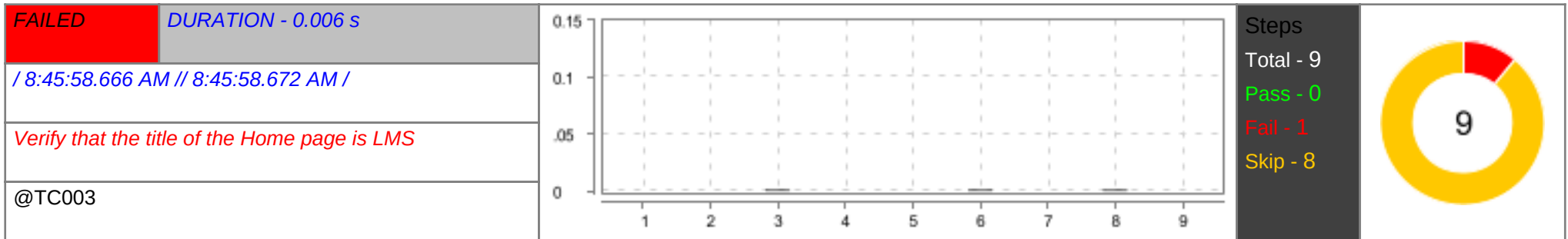
#	Step / Hook Details	Status	Duration
3	Then User should see the Login page.	SKIPPED	0.000 s
4	When User clicks the Login button after entering valid username as "LMS" and password as "LMS"	SKIPPED	0.001 s
5	Then user clicks the login button	SKIPPED	0.000 s
6	Then User should see the LMS Home page	SKIPPED	0.000 s
7	Given User is on Batch paGe	SKIPPED	0.000 s
8	When User clicks on Delete button	SKIPPED	0.001 s
9	Then User lands on Confirm Deletion form.	SKIPPED	0.000 s

Click Yes

FAILED		DURATION - 0.006 s			Steps Total - 9 Pass - 0 Fail - 1 Skip - 8	
/ 8:45:58.648 AM // 8:45:58.654 AM /						
Verify that the title of the Home page is LMS						
@TC003						

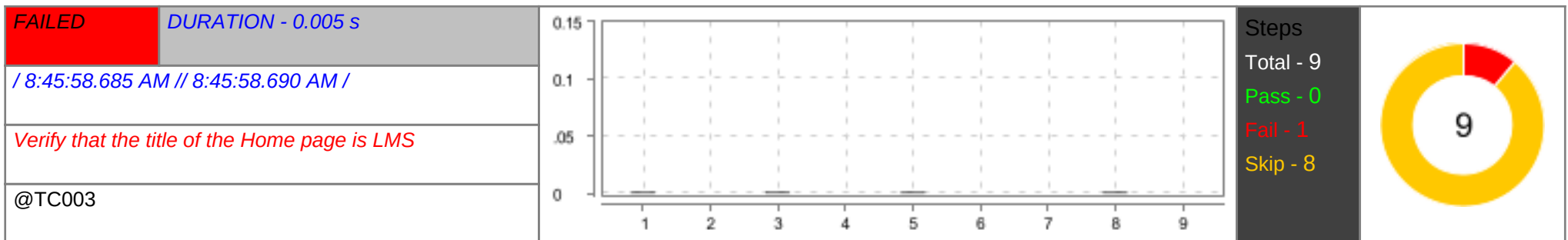
#	Step / Hook Details	Status	Duration
1	Given User is on the browser	FAILED	0.001 s
	Step undefined		
2	When User opens the LMS Website URL "https://lms-frontend-phase2.herokuapp.com/login"	SKIPPED	0.000 s
3	Then User should see the Login page.	SKIPPED	0.000 s
4	When User clicks the Login button after entering valid username as "LMS" and password as "LMS"	SKIPPED	0.001 s
5	Then user clicks the login button	SKIPPED	0.000 s
6	Then User should see the LMS Home page	SKIPPED	0.000 s
7	Given User is on Batch page	SKIPPED	0.000 s
8	When User clicks Yes button	SKIPPED	0.000 s
9	Then User can see 'Successful BatchDeleted' message	SKIPPED	0.000 s

Verify deleted batches



#	Step / Hook Details	Status	Duration
1	Given User is on the browser	FAILED	0.000 s
	Step undefined		
2	When User opens the LMS Website URL "https://lms-frontend-phase2.herokuapp.com/login"	SKIPPED	0.000 s
3	Then User should see the Login page.	SKIPPED	0.001 s
4	When User clicks the Login button after entering valid username as "LMS" and password as "LMS"	SKIPPED	0.000 s
5	Then user clicks the login button	SKIPPED	0.000 s
6	Then User should see the LMS Home page	SKIPPED	0.001 s
7	Given User is on Batch page	SKIPPED	0.000 s
8	When User Searches for "Deleted Batch names"	SKIPPED	0.001 s
9	Then There should be zero results.	SKIPPED	0.000 s

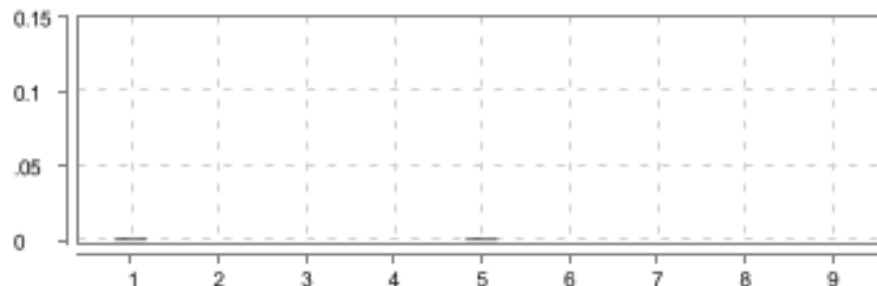

click no



#	Step / Hook Details	Status	Duration
1	Given User is on the browser	FAILED	0.001 s
	Step undefined		
2	When User opens the LMS Website URL "https://lms-frontend-phase2.herokuapp.com/login"	SKIPPED	0.000 s

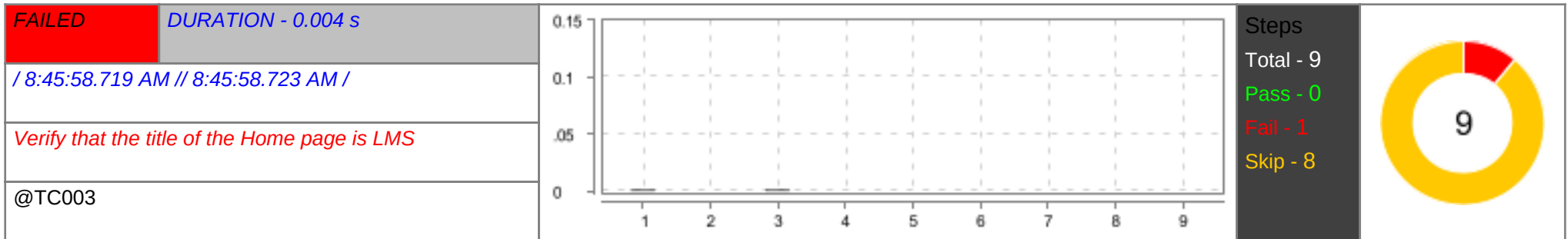
#	Step / Hook Details	Status	Duration
3	Then User should see the Login page.	SKIPPED	0.001 s
4	When User clicks the Login button after entering valid username as "LMS" and password as "LMS"	SKIPPED	0.000 s
5	Then user clicks the login button	SKIPPED	0.001 s
6	Then User should see the LMS Home page	SKIPPED	0.000 s
7	Given User is on Batch page	SKIPPED	0.000 s
8	When User clicks No button	SKIPPED	0.001 s
9	Then User can see Batches are still selected and not deleted	SKIPPED	0.000 s

delete feature

FAILED	DURATION - 0.004 s		Steps Total - 9 Pass - 0 Fail - 1 Skip - 8	
/ 8:45:58.702 AM // 8:45:58.706 AM /				
Verify that the title of the Home page is LMS				
@TC003				

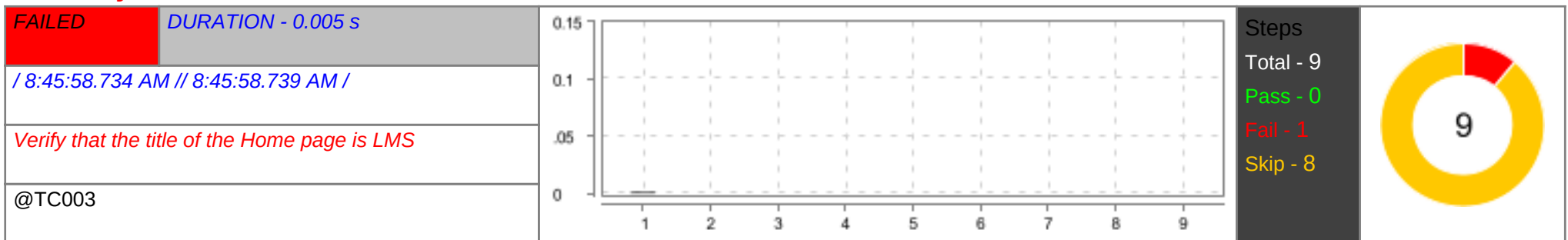
#	Step / Hook Details	Status	Duration
1	Given User is on the browser	FAILED	0.001 s
	Step undefined		
2	When User opens the LMS Website URL "https://lms-frontend-phase2.herokuapp.com/login"	SKIPPED	0.000 s
3	Then User should see the Login page.	SKIPPED	0.000 s
4	When User clicks the Login button after entering valid username as "LMS" and password as "LMS"	SKIPPED	0.000 s
5	Then user clicks the login button	SKIPPED	0.001 s
6	Then User should see the LMS Home page	SKIPPED	0.000 s
7	Given user is on Batch page3	SKIPPED	0.000 s
8	When user clicks delete button for any batch	SKIPPED	0.000 s
9	Then user will get confirm deletion popup	SKIPPED	0.000 s

Click Yes



#	Step / Hook Details	Status	Duration
1	Given User is on the browser	FAILED	0.001 s
	Step undefined		
2	When User opens the LMS Website URL "https://lms-frontend-phase2.herokuapp.com/login"	SKIPPED	0.000 s
3	Then User should see the Login page.	SKIPPED	0.001 s
4	When User clicks the Login button after entering valid username as "LMS" and password as "LMS"	SKIPPED	0.000 s
5	Then user clicks the login button	SKIPPED	0.000 s
6	Then User should see the LMS Home page	SKIPPED	0.000 s
7	Given user is ON THEBatch pagea	SKIPPED	0.000 s
8	When User clicks Yes button	SKIPPED	0.000 s
9	Then User can see 'Successful BatchDeleted' messagE	SKIPPED	0.000 s

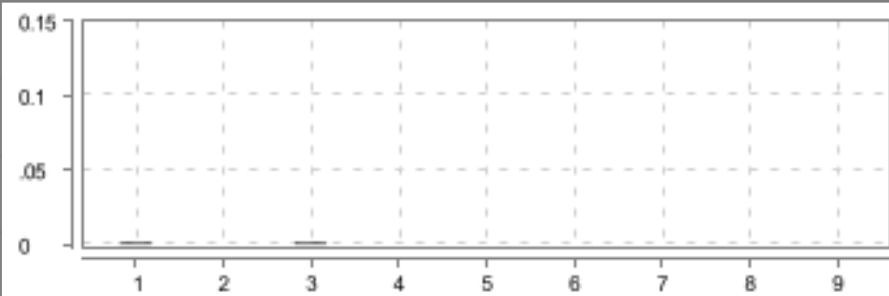

Verify deleted batch



#	Step / Hook Details	Status	Duration
1	Given User is on the browser	FAILED	0.001 s
	Step undefined		
2	When User opens the LMS Website URL "https://lms-frontend-phase2.herokuapp.com/login"	SKIPPED	0.000 s

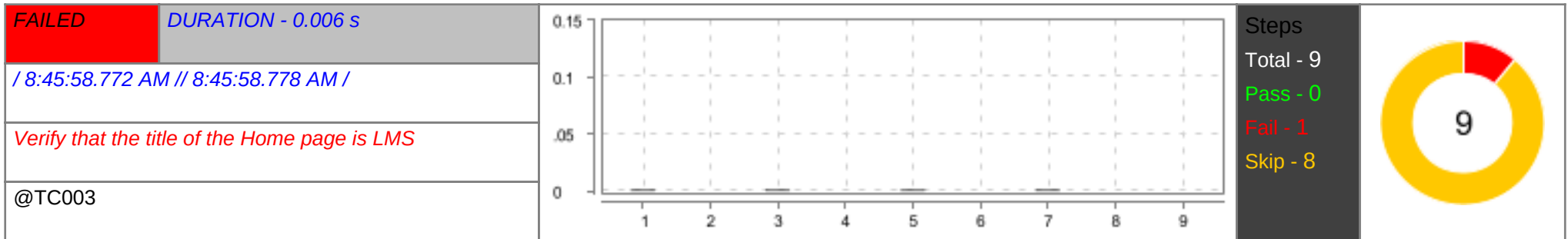
#	Step / Hook Details	Status	Duration
3	Then User should see the Login page.	SKIPPED	0.000 s
4	When User clicks the Login button after entering valid username as "LMS" and password as "LMS"	SKIPPED	0.000 s
5	Then user clicks the login button	SKIPPED	0.000 s
6	Then User should see the LMS Home page	SKIPPED	0.000 s
7	Given user is on Batch pagec	SKIPPED	0.000 s
8	When User Searches foR "Deleted Batch name"	SKIPPED	0.000 s
9	Then There should be Xero results.	SKIPPED	0.000 s

click no

FAILED		DURATION - 0.006 s			Steps Total - 9 Pass - 0 Fail - 1 Skip - 8			
/ 8:45:58.757 AM // 8:45:58.763 AM /								
Verify that the title of the Home page is LMS								
@TC003								

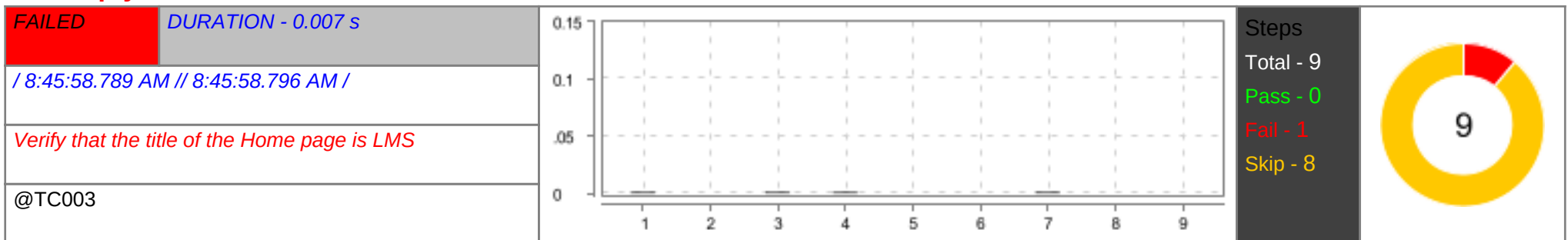
#	Step / Hook Details	Status	Duration
1	Given User is on the browser	FAILED	0.001 s
	Step undefined		
2	When User opens the LMS Website URL "https://lms-frontend-phase2.herokuapp.com/login"	SKIPPED	0.000 s
3	Then User should see the Login page.	SKIPPED	0.001 s
4	When User clicks the Login button after entering valid username as "LMS" and password as "LMS"	SKIPPED	0.000 s
5	Then user clicks the login button	SKIPPED	0.000 s
6	Then User should see the LMS Home page	SKIPPED	0.000 s
7	Given user is on Batch PPage	SKIPPED	0.000 s
8	When User clicks NO bUttton	SKIPPED	0.000 s
9	Then User can see Batch is not deleted.	SKIPPED	0.000 s

Add Batch



#	Step / Hook Details	Status	Duration
1	Given User is on the browser	FAILED	0.001 s
	Step undefined		
2	When User opens the LMS Website URL "https://lms-frontend-phase2.herokuapp.com/login"	SKIPPED	0.000 s
3	Then User should see the Login page.	SKIPPED	0.001 s
4	When User clicks the Login button after entering valid username as "LMS" and password as "LMS"	SKIPPED	0.000 s
5	Then user clicks the login button	SKIPPED	0.001 s
6	Then User should see the LMS Home page	SKIPPED	0.000 s
7	Given User is on Batch details pagem	SKIPPED	0.001 s
8	When User clicks A New Batch button	SKIPPED	0.000 s
9	Then user can see Batch details form	SKIPPED	0.000 s

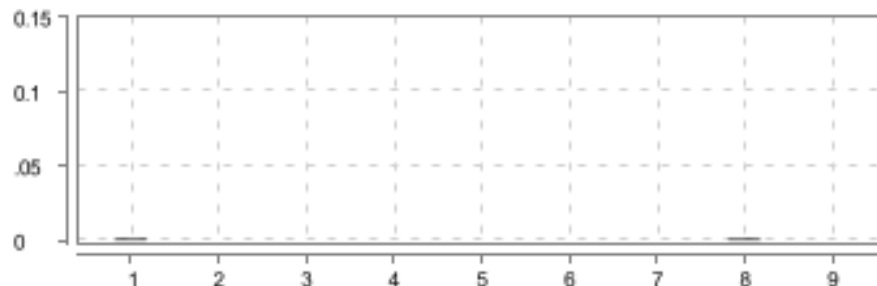

Empty form submission



#	Step / Hook Details	Status	Duration
1	Given User is on the browser	FAILED	0.001 s
	Step undefined		
2	When User opens the LMS Website URL "https://lms-frontend-phase2.herokuapp.com/login"	SKIPPED	0.000 s

#	Step / Hook Details	Status	Duration
3	Then User should see the Login page.	SKIPPED	0.001 s
4	When User clicks the Login button after entering valid username as "LMS" and password as "LMS"	SKIPPED	0.001 s
5	Then user clicks the login button	SKIPPED	0.000 s
6	Then User should see the LMS Home page	SKIPPED	0.000 s
7	Given User is on Batch details pagen	SKIPPED	0.001 s
8	When User clicks Save button without entering data	SKIPPED	0.000 s
9	Then User gets message Name is required	SKIPPED	0.000 s

Click Cancel

<div>FAILED</div> <div>DURATION - 0.006 s</div>			<div>Steps</div> <div>Total - 9</div> <div>Pass - 0</div> <div>Fail - 1</div> <div>Skip - 8</div>	
<div>/ 8:45:58.809 AM // 8:45:58.815 AM /</div>				
<div>Verify that the title of the Home page is LMS</div>				
<div>@TC003</div>				

#	Step / Hook Details	Status	Duration
1	Given User is on the browser	FAILED	0.001 s
	Step undefined		
2	When User opens the LMS Website URL "https://lms-frontend-phase2.herokuapp.com/login"	SKIPPED	0.000 s
3	Then User should see the Login page.	SKIPPED	0.000 s
4	When User clicks the Login button after entering valid username as "LMS" and password as "LMS"	SKIPPED	0.000 s
5	Then user clicks the login button	SKIPPED	0.000 s
6	Then User should see the LMS Home page	SKIPPED	0.000 s
7	Given User is on Batch details pagev	SKIPPED	0.000 s
8	When User clicks Cancel button0	SKIPPED	0.001 s
9	Then User can see Batch Details form disappears	SKIPPED	0.000 s

Enter Batch Name

FAILED	DURATION - 0.006 s		Steps Total - 9 Pass - 0 Fail - 1 Skip - 8	
/ 8:45:58.826 AM // 8:45:58.832 AM /				
Verify that the title of the Home page is LMS				
@TC003				

#	Step / Hook Details	Status	Duration
1	Given User is on the browser	FAILED	0.001 s
	Step undefined		
2	When User opens the LMS Website URL "https://lms-frontend-phase2.herokuapp.com/login"	SKIPPED	0.001 s
3	Then User should see the Login page.	SKIPPED	0.000 s
4	When User clicks the Login button after entering valid username as "LMS" and password as "LMS"	SKIPPED	0.001 s
5	Then user clicks the login button	SKIPPED	0.000 s
6	Then User should see the LMS Home page	SKIPPED	0.000 s
7	Given User is on Batch details pagex	SKIPPED	0.000 s
8	When user enters "name" in text box	SKIPPED	0.000 s
9	Then User can see Name entered	SKIPPED	0.001 s

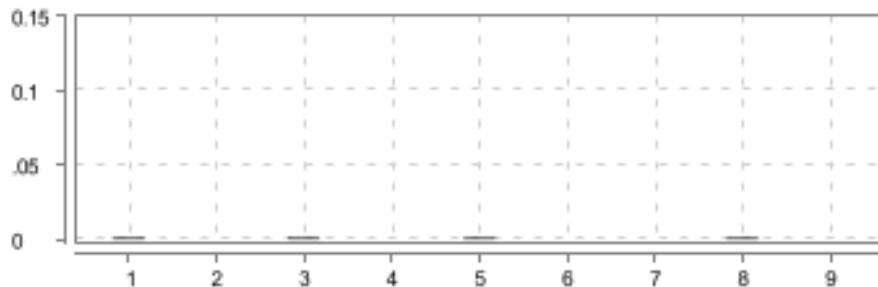

Enter Program name

FAILED	DURATION - 0.005 s		Steps Total - 9 Pass - 0 Fail - 1 Skip - 8	
/ 8:45:58.839 AM // 8:45:58.844 AM /				
Verify that the title of the Home page is LMS				
@TC003				

#	Step / Hook Details	Status	Duration
1	Given User is on the browser	FAILED	0.000 s
	Step undefined		
2	When User opens the LMS Website URL "https://lms-frontend-phase2.herokuapp.com/login"	SKIPPED	0.001 s

#	Step / Hook Details	Status	Duration
3	Then User should see the Login page.	SKIPPED	0.000 s
4	When User clicks the Login button after entering valid username as "LMS" and password as "LMS"	SKIPPED	0.001 s
5	Then user clicks the login button	SKIPPED	0.000 s
6	Then User should see the LMS Home page	SKIPPED	0.001 s
7	Given User is on Batch details pagez	SKIPPED	0.000 s
8	When User selects "Program name"	SKIPPED	0.000 s
9	Then User can see 'Program Name' selected	SKIPPED	0.000 s

Select Status

FAILED DURATION - 0.005 s / 8:45:58.852 AM // 8:45:58.857 AM / Verify that the title of the Home page is LMS @TC003		Steps Total - 9 Pass - 0 Fail - 1 Skip - 8	
--	--	--	---

#	Step / Hook Details	Status	Duration
1	Given User is on the browser Step undefined	FAILED	0.001 s
2	When User opens the LMS Website URL "https://lms-frontend-phase2.herokuapp.com/login"	SKIPPED	0.000 s
3	Then User should see the Login page.	SKIPPED	0.001 s
4	When User clicks the Login button after entering valid username as "LMS" and password as "LMS"	SKIPPED	0.000 s
5	Then user clicks the login button	SKIPPED	0.001 s
6	Then User should see the LMS Home page	SKIPPED	0.000 s
7	Given User is on Batch details pagea	SKIPPED	0.000 s
8	When User selects Status using radiobutton	SKIPPED	0.001 s
9	Then User can see 'Active/Inactive' status selected	SKIPPED	0.000 s

Enter No of classes

FAILED	DURATION - 0.006 s		Steps Total - 9 Pass - 0 Fail - 1 Skip - 8	
/ 8:45:58.868 AM // 8:45:58.874 AM /				
Verify that the title of the Home page is LMS				
@TC003				

#	Step / Hook Details	Status	Duration
1	Given User is on the browser	FAILED	0.001 s
	Step undefined		
2	When User opens the LMS Website URL "https://lms-frontend-phase2.herokuapp.com/login"	SKIPPED	0.000 s
3	Then User should see the Login page.	SKIPPED	0.000 s
4	When User clicks the Login button after entering valid username as "LMS" and password as "LMS"	SKIPPED	0.000 s
5	Then user clicks the login button	SKIPPED	0.000 s
6	Then User should see the LMS Home page	SKIPPED	0.001 s
7	Given User is on Batch details pageq	SKIPPED	0.000 s
8	When User enters 'No of classes' in text boxv	SKIPPED	0.001 s
9	Then User can see 'No of classes' entered	SKIPPED	0.000 s

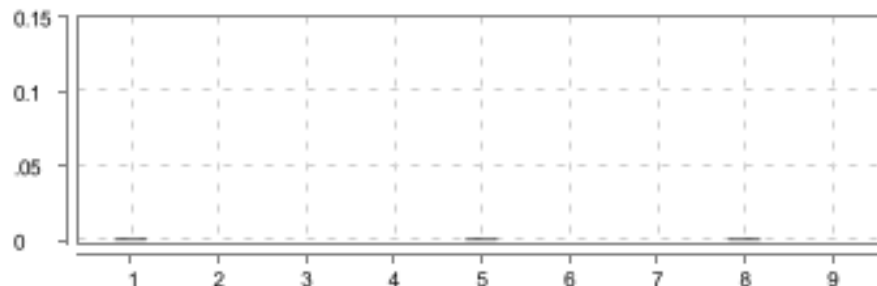

Click Save

FAILED	DURATION - 0.005 s		Steps Total - 9 Pass - 0 Fail - 1 Skip - 8	
/ 8:45:58.883 AM // 8:45:58.888 AM /				
Verify that the title of the Home page is LMS				
@TC003				

#	Step / Hook Details	Status	Duration
1	Given User is on the browser	FAILED	0.001 s
	Step undefined		
2	When User opens the LMS Website URL "https://lms-frontend-phase2.herokuapp.com/login"	SKIPPED	0.001 s

#	Step / Hook Details	Status	Duration
3	Then User should see the Login page.	SKIPPED	0.000 s
4	When User clicks the Login button after entering valid username as "LMS" and password as "LMS"	SKIPPED	0.000 s
5	Then user clicks the login button	SKIPPED	0.000 s
6	Then User should see the LMS Home page	SKIPPED	0.001 s
7	Given User is on Batch details pagee	SKIPPED	0.000 s
8	When User clicks Save button	SKIPPED	0.001 s
9	Then User gets message 'Successful batch created'	SKIPPED	0.000 s

Verify Added Batch is created

<div>FAILED</div> <div>DURATION - 0.004 s</div>			<div>Steps</div> <div>Total - 9</div> <div>Pass - 0</div> <div>Fail - 1</div> <div>Skip - 8</div>	
/ 8:45:58.897 AM // 8:45:58.901 AM /				
Verify that the title of the Home page is LMS				
@TC003				

#	Step / Hook Details	Status	Duration
1	Given User is on the browser	FAILED	0.001 s
	Step undefined		
2	When User opens the LMS Website URL "https://lms-frontend-phase2.herokuapp.com/login"	SKIPPED	0.000 s
3	Then User should see the Login page.	SKIPPED	0.000 s
4	When User clicks the Login button after entering valid username as "LMS" and password as "LMS"	SKIPPED	0.000 s
5	Then user clicks the login button	SKIPPED	0.001 s
6	Then User should see the LMS Home page	SKIPPED	0.000 s
7	Given User is on Batch details paget	SKIPPED	0.000 s
8	When User searches with newly created "Batch Name"	SKIPPED	0.001 s
9	Then records of the newly created "Batch Name" is displayed	SKIPPED	0.000 s

Verify previous link on the first page

FAILED	DURATION - 0.005 s		Steps Total - 9 Pass - 0 Fail - 1 Skip - 8	
/ 8:45:58.918 AM // 8:45:58.923 AM /				
Verify that the title of the Home page is LMS				
@TC003				

#	Step / Hook Details	Status	Duration
1	Given User is on the browser	FAILED	0.001 s
	Step undefined		
2	When User opens the LMS Website URL "https://lms-frontend-phase2.herokuapp.com/login"	SKIPPED	0.001 s
3	Then User should see the Login page.	SKIPPED	0.000 s
4	When User clicks the Login button after entering valid username as "LMS" and password as "LMS"	SKIPPED	0.000 s
5	Then user clicks the login button	SKIPPED	0.001 s
6	Then User should see the LMS Home page	SKIPPED	0.000 s
7	Given User is logged on to LMS website	SKIPPED	0.000 s
8	When User is on first page of Manage Batch	SKIPPED	0.001 s
9	Then Verify that previous link is disabled	SKIPPED	0.001 s

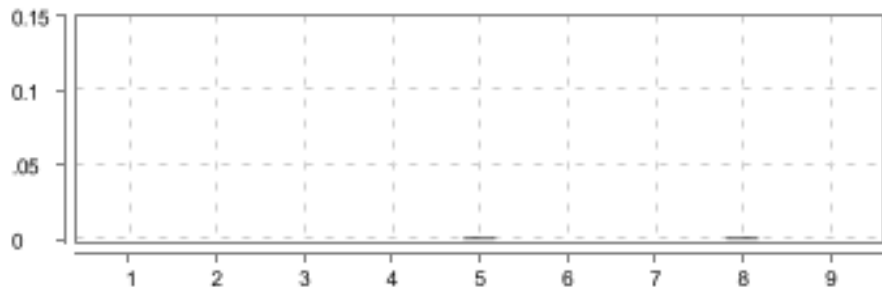

Verify next link

FAILED	DURATION - 0.003 s		Steps Total - 9 Pass - 0 Fail - 1 Skip - 8	
/ 8:45:58.934 AM // 8:45:58.937 AM /				
Verify that the title of the Home page is LMS				
@TC003				

#	Step / Hook Details	Status	Duration
1	Given User is on the browser	FAILED	0.001 s
	Step undefined		
2	When User opens the LMS Website URL "https://lms-frontend-phase2.herokuapp.com/login"	SKIPPED	0.000 s

#	Step / Hook Details	Status	Duration
3	Then User should see the Login page.	SKIPPED	0.000 s
4	When User clicks the Login button after entering valid username as "LMS" and password as "LMS"	SKIPPED	0.001 s
5	Then user clicks the login button	SKIPPED	0.000 s
6	Then User should see the LMS Home page	SKIPPED	0.000 s
7	Given User is on the page number '1'	SKIPPED	0.000 s
8	When User clicks navigate > buttons	SKIPPED	0.000 s
9	Then User navigated to page number '2'	SKIPPED	0.000 s

Verify previous link

FAILED		DURATION - 0.003 s			Steps Total - 9 Pass - 0 Fail - 1 Skip - 8	
/ 8:45:58.947 AM // 8:45:58.950 AM /						
Verify that the title of the Home page is LMS						
@TC003						

#	Step / Hook Details	Status	Duration
1	Given User is on the browser	FAILED	0.000 s
	Step undefined		
2	When User opens the LMS Website URL "https://lms-frontend-phase2.herokuapp.com/login"	SKIPPED	0.000 s
3	Then User should see the Login page.	SKIPPED	0.000 s
4	When User clicks the Login button after entering valid username as "LMS" and password as "LMS"	SKIPPED	0.000 s
5	Then user clicks the login button	SKIPPED	0.001 s
6	Then User should see the LMS Home page	SKIPPED	0.000 s
7	Given User is on page number '2'	SKIPPED	0.000 s
8	When User clicks navigate < buttonss	SKIPPED	0.001 s
9	Then User navigated to page number '1'	SKIPPED	0.000 s

Verify next link on the last page

FAILED	DURATION - 0.004 s		Steps Total - 9 Pass - 0 Fail - 1 Skip - 8	
/ 8:45:58.961 AM // 8:45:58.965 AM /				
Verify that the title of the Home page is LMS				
@TC003				

#	Step / Hook Details	Status	Duration
1	Given User is on the browser	FAILED	0.001 s
	Step undefined		
2	When User opens the LMS Website URL "https://lms-frontend-phase2.herokuapp.com/login"	SKIPPED	0.000 s
3	Then User should see the Login page.	SKIPPED	0.000 s
4	When User clicks the Login button after entering valid username as "LMS" and password as "LMS"	SKIPPED	0.001 s
5	Then user clicks the login button	SKIPPED	0.000 s
6	Then User should see the LMS Home page	SKIPPED	0.000 s
7	Given User is logged on to LM website	SKIPPED	0.001 s
8	When User is on last page of Manage Batch	SKIPPED	0.000 s
9	Then Verify that next link is disabled	SKIPPED	0.000 s

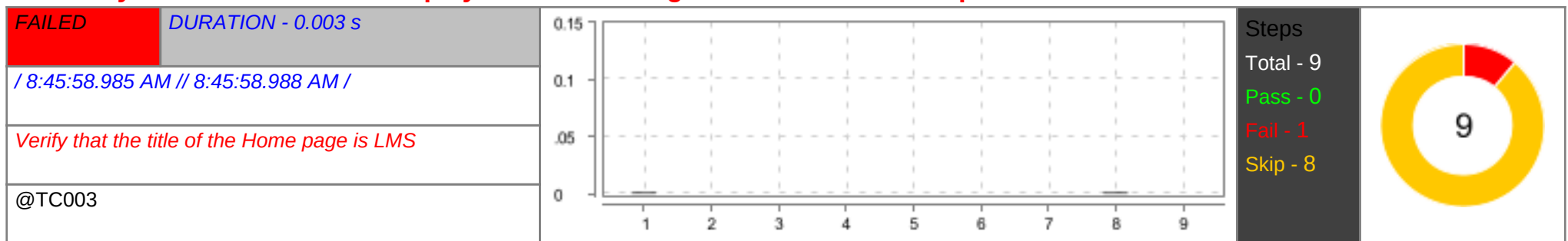
Verify that the results are displayed in Ascending order of Batch name

FAILED	DURATION - 0.003 s		Steps Total - 9 Pass - 0 Fail - 1 Skip - 8	
/ 8:45:58.975 AM // 8:45:58.978 AM /				
Verify that the title of the Home page is LMS				
@TC003				

#	Step / Hook Details	Status	Duration
1	Given User is on the browser	FAILED	0.001 s
	Step undefined		
2	When User opens the LMS Website URL "https://lms-frontend-phase2.herokuapp.com/login"	SKIPPED	0.000 s

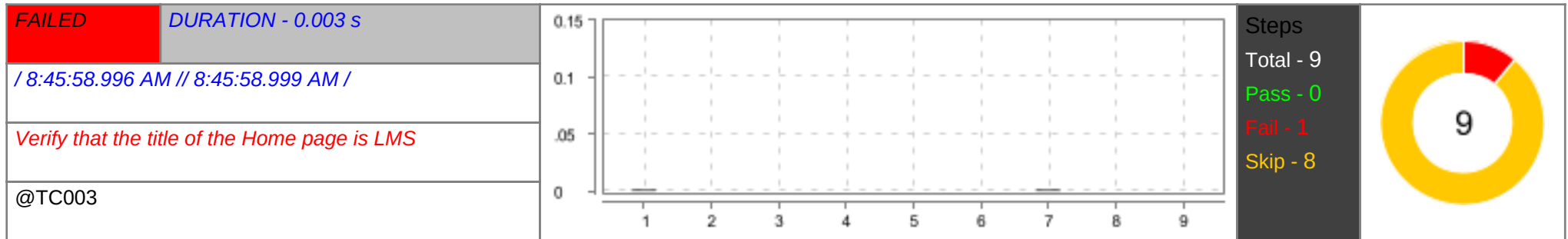
#	Step / Hook Details	Status	Duration
3	Then User should see the Login page.	SKIPPED	0.000 s
4	When User clicks the Login button after entering valid username as "LMS" and password as "LMS"	SKIPPED	0.000 s
5	Then user clicks the login button	SKIPPED	0.000 s
6	Then User should see the LMS Home page	SKIPPED	0.000 s
7	Given User is on Batch pageoo	SKIPPED	0.000 s
8	When User clicks on the Ascending arrow (down) near to the Batch name	SKIPPED	0.000 s
9	Then User can see the results in Ascending order of Batch name	SKIPPED	0.001 s

Verify that the results are displayed in Ascending order of batch Description



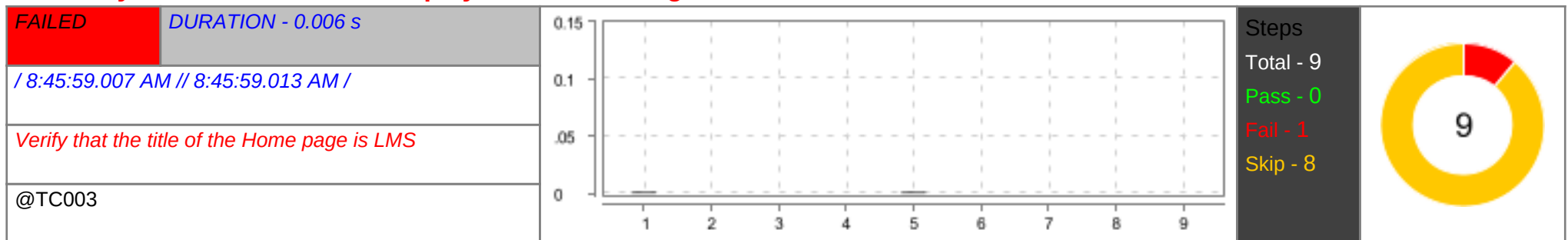
#	Step / Hook Details	Status	Duration
1	Given User is on the browser	FAILED	0.001 s
	Step undefined		
2	When User opens the LMS Website URL "https://lms-frontend-phase2.herokuapp.com/login"	SKIPPED	0.000 s
3	Then User should see the Login page.	SKIPPED	0.000 s
4	When User clicks the Login button after entering valid username as "LMS" and password as "LMS"	SKIPPED	0.000 s
5	Then user clicks the login button	SKIPPED	0.000 s
6	Then User should see the LMS Home page	SKIPPED	0.000 s
7	Given User is on Batch pagett	SKIPPED	0.000 s
8	When User clicks on the Ascending arrow (down) near to the Batch Description	SKIPPED	0.001 s
9	Then User can see the results in Ascending order of Batch Description	SKIPPED	0.000 s

Verify that the results are displayed in Ascending order of Batch Status



#	Step / Hook Details	Status	Duration
1	Given User is on the browser	FAILED	0.001 s
	Step undefined		
2	When User opens the LMS Website URL "https://lms-frontend-phase2.herokuapp.com/login"	SKIPPED	0.000 s
3	Then User should see the Login page.	SKIPPED	0.000 s
4	When User clicks the Login button after entering valid username as "LMS" and password as "LMS"	SKIPPED	0.000 s
5	Then user clicks the login button	SKIPPED	0.000 s
6	Then User should see the LMS Home page	SKIPPED	0.000 s
7	Given User is on Batch pageff	SKIPPED	0.001 s
8	When User clicks on the Ascending arrow (down) near to the Batch Status	SKIPPED	0.000 s
9	Then User can see the results in Ascending order of Batch Status	SKIPPED	0.000 s

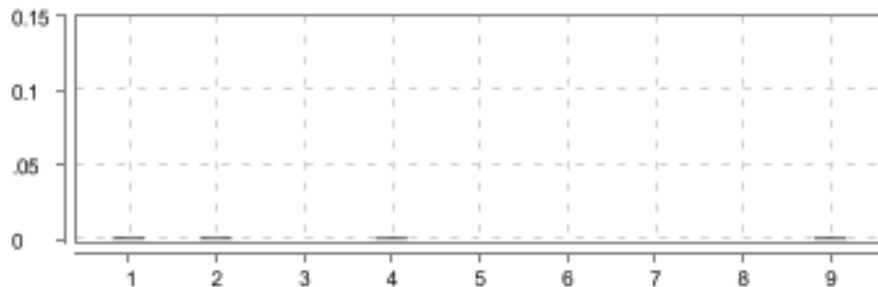

Verify that the results are displayed in Ascending order No of Classes



#	Step / Hook Details	Status	Duration
1	Given User is on the browser	FAILED	0.001 s
	Step undefined		
2	When User opens the LMS Website URL "https://lms-frontend-phase2.herokuapp.com/login"	SKIPPED	0.000 s

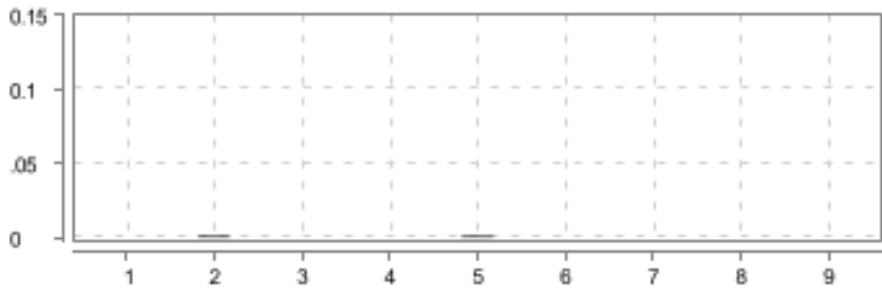
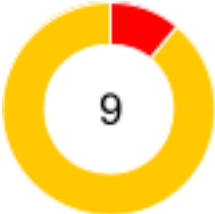
#	Step / Hook Details	Status	Duration
3	Then User should see the Login page.	SKIPPED	0.000 s
4	When User clicks the Login button after entering valid username as "LMS" and password as "LMS"	SKIPPED	0.000 s
5	Then user clicks the login button	SKIPPED	0.001 s
6	Then User should see the LMS Home page	SKIPPED	0.000 s
7	Given User is on Batch pagezz	SKIPPED	0.000 s
8	When User clicks on the Ascending arrow (down) near to the No Of Classes	SKIPPED	0.000 s
9	Then User can see the results in Ascending order of No of Classes	SKIPPED	0.000 s

Verify that the results are displayed in Ascending order of Program Name

FAILED	DURATION - 0.005 s		Steps Total - 9 Pass - 0 Fail - 1 Skip - 8	
/ 8:45:59.023 AM // 8:45:59.028 AM /				
Verify that the title of the Home page is LMS				
@TC003				

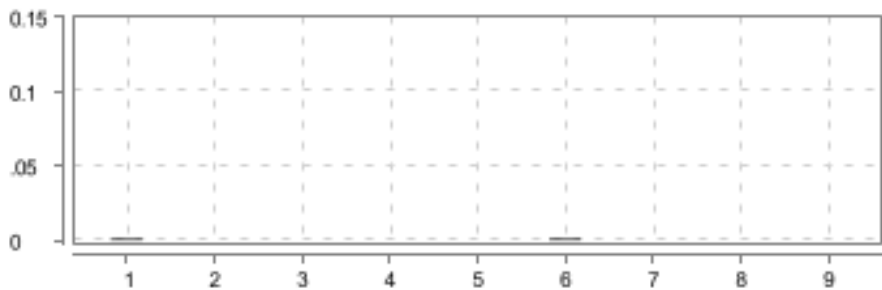

#	Step / Hook Details	Status	Duration
1	Given User is on the browser	FAILED	0.001 s
	Step undefined		
2	When User opens the LMS Website URL "https://lms-frontend-phase2.herokuapp.com/login"	SKIPPED	0.001 s
3	Then User should see the Login page.	SKIPPED	0.000 s
4	When User clicks the Login button after entering valid username as "LMS" and password as "LMS"	SKIPPED	0.001 s
5	Then user clicks the login button	SKIPPED	0.000 s
6	Then User should see the LMS Home page	SKIPPED	0.000 s
7	Given User is on Batch pageqq	SKIPPED	0.000 s
8	When User clicks on the Ascending arrow (down) near to the Program Name	SKIPPED	0.000 s
9	Then User can see the results in Ascending order of Program Name	SKIPPED	0.001 s

Verify that the results are displayed in Descending order of Batch name

FAILED	DURATION - 0.004 s		Steps Total - 9 Pass - 0 Fail - 1 Skip - 8	
/ 8:45:59.046 AM // 8:45:59.050 AM /				
Verify that the title of the Home page is LMS				
@TC003				

#	Step / Hook Details	Status	Duration
1	Given User is on the browser	FAILED	0.000 s
	Step undefined		
2	When User opens the LMS Website URL "https://lms-frontend-phase2.herokuapp.com/login"	SKIPPED	0.001 s
3	Then User should see the Login page.	SKIPPED	0.000 s
4	When User clicks the Login button after entering valid username as "LMS" and password as "LMS"	SKIPPED	0.000 s
5	Then user clicks the login button	SKIPPED	0.001 s
6	Then User should see the LMS Home page	SKIPPED	0.000 s
7	Given User is on Batch pagexx	SKIPPED	0.000 s
8	When User clicks onthe Descending arrow (down) near to the Batch name	SKIPPED	0.000 s
9	Then User can see the results in Descending order of Batch name	SKIPPED	0.000 s

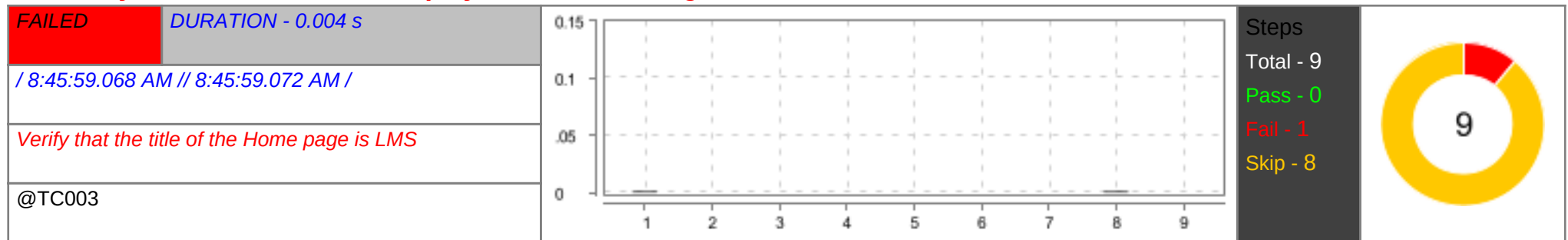
Verify that the results are displayed in Descending order of Batch Description

FAILED	DURATION - 0.003 s		Steps Total - 9 Pass - 0 Fail - 1 Skip - 8	
/ 8:45:59.057 AM // 8:45:59.060 AM /				
Verify that the title of the Home page is LMS				
@TC003				

#	Step / Hook Details	Status	Duration
1	Given User is on the browser	FAILED	0.001 s
	Step undefined		
2	When User opens the LMS Website URL "https://lms-frontend-phase2.herokuapp.com/login"	SKIPPED	0.000 s

#	Step / Hook Details	Status	Duration
3	Then User should see the Login page.	SKIPPED	0.000 s
4	When User clicks the Login button after entering valid username as "LMS" and password as "LMS"	SKIPPED	0.000 s
5	Then user clicks the login button	SKIPPED	0.000 s
6	Then User should see the LMS Home page	SKIPPED	0.001 s
7	Given User is on Batch pageil	SKIPPED	0.000 s
8	When User clicks onthe Descending arrow (down) near to the Batch Description	SKIPPED	0.000 s
9	Then User can see the results in Descending order of Batch Description	SKIPPED	0.000 s

Verify that the results are displayed in Descending order of Batch Status



#	Step / Hook Details	Status	Duration
1	Given User is on the browser	FAILED	0.001 s
	Step undefined		
2	When User opens the LMS Website URL "https://lms-frontend-phase2.herokuapp.com/login"	SKIPPED	0.000 s
3	Then User should see the Login page.	SKIPPED	0.000 s
4	When User clicks the Login button after entering valid username as "LMS" and password as "LMS"	SKIPPED	0.000 s
5	Then user clicks the login button	SKIPPED	0.000 s
6	Then User should see the LMS Home page	SKIPPED	0.000 s
7	Given User is on Batch pagery	SKIPPED	0.000 s
8	When User clicks onthe Descending arrow (down) near to the Batch Status	SKIPPED	0.001 s
9	Then User can see the results in Descending order of Batch Status	SKIPPED	0.000 s

Verify that the results are displayed in Descending order No of Classes

FAILED	DURATION - 0.003 s		Steps Total - 9 Pass - 0 Fail - 1 Skip - 8	
/ 8:45:59.080 AM // 8:45:59.083 AM /				
Verify that the title of the Home page is LMS				
@TC003				

#	Step / Hook Details	Status	Duration
1	Given User is on the browser	FAILED	0.001 s
	Step undefined		
2	When User opens the LMS Website URL "https://lms-frontend-phase2.herokuapp.com/login"	SKIPPED	0.000 s
3	Then User should see the Login page.	SKIPPED	0.000 s
4	When User clicks the Login button after entering valid username as "LMS" and password as "LMS"	SKIPPED	0.000 s
5	Then user clicks the login button	SKIPPED	0.000 s
6	Then User should see the LMS Home page	SKIPPED	0.000 s
7	Given User is on Batch paged	SKIPPED	0.000 s
8	When User clicks on the Descending arrow (down) near to the No Of Classes	SKIPPED	0.000 s
9	Then User can see the results in Descending order of No of Classes	SKIPPED	0.000 s

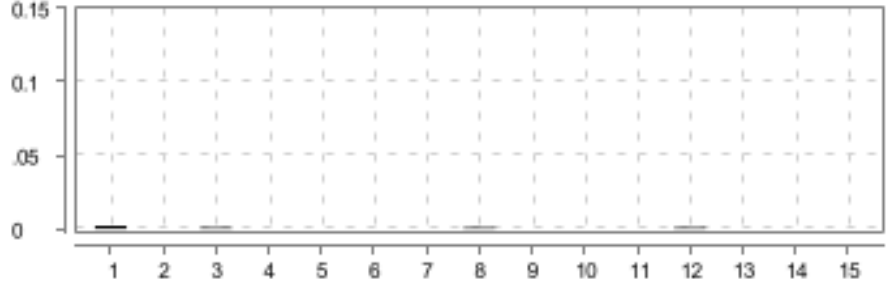
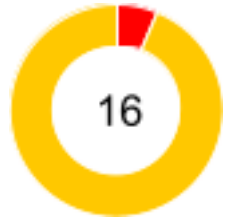
Verify that the results are displayed in Descending order of Program Name

FAILED	DURATION - 0.008 s		Steps Total - 9 Pass - 0 Fail - 1 Skip - 8	
/ 8:45:59.092 AM // 8:45:59.100 AM /				
Verify that the title of the Home page is LMS				
@TC003				

#	Step / Hook Details	Status	Duration
1	Given User is on the browser	FAILED	0.001 s
	Step undefined		
2	When User opens the LMS Website URL "https://lms-frontend-phase2.herokuapp.com/login"	SKIPPED	0.000 s

#	Step / Hook Details	Status	Duration
3	Then User should see the Login page.	SKIPPED	0.000 s
4	When User clicks the Login button after entering valid username as "LMS" and password as "LMS"	SKIPPED	0.000 s
5	Then user clicks the login button	SKIPPED	0.000 s
6	Then User should see the LMS Home page	SKIPPED	0.000 s
7	Given User is on Batch pageaa	SKIPPED	0.000 s
8	When User clicks on the Descending arrow (down) near to the Program Name	SKIPPED	0.000 s
9	Then User can see the results in Descending order of Program Name	SKIPPED	0.001 s

Verify that the title of the Home page is "LMS"

FAILED	DURATION - 0.007 s		Steps Total - 16 Pass - 0 Fail - 1 Skip - 15	
/ 8:45:59.109 AM // 8:45:59.116 AM /				
Verify that the title of the Home page is LMS				
@TC003 @TC002				

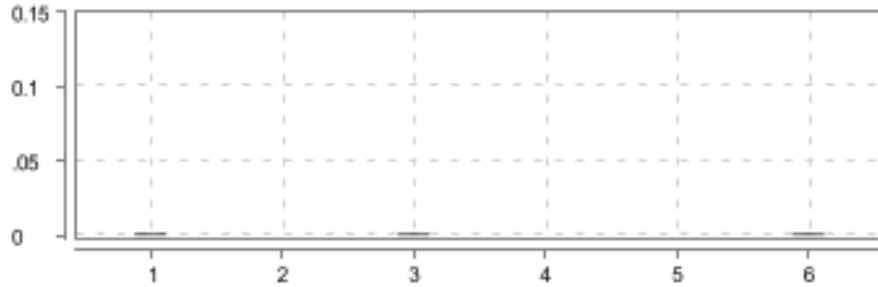

#	Step / Hook Details	Status	Duration
1	Given User is on the browser	FAILED	0.002 s
	Step undefined		
2	When User opens the LMS Website URL "https://lms-frontend-phase2.herokuapp.com/login"	SKIPPED	0.000 s
3	Then User should see the Login page.	SKIPPED	0.001 s
4	When User clicks the Login button after entering valid username as "LMS" and password as "LMS"	SKIPPED	0.000 s
5	Then user clicks the login button	SKIPPED	0.000 s
6	Then User should see the LMS Home page	SKIPPED	0.000 s
7	Given User is on the LMS Home page	SKIPPED	0.000 s
8	When User should see the LMS page	SKIPPED	0.001 s
9	Then Verify the title of the Home page	SKIPPED	0.000 s
10	Then User should see a heading with text LMS - Learning Management System on the Home page	SKIPPED	0.000 s
11	Then User should see a button with text Program on the menu bar	SKIPPED	0.000 s
12	Then User should see a button with text Batch on the menu bar	SKIPPED	0.001 s
13	Then User should see a button with text User on the menu bar	SKIPPED	0.000 s

#	Step / Hook Details	Status	Duration
14	Then User should see a button with text Assignment on the menu bar	SKIPPED	0.000 s
15	Then User should see a button with text Attendance on the menu bar	SKIPPED	0.000 s
16	Then User should see a button with text Logout on the menu bar	SKIPPED	0.000 s

LMS loginpage

<div>FAILED</div> <div>DURATION - 0.039 s</div>		Scenarios	<div><div></div><div>4</div></div>	Steps	<div><div></div><div>24</div></div>
/ 8:45:59.132 AM // 8:45:59.171 AM /		Total - 4		Total - 24	
		Pass - 0		Pass - 0	
		Fail - 4		Fail - 4	
		Skip - 0		Skip - 20	

user opens login page

FAILED		DURATION - 0.003 s			Steps	
/ 8:45:59.136 AM // 8:45:59.139 AM /		Total - 6				
LMS loginpage		Pass - 0				
@TC001		Fail - 1				
					Skip - 5	

#	Step / Hook Details	Status	Duration
1	Given User is on the browser	FAILED	0.001 s
	Step undefined		
2	When User opens the LMS Website URL "https://lms-frontend-phase2.herokuapp.com/login"	SKIPPED	0.000 s
3	Then User should see the Login page.	SKIPPED	0.001 s
4	When User clicks the Login button after entering valid username as "Ragavi" and password as ""	SKIPPED	0.000 s
5	Then user clicks the login button	SKIPPED	0.000 s
6	Then User should see the LMS Home page	SKIPPED	0.001 s

user opens login page

FAILED	DURATION - 0.003 s		Steps Total - 6 Pass - 0 Fail - 1 Skip - 5	
/ 8:45:59.149 AM // 8:45:59.152 AM /				
LMS loginpage				
@TC001				

#	Step / Hook Details	Status	Duration
1	Given User is on the browser	FAILED	0.000 s
	Step undefined		
2	When User opens the LMS Website URL "https://lms-frontend-phase2.herokuapp.com/login"	SKIPPED	0.001 s
3	Then User should see the Login page.	SKIPPED	0.000 s
4	When User clicks the Login button after entering valid username as "" and password as "Password@123"	SKIPPED	0.000 s
5	Then user clicks the login button	SKIPPED	0.001 s
6	Then User should see the LMS Home page	SKIPPED	0.000 s

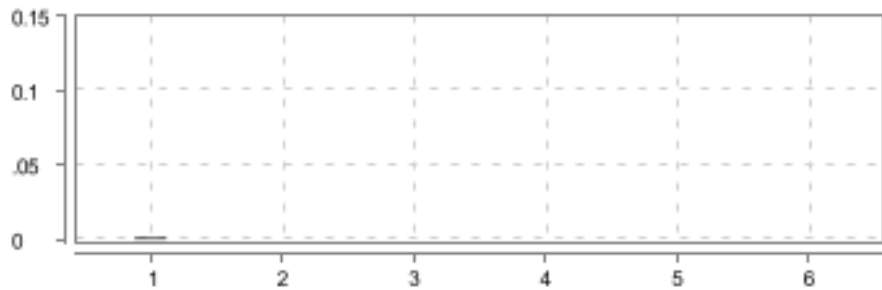

user opens login page

FAILED	DURATION - 0.002 s		Steps Total - 6 Pass - 0 Fail - 1 Skip - 5	
/ 8:45:59.159 AM // 8:45:59.161 AM /				
LMS loginpage				
@TC001				

#	Step / Hook Details	Status	Duration
1	Given User is on the browser	FAILED	0.000 s
	Step undefined		
2	When User opens the LMS Website URL "https://lms-frontend-phase2.herokuapp.com/login"	SKIPPED	0.000 s
3	Then User should see the Login page.	SKIPPED	0.000 s
4	When User clicks the Login button after entering valid username as "" and password as ""	SKIPPED	0.000 s
5	Then user clicks the login button	SKIPPED	0.000 s

#	Step / Hook Details	Status	Duration
6	Then User should see the LMS Home page	SKIPPED	0.001 s

user opens login page

FAILED	DURATION - 0.003 s		Steps Total - 6 Pass - 0 Fail - 1 Skip - 5	
/ 8:45:59.168 AM // 8:45:59.171 AM /				
LMS loginpage				
@TC001				

#	Step / Hook Details	Status	Duration
1	Given User is on the browser	FAILED	0.001 s
	Step undefined		
2	When User opens the LMS Website URL "https://lms-frontend-phase2.herokuapp.com/login"	SKIPPED	0.000 s
3	Then User should see the Login page.	SKIPPED	0.000 s
4	When User clicks the Login button after entering valid username as "Ragavi" and password as "Password123!"	SKIPPED	0.000 s
5	Then user clicks the login button	SKIPPED	0.000 s
6	Then User should see the LMS Home page	SKIPPED	0.000 s