

Cucumber Report

Jul 20, 2021, 7:53:33 PM

Start : Jul 20, 7:52:29.278 PM

End : Jul 20, 7:53:31.275 PM

Duration : 1 m 1.997 s

Features

Scenarios

Steps

PASSED - 1

FAILED - 1

SKIPPED - 0

PASSED - 4

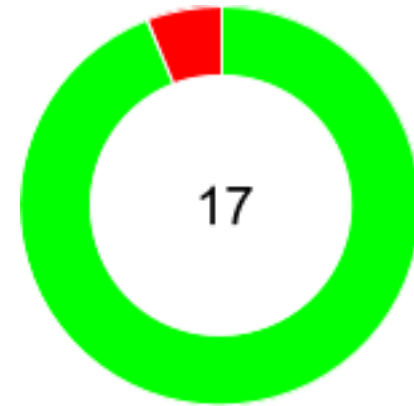
FAILED - 1

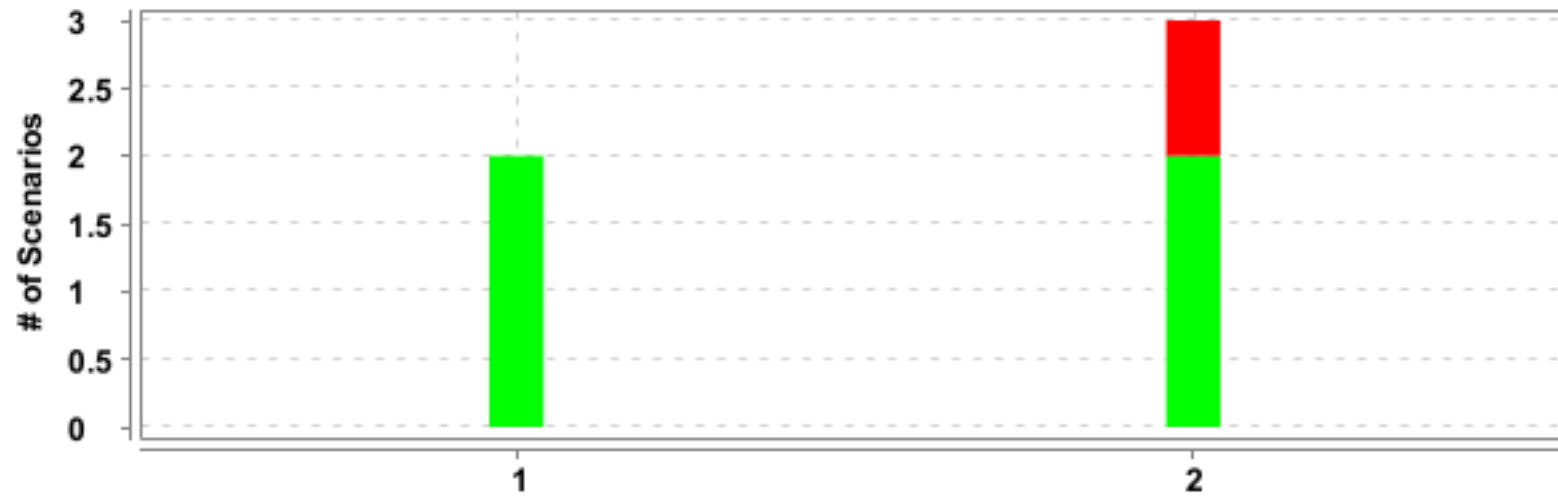
SKIPPED - 0

PASSED - 16

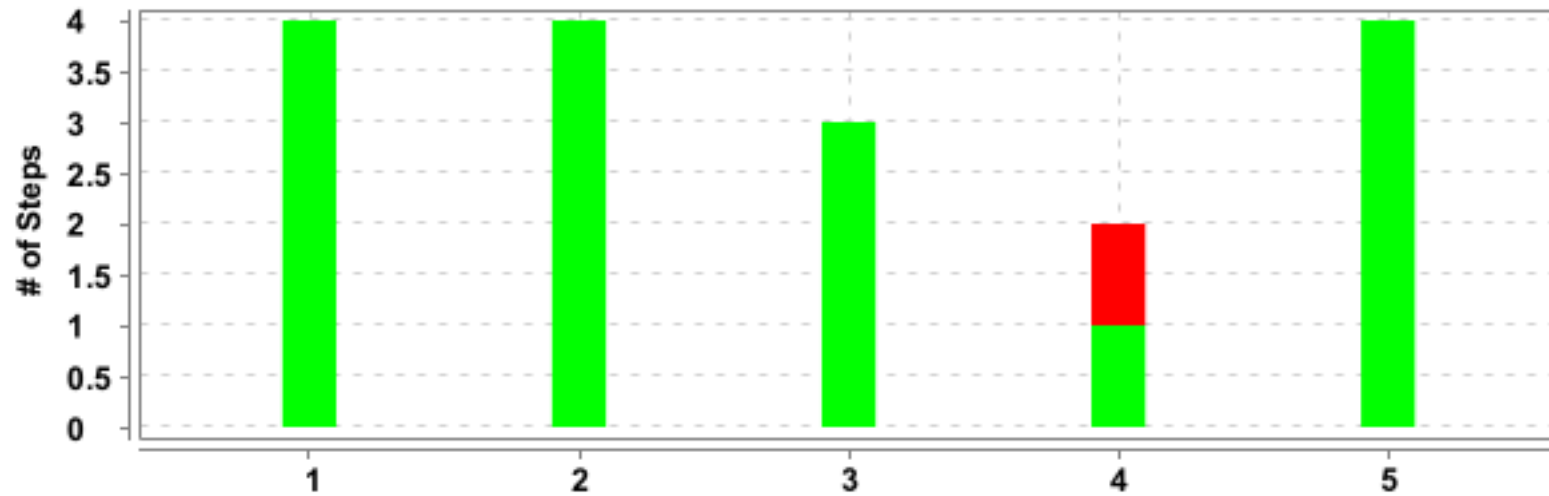
FAILED - 1

SKIPPED - 0







#	Feature Name	T	P	F	S	Duration
1	Account Page Feature	2	2	0	0	28.177 s
2	Login page feature	3	2	1	0	33.770 s

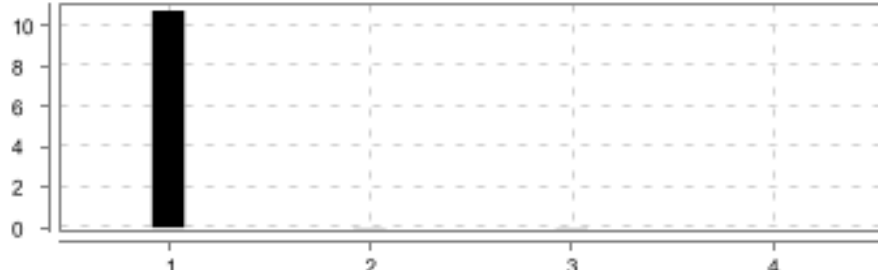



#	Feature Name	Scenario Name	T	P	F	S	Duration
1	<u>Account Page Feature</u>	<u>Accounts page title</u>	4	4	0	0	16.018 s
2	<u>Account Page Feature</u>	<u>Accounts section count</u>	4	4	0	0	12.105 s
3	<u>Login page feature</u>	<u>Login page title</u>	3	3	0	0	11.261 s
4	<u>Login page feature</u>	<u>Forgot Password link</u>	2	1	1	0	10.505 s
5	<u>Login page feature</u>	<u>Login with correct credentials</u>	4	4	0	0	11.955 s

(F)- Account Page Feature

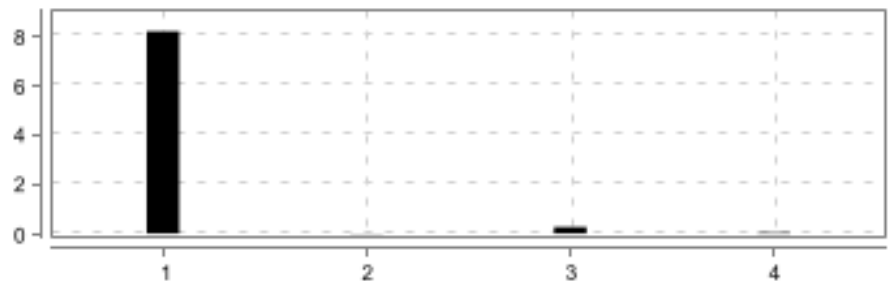

PASSED	DURATION - 28.177 s	Scenarios		Steps	
/ 7:52:29.278 PM // 7:52:57.455 PM /		Total - 2		Total - 8	
		Pass - 2		Pass - 8	
		Fail - 0		Fail - 0	
		Skip - 0		Skip - 0	

(S)- Accounts page title

<div><div>PASSED</div><div>DURATION - 16.018 s</div></div>			<div>Steps</div> <div>Total - 4</div> <div>Pass - 4</div> <div>Fail - 0</div> <div>Skip - 0</div>	
/ 7:52:29.291 PM // 7:52:45.309 PM /				
Account Page Feature				
@accounts				


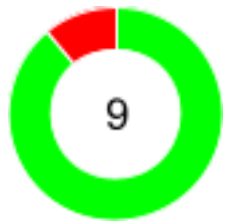
#	Step / Hook Details		Status	Duration
1	Given user has already logged in to application		PASSED	10.727 s
	username	password		
	dec2020secondbatch@gmail.com	Selenium@12345		
2	Given user is on Accounts page		PASSED	0.022 s
3	When user gets the title of the page		PASSED	0.024 s
4	Then page title should be "My account - My Store"		PASSED	0.007 s

(S)- Accounts section count

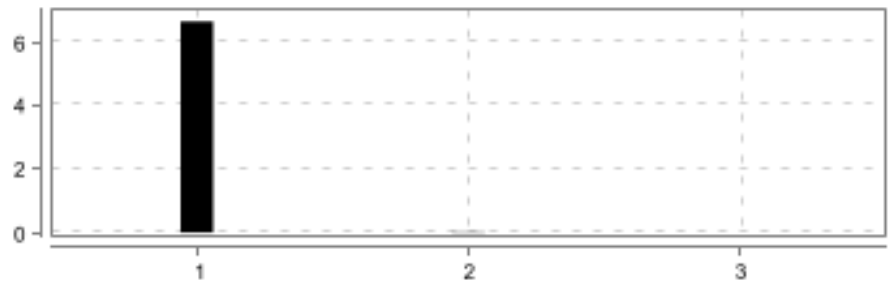

<div>PASSED</div>	<div>DURATION - 12.105 s</div>		<div>Steps</div> <div>Total - 4</div> <div>Pass - 4</div> <div>Fail - 0</div> <div>Skip - 0</div>	
/ 7:52:45.350 PM // 7:52:57.455 PM /				
Account Page Feature				
@accounts				

#	Step / Hook Details	Status	Duration	
1	Given user has already logged in to application	PASSED	8.179 s	
	username			password
	dec2020secondbatch@gmail.com			Selenium@12345
2	Given user is on Accounts page	PASSED	0.018 s	
3	Then user gets accounts section	PASSED	0.261 s	
	ORDER HISTORY AND DETAILS			
	MY CREDIT SLIPS			
	MY ADDRESSES			
	MY PERSONAL INFORMATION			
	MY WISHLISTS			
	Home			
4	And accounts section count should be 6	PASSED	0.035 s	

(F)- Login page feature



<div>FAILED</div> <div>DURATION - 33.770 s</div>		<div>Scenarios</div> <div>Total - 3</div> <div>Pass - 2</div> <div>Fail - 1</div> <div>Skip - 0</div>	<div></div>	<div>Steps</div> <div>Total - 9</div> <div>Pass - 8</div> <div>Fail - 1</div> <div>Skip - 0</div>	<div></div>
/ 7:52:57.505 PM // 7:53:31.275 PM /					

(S)- Login page title

<div>PASSED</div> <div>DURATION - 11.261 s</div>		<div>Steps</div> <div>Total - 3</div> <div>Pass - 3</div> <div>Fail - 0</div> <div>Skip - 0</div>	
<div>/ 7:52:57.505 PM // 7:53:08.766 PM /</div>			
<div>Login page feature</div>			

#	Step / Hook Details	Status	Duration
1	Given user is on login page	PASSED	6.637 s
2	When user gets the title of the page	PASSED	0.019 s
3	Then page title should be "Login - My Store"	PASSED	0.001 s

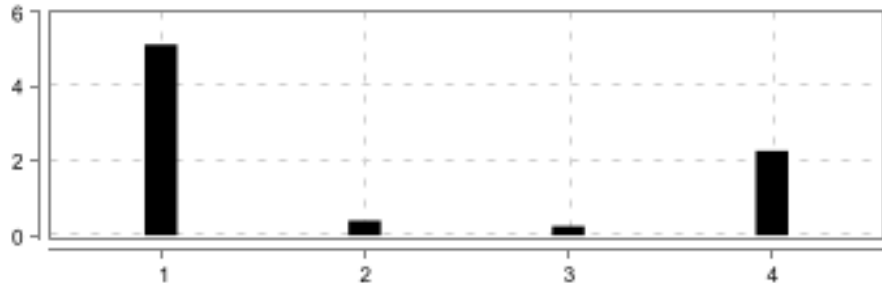

(S)- Forgot Password link

<div>FAILED</div> <div>DURATION - 10.505 s</div>		<div></div>	<div>Steps</div> <div>Total - 2</div> <div>Pass - 1</div> <div>Fail - 1</div> <div>Skip - 0</div>	<div></div>
<div>/ 7:53:08.797 PM // 7:53:19.302 PM /</div>				
<div>Login page feature</div>				

#	Step / Hook Details	Status	Duration
1	Given user is on login page	PASSED	5.631 s
2	Then forgot your password link should be displayed	FAILED	0.116 s
org.openqa.selenium.NoSuchElementException: no such element: Unable to locate element: {"method":"link text","selector":"Forgot your password?111"} (Session info: chrome=91.0.4472.164) For documentation on this error, please visit: https://www.seleniumhq.org/exceptions/no_such_element.html Build info: version: '3.141.59', revision: 'e82be7d358', time: '2018-11-14T08:17:03' System info: host: 'DESKTOP-8QE7H4N', ip: '192.168.0.104', os.name: 'Windows 10', os.arch: 'amd64', os.version: '10.0', java.version: '11.0.11' Driver info: org.openqa.selenium.chrome.ChromeDriver Capabilities {acceptInsecureCerts: false, browserName: chrome, browserVersion: 91.0.4472.164, chrome: {chromedriverVersion: 91.0.4472.101 (af52a90bf870..., userDataDir: C:\Users\kassar\AppData\Loca...}, goog:chromeOptions: {debuggerAddress: localhost:59707}, javascriptEnabled: true, networkConnectionEnabled: false, pageLoadStrategy: normal, platform: WINDOWS, platformName: WINDOWS, proxy: Proxy(), setWindowRect: true, strictFileInteractability: false, timeouts: {implicit: 0, pageLoad: 300000, script: 30000}, unhandledPromptBehavior: dismiss and notify, webauthn:extension:largeBlob: true, webauthn:virtualAuthenticators: true} Session ID: c13fb042bc1b7d05cd9d77c1b4e4b810 *** Element info: {Using=link text, value=Forgot your password?111}			

#	Step / Hook Details	Status	Duration
	<pre> at java.base/jdk.internal.reflect.NativeConstructorAccessorImpl.newInstance0(Native Method) at java.base/jdk.internal.reflect.NativeConstructorAccessorImpl.newInstance(NativeConstructorAccessorImpl.java:62) at java.base/jdk.internal.reflect.DelegatingConstructorAccessorImpl.newInstance(DelegatingConstructorAccessorImpl.java:45) at java.base/java.lang.reflect.Constructor.newInstance(Constructor.java:490) at org.openqa.selenium.remote.http.W3CHttpResponseCodec.createException(W3CHttpResponseCodec.java:187) at org.openqa.selenium.remote.http.W3CHttpResponseCodec.decode(W3CHttpResponseCodec.java:122) at org.openqa.selenium.remote.http.W3CHttpResponseCodec.decode(W3CHttpResponseCodec.java:49) at org.openqa.selenium.remote.HttpCommandExecutor.execute(HttpCommandExecutor.java:158) at org.openqa.selenium.remote.service.DriverCommandExecutor.execute(DriverCommandExecutor.java:83) at org.openqa.selenium.remote.RemoteWebDriver.execute(RemoteWebDriver.java:552) at org.openqa.selenium.remote.RemoteWebDriver.findElement(RemoteWebDriver.java:323) at org.openqa.selenium.remote.RemoteWebDriver.findElementByLinkText(RemoteWebDriver.java:380) at org.openqa.selenium.By\$ByLinkText.findElement(By.java:220) at org.openqa.selenium.remote.RemoteWebDriver.findElement(RemoteWebDriver.java:315) at com.pages.LoginPage.isForgotPwdLinkExist(LoginPage.java:26) at stepdefinitions.LoginPageSteps.forgot_your_password_link_should_be_displayed(LoginPageSteps.java:35) at ?.forgot your password link should be displayed(file:///C:/Users/kasar/SeleniumWorkSpace/CucumberPOM/src/test/resources/appfeatures/LoginPage.feature:10) * Not displayable characters are replaced by '?'. </pre>		
	AFTER - apphooks.ApplicationHooks.tearDown(io.cucumber.java.Scenario)	PASSED	0.606 s
	Forgot_Password_link		
			

(S)- Login with correct credentials

PASSED		DURATION - 11.955 s			Steps Total - 4 Pass - 4 Fail - 0 Skip - 0		
/ 7:53:19.320 PM // 7:53:31.275 PM /							
Login page feature							

#	Step / Hook Details	Status	Duration
1	Given user is on login page	PASSED	5.130 s
2	When user enters username "dec2020secondbatch@gmail.com"	PASSED	0.396 s
3	And user enters password "Selenium@12345"	PASSED	0.250 s
4	And user clicks on Login button	PASSED	2.272 s

(Step) AFTER - apphooks.
ApplicationHooks.tearDown(io.cucumber.
java.Scenario)

[\(S\) Forgot Password link](#)

[\(F\) Login page feature](#)

The screenshot shows a web application interface. At the top, a dark header features a woman's image, a 'SALE 70% OFF ALL PRODUCTS' banner, and a 'GET SAVINGS NOW' button. Below this, a dark navigation bar contains a phone icon, the text 'Call us now 0123-456-789', and links for 'Contact us' and 'Sign in'. The main content area has a white background. It starts with a logo 'Your Logo a new experience', a search bar with a magnifying glass icon, and a shopping cart icon labeled 'Cart (empty)'. Below these are three tabs: 'WOMEN', 'DRESSES', and 'T-SHIRTS'. A breadcrumb trail shows a home icon followed by 'Authentication'. The 'AUTHENTICATION' section is divided into two columns. The left column, titled 'CREATE AN ACCOUNT', prompts the user to enter their email address to create an account, with a text input field and an orange 'Create an account' button. The right column, titled 'ALREADY REGISTERED?', prompts the user to enter their email address and password, with two text input fields and a green 'Forgot your password?' link.

Call us now 0123-456-789

Contact us Sign in

Your Logo
a new experience

Search

Cart (empty)

WOMEN DRESSES T-SHIRTS

Authentication

AUTHENTICATION

CREATE AN ACCOUNT

Please enter your email address to create an account.

Email address

Create an account

ALREADY REGISTERED?

Email address

Password

[Forgot your password?](#)