
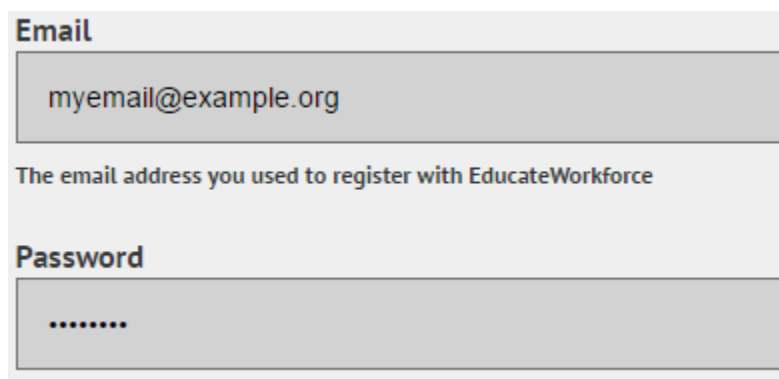


Instructions to login into ThinSchool education portal


1. Type <https://ts.educateworkforce.com/> in your browser

Note: If the URL of ThinSchool website shows <https://courses.educateworkforce.com/> please change it to <https://ts.educateworkforce.com/>

2. Click on  (top right of page)
3. Enter your **Email**, and **Password**



The login form consists of two main sections. The first section is labeled 'Email' and contains a text input field with the placeholder text 'myemail@example.org'. Below the input field is a label that reads 'The email address you used to register with EducateWorkforce'. The second section is labeled 'Password' and contains a text input field with masked characters represented by dots.

4. Click on 
5. On successful login, you should be able to see your course(s) under 'Current Courses'

Note: If you are facing trouble while logging in, or if you don't see any courses under 'Current Courses', please inform instructor

6. Click on  to navigate course home page.