



Apple Open

834K

Apple High

845K

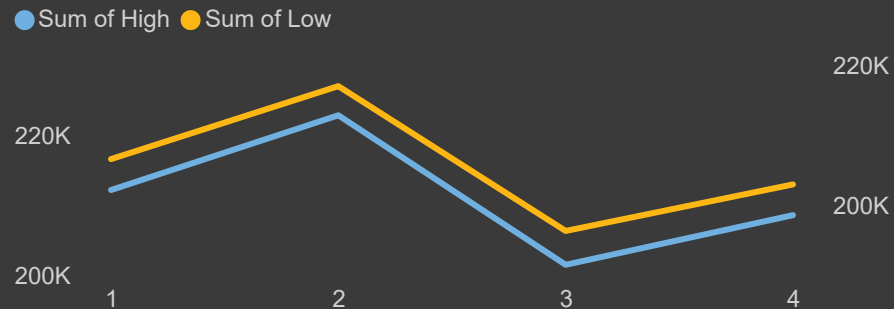
Apple Low

823K

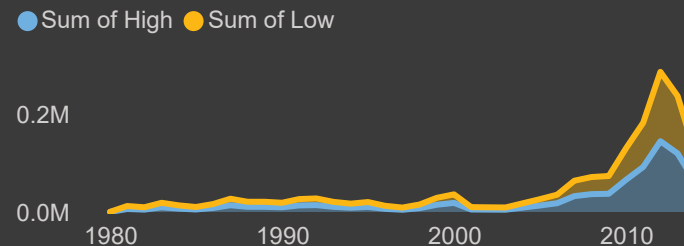
Apple Close

834K

Sum of High and Sum of Low by Quater



Sum of High and Sum of Low by Year



Date



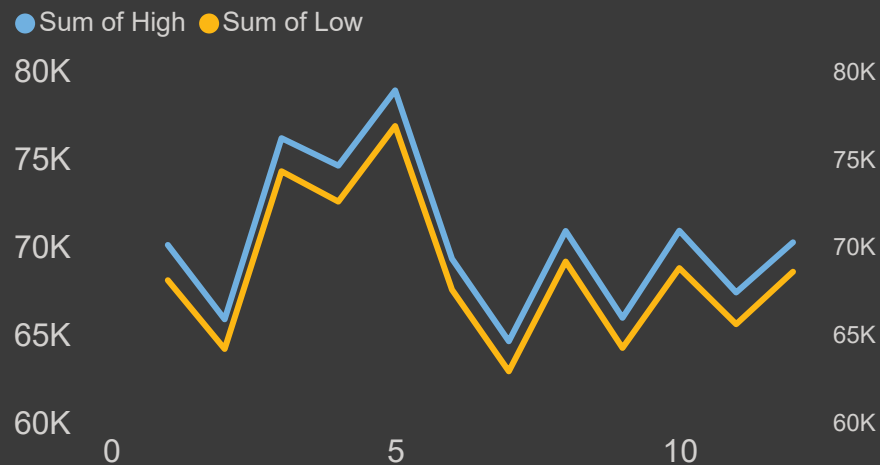
12/25/1980



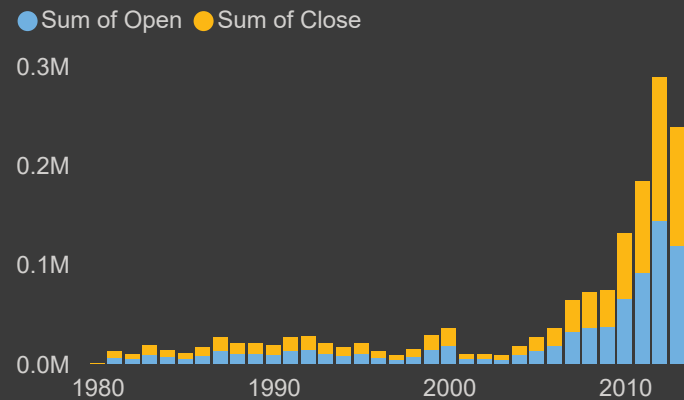
7/8/2014



Sum of High and Sum of Low by Month



Sum of Open and Sum of Close by Year



Year	Sum of High	Sum of Open	Sum of Close	S
1980	141.25	141.00	140.75	
1981	6,166.91	6,145.36	6,126.41	
1982	4,911.41	4,842.35	4,843.11	
1983	9,670.77	9,456.26	9,455.54	
1984	6,930.62	6,798.10	6,780.88	
1985	5,210.58	5,155.84	5,109.32	
1986	8,333.44	8,194.01	8,212.55	
1987	13,924.22	13,617.14	13,634.05	
1988	10,673.15	10,513.64	10,509.34	
1989	10,659.66	10,486.98	10,497.96	
1990	9,669.53	9,488.01	9,503.17	
1991	13,516.66	13,270.24	13,281.12	
Total	844,962.97	834,342.32	833,963.96	