

Credit Card Transaction Report

Revenue

57M

Total Interest

8.0M

Total Amt

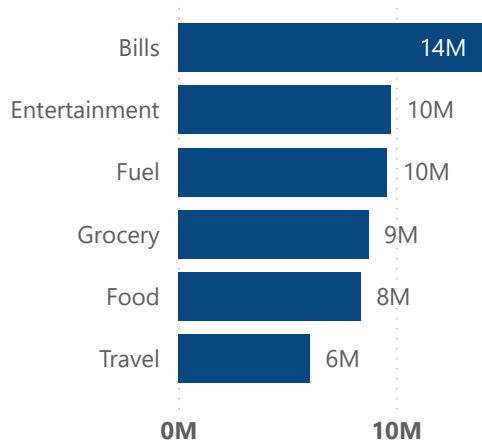
46M

Count

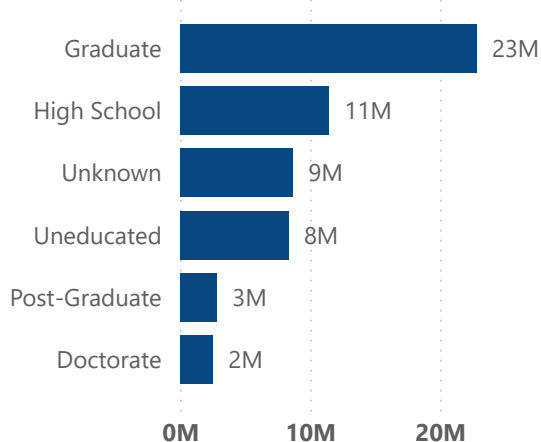
0.7M

card_category	Sum of Revenue	Sum of credit_limit	Sum of total_trans_amt	Sum of interest_e
Silver	5659109	1,52,22,276.00	4647596	8,21,92
Platinum	1135608	11,02,494.00	953314	1,61,62
Gold	2533682	42,05,985.00	2091362	3,84,79
Blue	47188612	6,84,25,621.00	37840749	66,14,17
Total	56517011	8,89,56,376.00	45533021	79,82,47

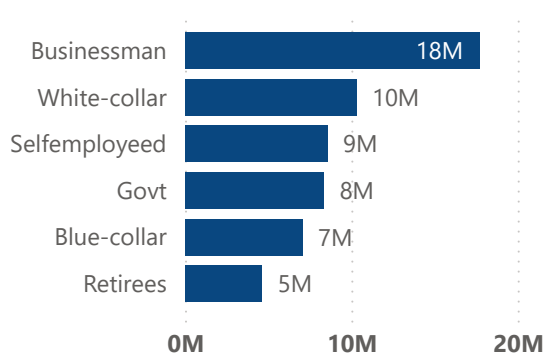
Revenue by exp_type



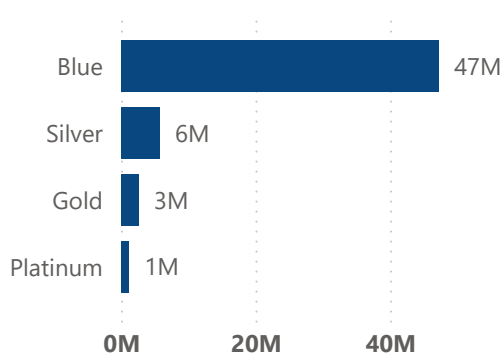
Revenue by education_level



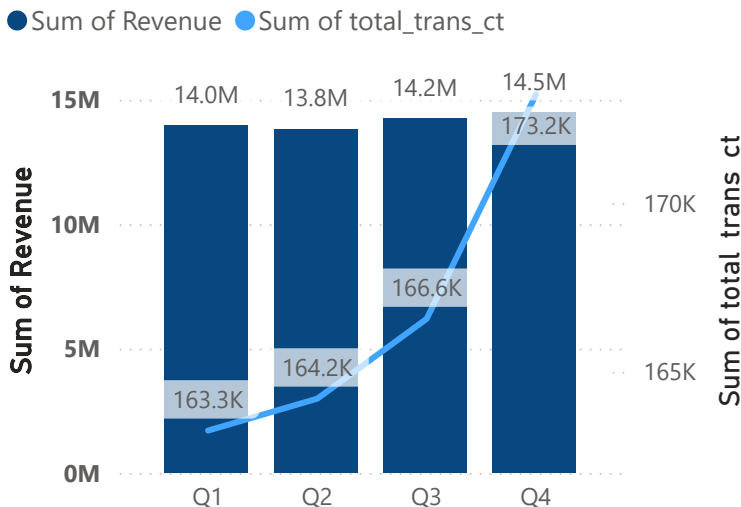
Revenue by customer_job



Revenue by Card Category



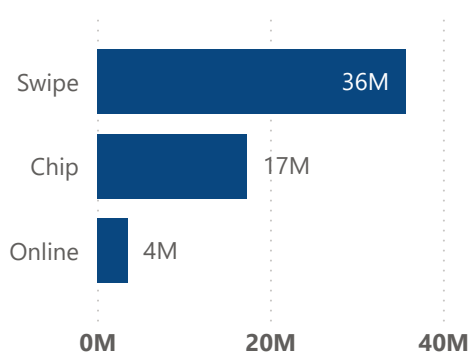
QTR Revenue and Total Trans Count



week_start_date

All

Revenue by Expenditure Type



Credit Card Customer Report

Revenue

57M

Total Interest

8.0M

Income

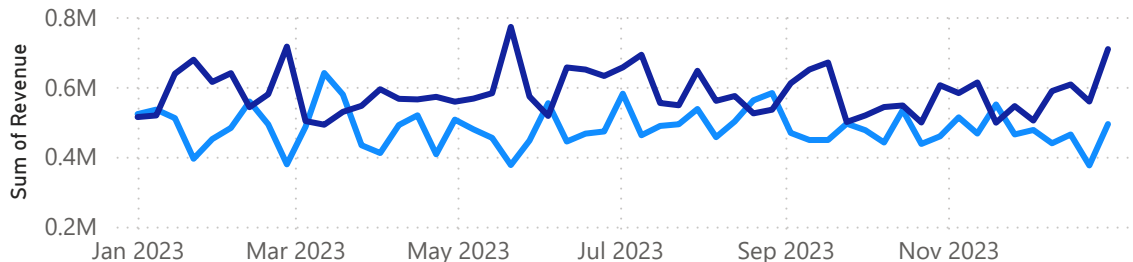
588M

CSS

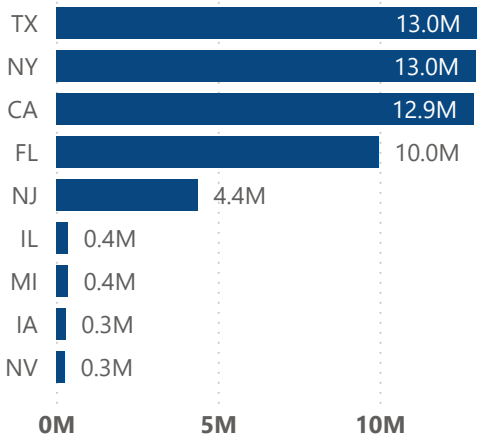
3.19

Revenue by Week


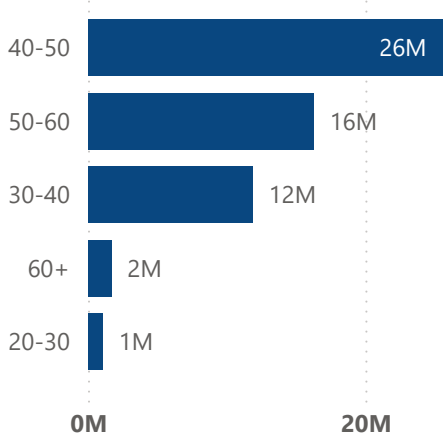
gender ● F ● M



Revenue by State



Revenue by Age Group



week_start_date

All

M

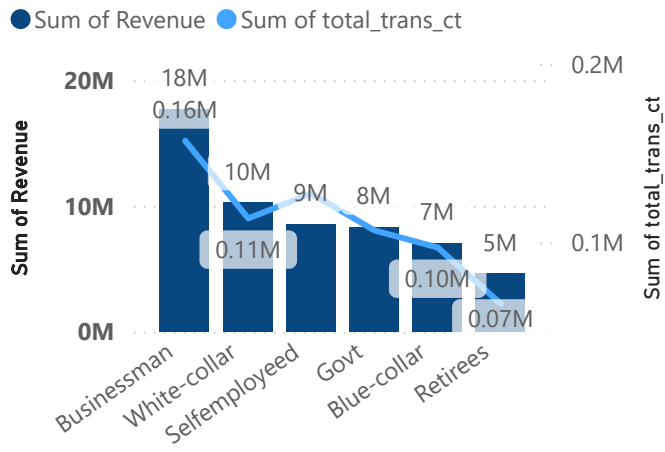
31M

F

26M

week_num2	Previous_Week_Revenue	Current_Week_Revenue	wow_revenue	Sum of annual_fees
53	933134	1201601	28.8%	51495
52	1070439	933134	-12.8%	46750
51	1026549	1070439	4.3%	53425
50	980152	1026549	4.7%	56470
49	1008777	980152	-2.8%	54535
48	1047120	1008777	-3.7%	57410
47	1078915	1047120	-2.9%	54340
46	1094927	1078915	-1.5%	56735

QTR Revenue and Total Trans Count



delinquent_acc	%GT Count of delinquent_acc
0	93.94%
1	6.06%
Total	100.00%

activation_30_days	Count of activation_30_days
0	42.54%
1	57.46%
Total	100.00%