

Revenue

Revenue
984,813,463

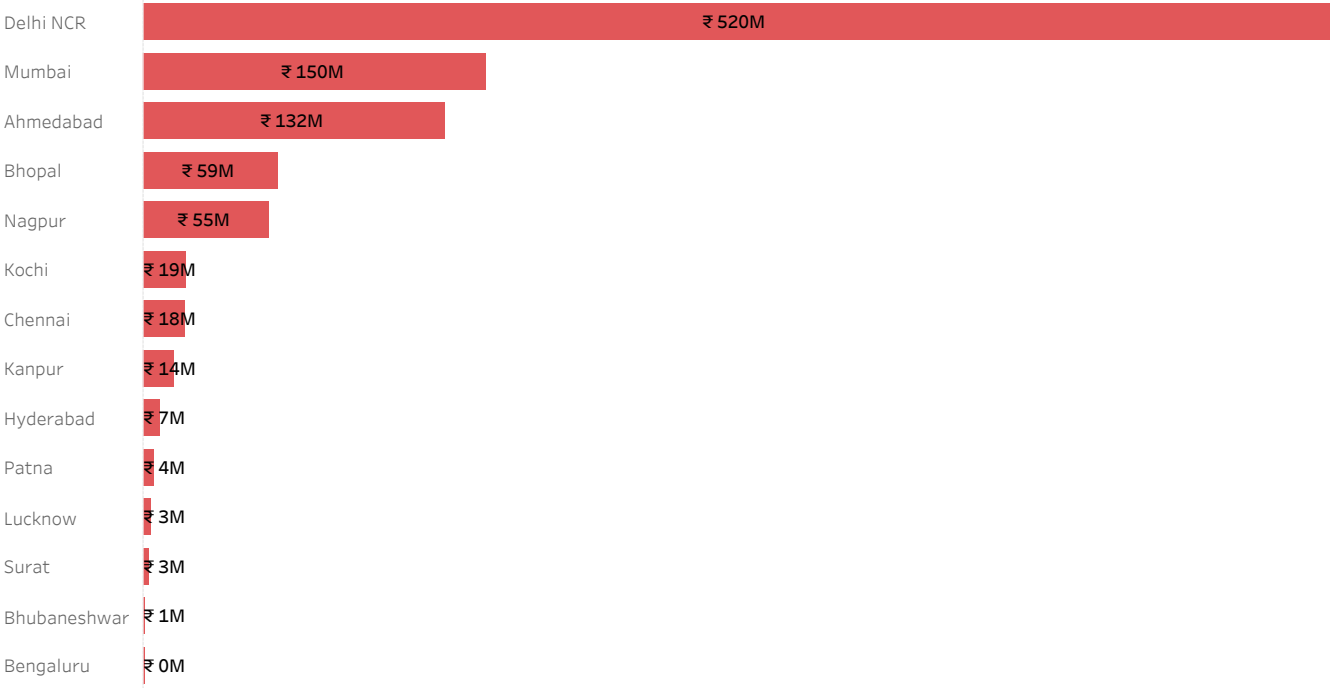
Sum of Sales Amount.

Quantity

Quantity
24,29,282

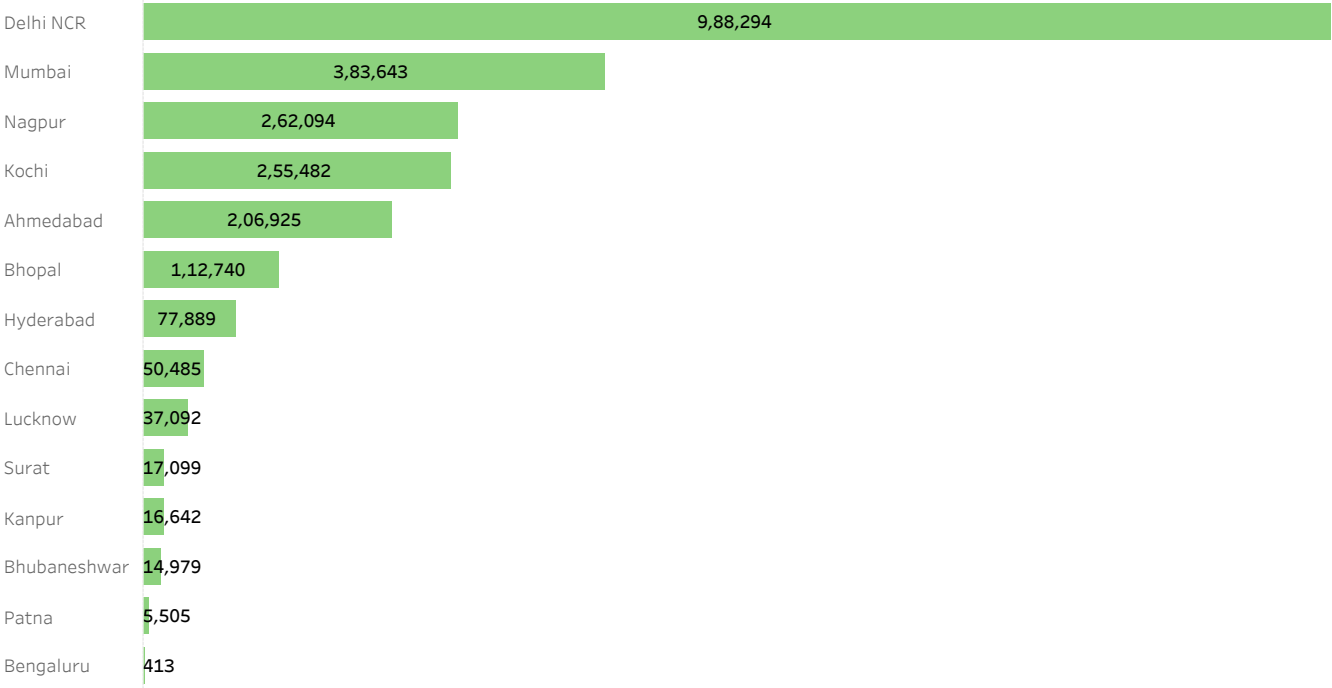
Sum of Sales Qty.

Revenue By Market



Sum of Sales Amount for each Markets Name. The marks are labelled by sum of Sales Amount.

Sales quantity by Market




Sum of Sales Qty for each Markets Name. The marks are labelled by sum of Sales Qty.

Top 5 Customers

Electricalsara Stores	₹ 413M
Electricalslytical	₹ 50M
Excel Stores	₹ 49M
Premium Stores	₹ 45M
Nixon	₹ 44M

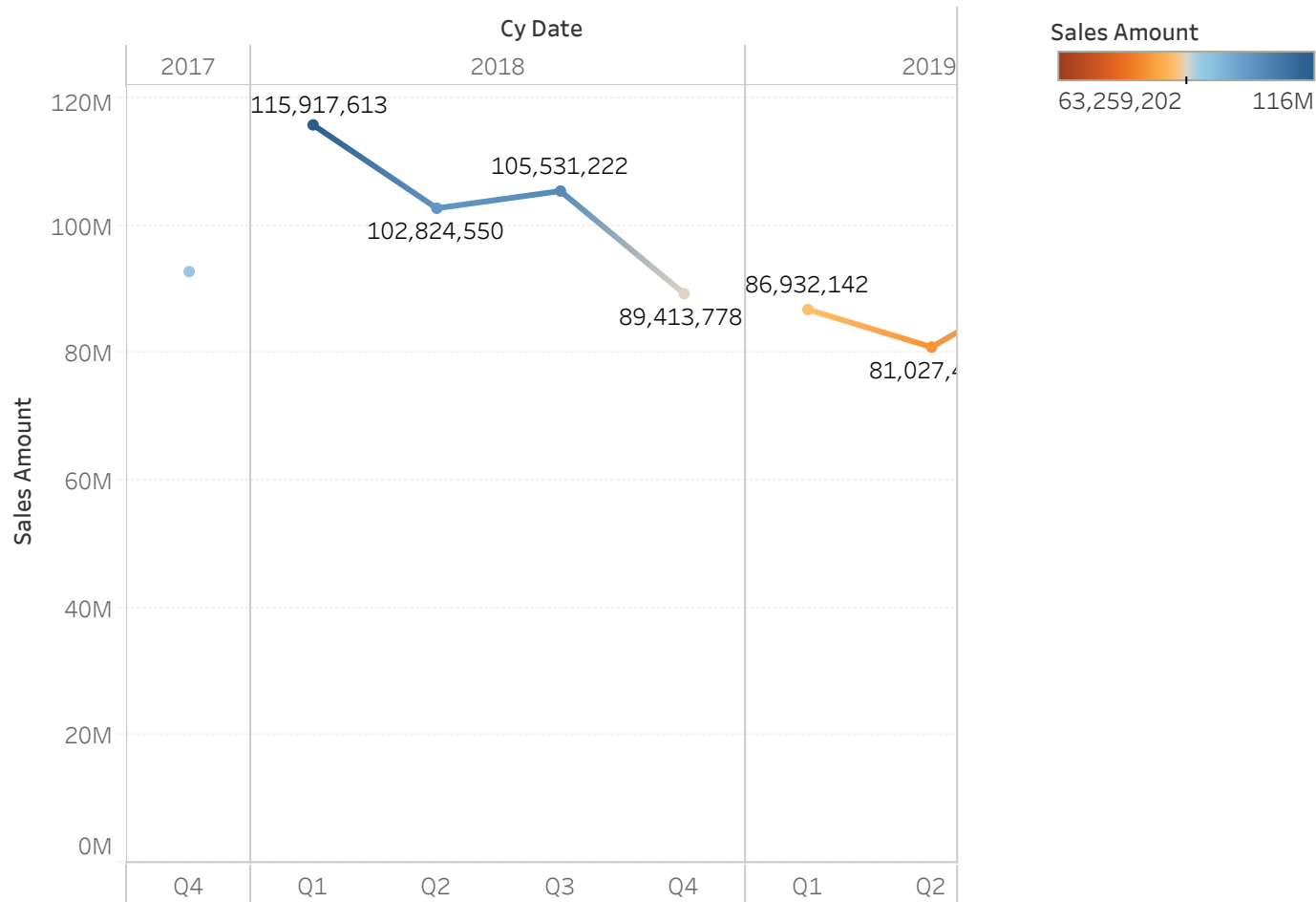
Sum of Sales Amount for each Custmer Name. The marks are labelled by sum of Sales Amount.The view is filtered on Custmer Name, which has multiple members selected.

Top 5 Products



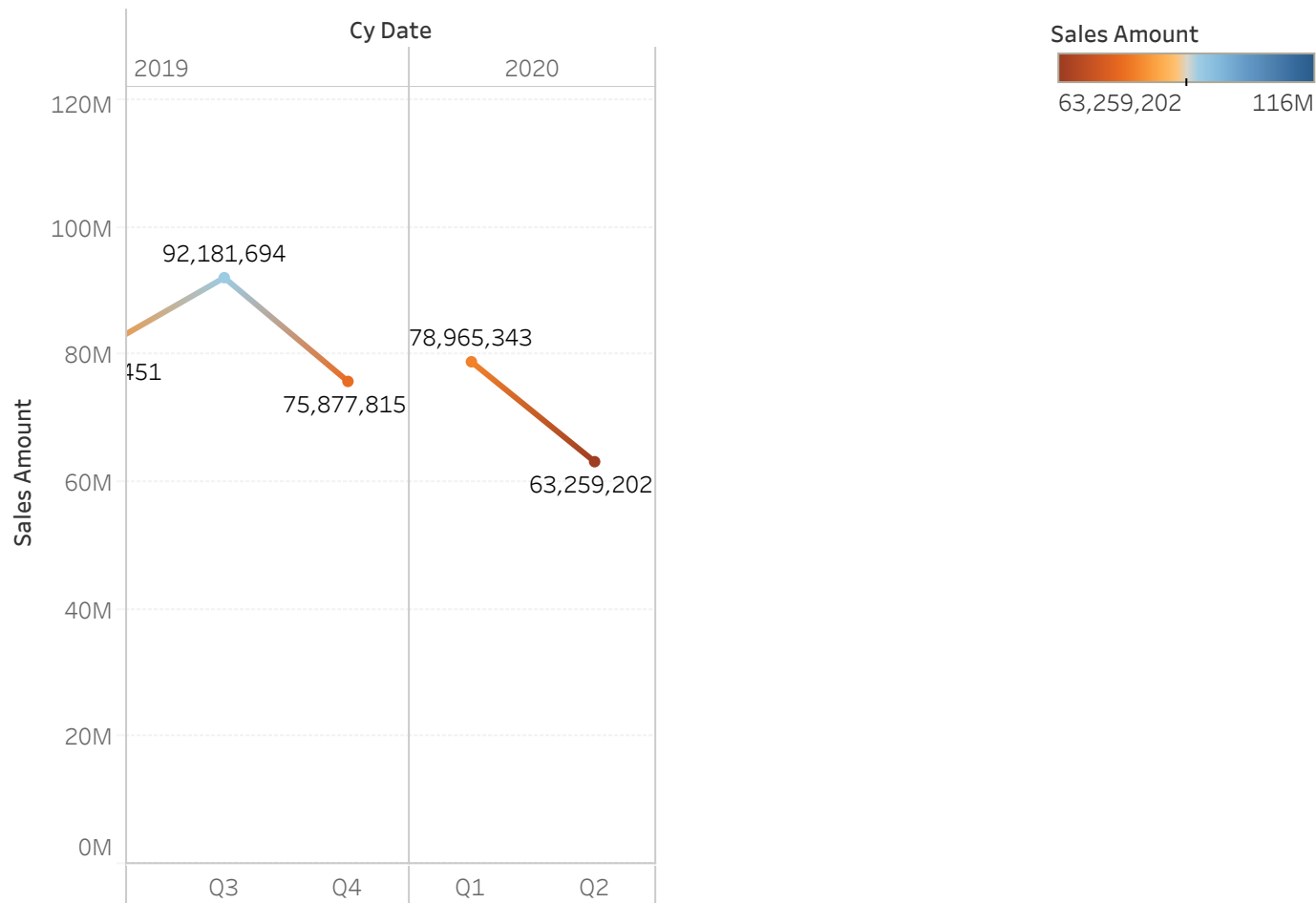
Sum of Sales Amount for each Product Code (Products). The marks are labelled by sum of Sales Amount. The view is filtered on Product Code (Products), which has multiple members selected.

Revenue by year



The trend of sum of Sales Amount for Cy Date Quarter broken down by Cy Date Year. Colour shows sum of Sales Amount. The marks are labelled by sum of Sales Amount.

Revenue by year



The trend of sum of Sales Amount for Cy Date Quarter broken down by Cy Date Year. Colour shows sum of Sales Amount. The marks are labelled by sum of Sales Amount.

Year

2017 2018 2019 2020

Blank broken down by Date Year.

Month

Jan	Feb	Mar	Apr	May	Jun	Jul	Aug	Sep	Oct	Nov
-----	-----	-----	-----	-----	-----	-----	-----	-----	-----	-----

Blank broken down by Date Month.

Month

Dec

Blank broken down by Date Month.

<div> <div>2017</div> <div>2018</div> <div>2019</div> <div>2020</div> </div>											
Jan	Feb	Mar	Apr	May	Jun	Jul	Aug	Sep	Oct	Nov	Dec

Revenue
984,813,463

Quantity
24,29,282

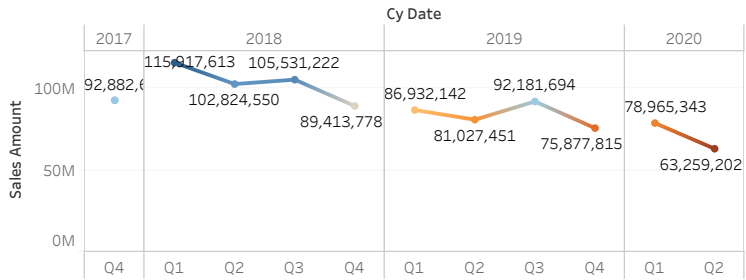
Revenue By Market

Delhi NCR	₹ 520M
Mumbai	₹ 150M
Ahmedabad	₹ 132M
Bhopal	₹ 59M
Nagpur	₹ 55M
Kochi	₹ 19M
Chennai	₹ 18M
Kanpur	₹ 14M
Hyderabad	₹ 7M
Patna	₹ 4M
Lucknow	₹ 3M
Surat	₹ 3M
Bhubaneshwar	₹ 1M
Bengaluru	₹ 0M

Sales quantity by Market

Delhi NCR	9,88,294
Mumbai	3,83,643
Nagpur	2,62,094
Kochi	2,55,482
Ahmedabad	2,06,925
Bhopal	1,12,740
Hyderabad	77,889
Chennai	50,485
Lucknow	37,092
Surat	17,099
Kanpur	16,642
Bhubaneshwar	14,979
Patna	5,505
Bengaluru	413

Revenue by year



Top 5 Customers

Electricalsara Stores	₹ 413M
Electricalslytical	₹ 50M
Excel Stores	₹ 49M
Premium Stores	₹ 45M
Nixon	₹ 44M

Top 5 Products

Prod040	₹ 24M
Prod159	₹ 18M
Prod065	₹ 16M
Prod018	₹ 16M
Prod053	₹ 15M