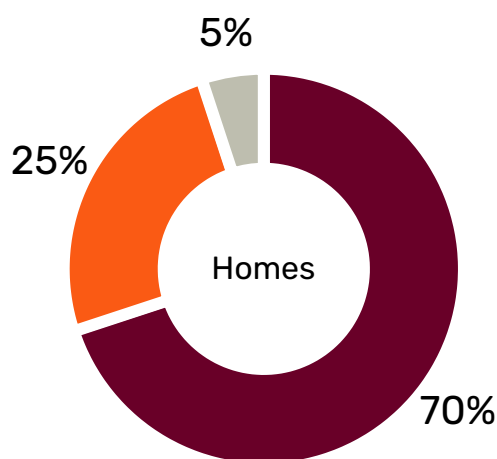
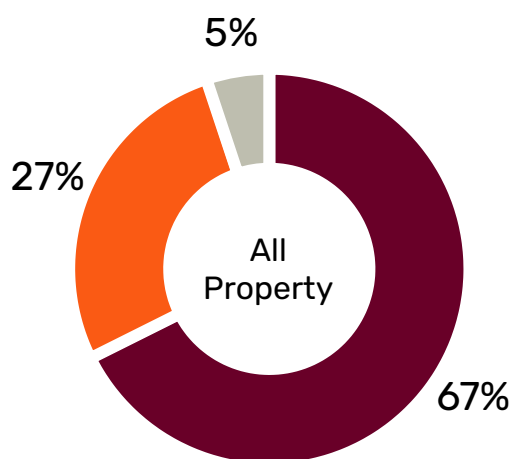




Property rights are a cornerstone of economic development and social justice. One fundamental way of understanding their strength is to ask people how secure they feel in these rights.

1 LEVELS OF INSECURITY

The percentage of the adult population that feels insecure in their property rights



Secure Insecure No Answer

2 WHO FEELS INSECURE

Insecurity by gender, population density, or tenure type


Renters

48%




Owners

8%




Rural

18%




Urban

35%




Men

25%



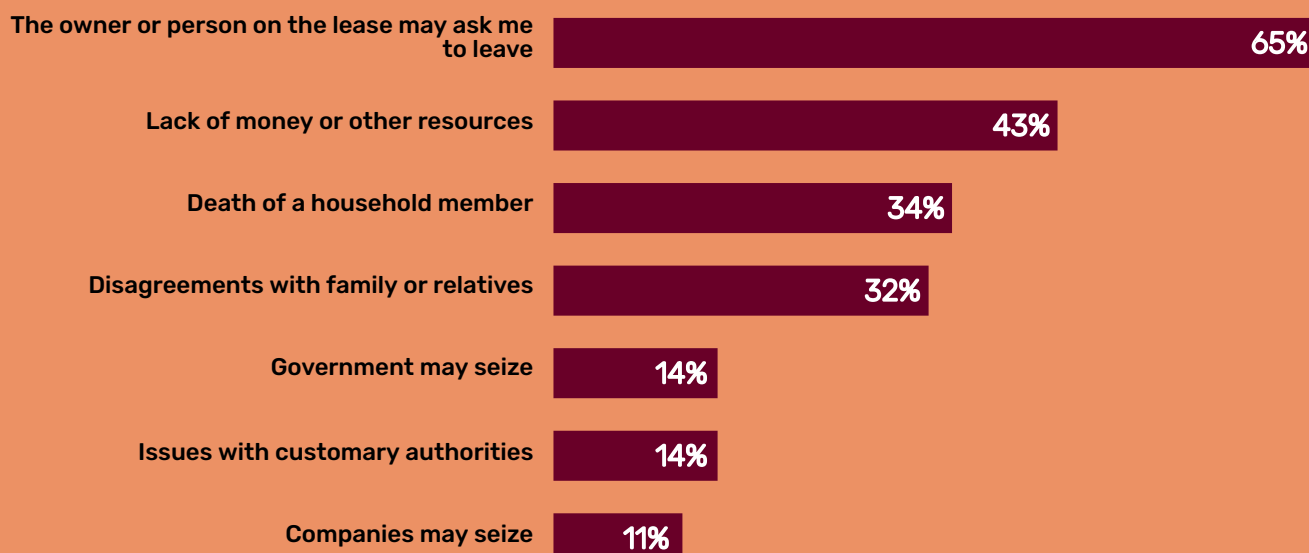

Women

25%

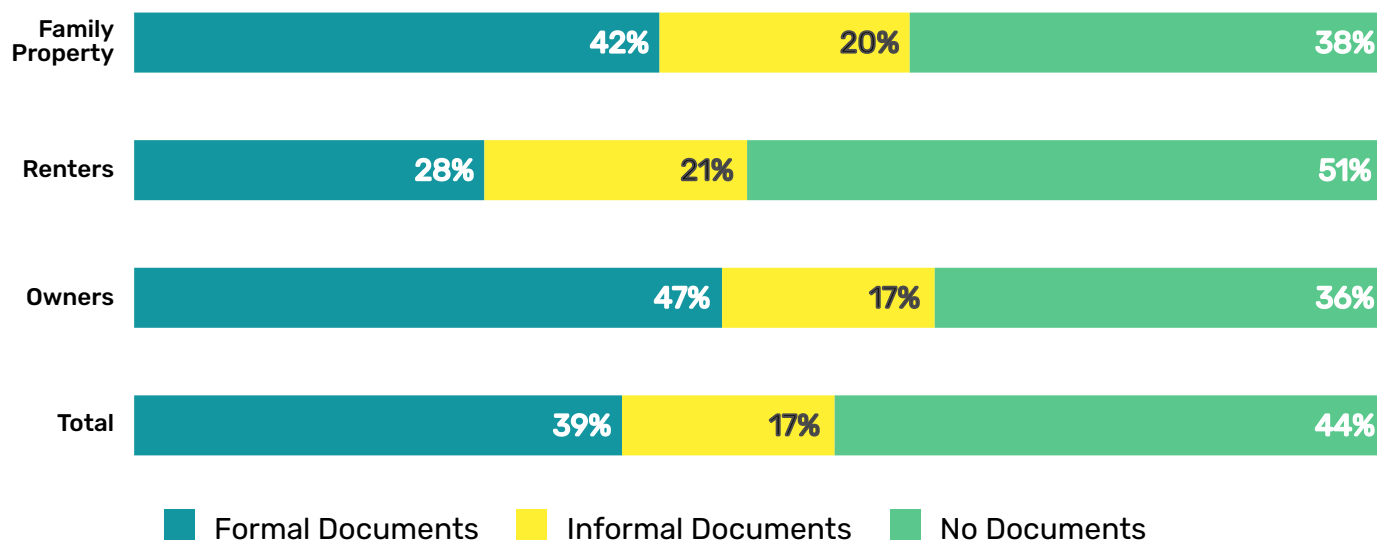


Insecure Secure No Answer

3 WHY PEOPLE FEEL INSECURE The reasons cited by those who feel insecure



4 DOCUMENTATION Types of property documentation held by people, broken down by tenure arrangements



Methodology A nationally representative sample of adults 18 years or older in in Zimbabwe were asked about their perceptions and experiences with property rights and tenure security. For the full list of which documents are considered as Formal Documents and Informal Documents in Zimbabwe please visit www.prindex.net/documentation

Prindex is a global survey measuring perceptions of land and property rights. By developing a deeper understanding of how they work in practice, Prindex is helping build a world where everyone feels secure in their right to their home and land.