

# Credit Card Transaction Report


Revenue  
55M

Total Interest  
8M

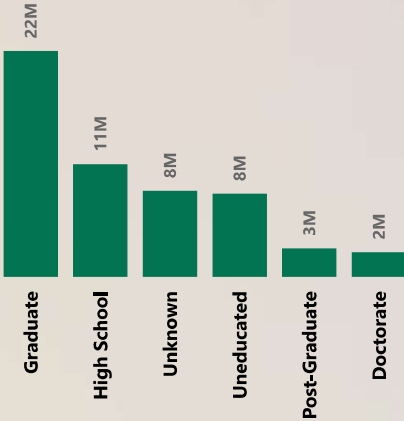
Transaction  
45M

Card Category	Revenue	Total Trans Amt	Interest Earne
Blue	46,139,397.74	36957875	6,495,887.7
Silver	5,586,332.28	4586746	812,081.2
Gold	2,454,072.16	2024078	373,784.1
Platinum	1,135,608.05	953314	161,629.0
Total	55,315,410.23	44522013	7,843,382.2

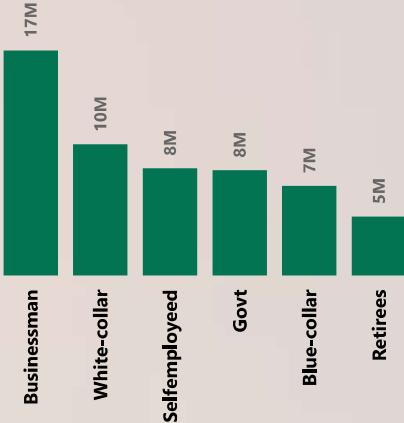
## Qtr Revenue and Transaction Count



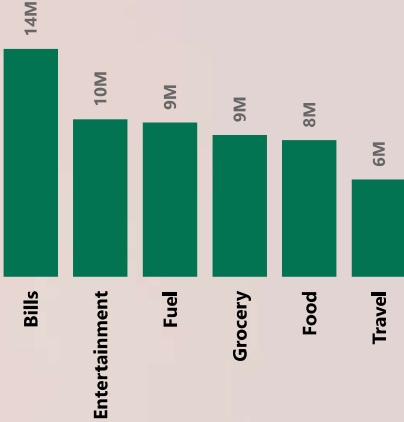
## Revenue by Education



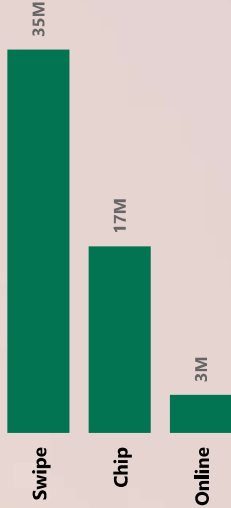
## Revenue by Job



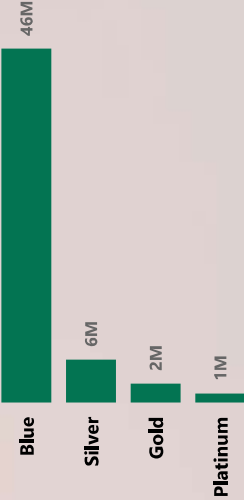
## Revenue by Expenditure Type



## Revenue by Use Chip



## Revenue by Card Type



Week\_Start\_Date

All

Q4

Q3

Q2

Q1

F

M

Silver

Platinum

Blue

High

Low

Mid

# Credit Card Customer Report

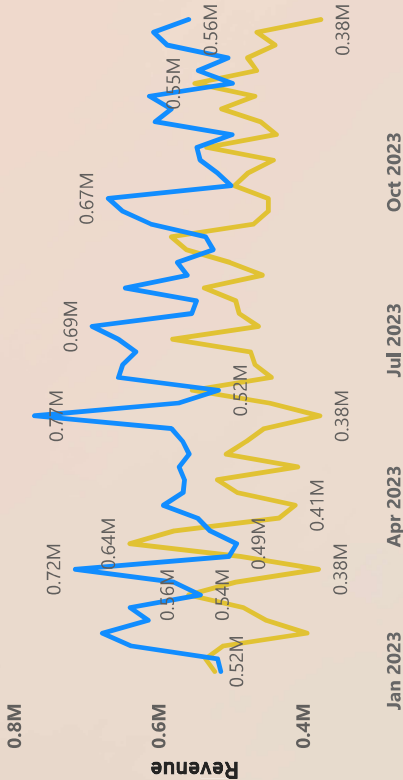
Avg. CSS  
3

Avg. Income  
57K

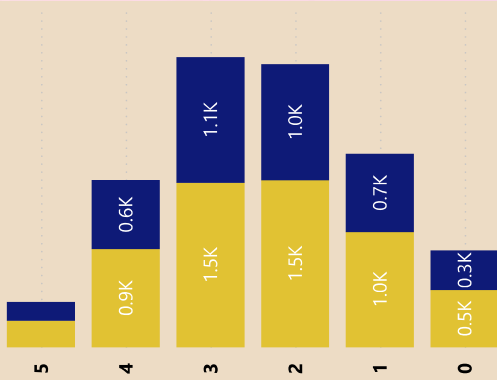
Avg. Age  
46

Avg. CCA  
96

Revenue by Week



Customer dependent



Week\_Start\_Date

All

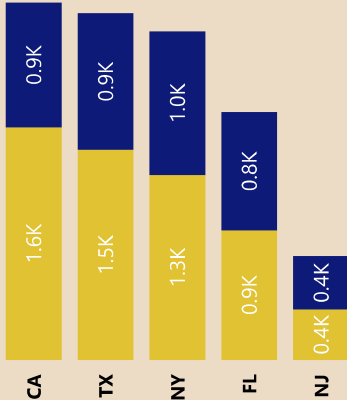
<

>

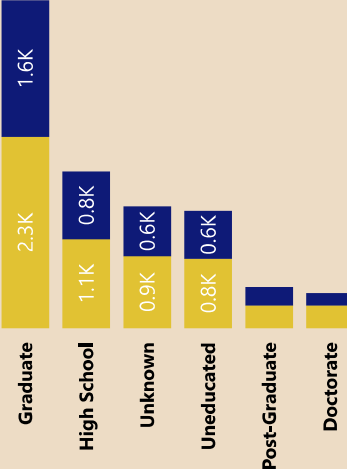
Customer\_Job Revenue Total Trans Amt Interest Earned

Customer_Job	Revenue	Total Trans Amt	Interest Earned
Businessman	17,387,832.31	14285412	2,539,390.31
White-collar	10,114,655.93	8221742	1,441,073.93
Selfemployed	8,261,757.81	6395026	1,119,741.81
Govt	8,111,701.37	6507875	1,160,016.37
Blue-collar	6,904,278.57	5488838	952,800.57
Retirees	4,535,184.24	3623120	630,359.24
Total	55,315,410.23	44522013	7,843,382.23

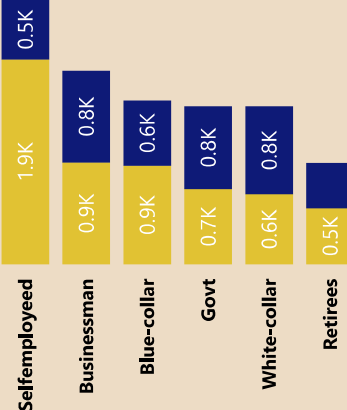
Customer From States



Customer Education



Customer Job



Revenue From States

