

blinkit

India's Last Minute App

FILTER PANEL

Outlet Location Ty...

All

Outlet Size

All

Item Type

All

\$1.2M

TOTAL SALES



\$141

AVG. SALES



8523

NO. OF ITEMS



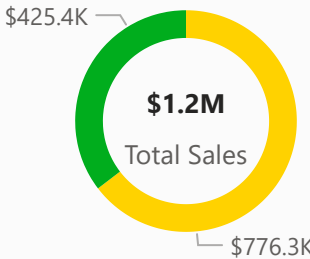
3.9

AVG. RATING



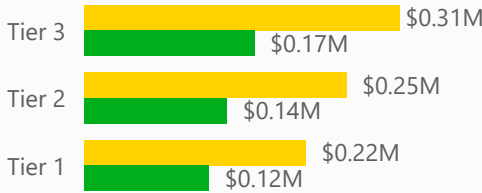
FAT CONTENT

Low Fat Regular

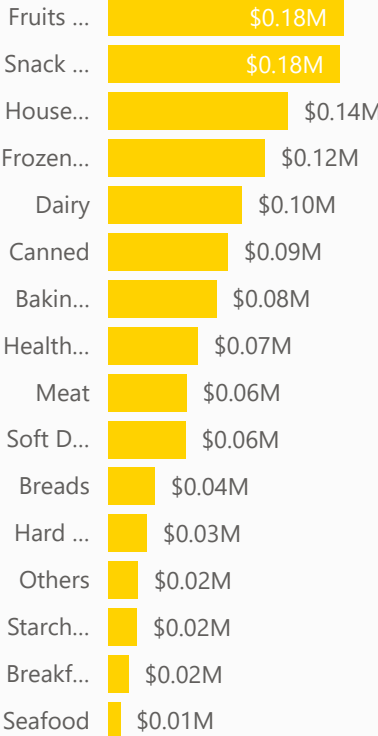


FAT BY OUTLET

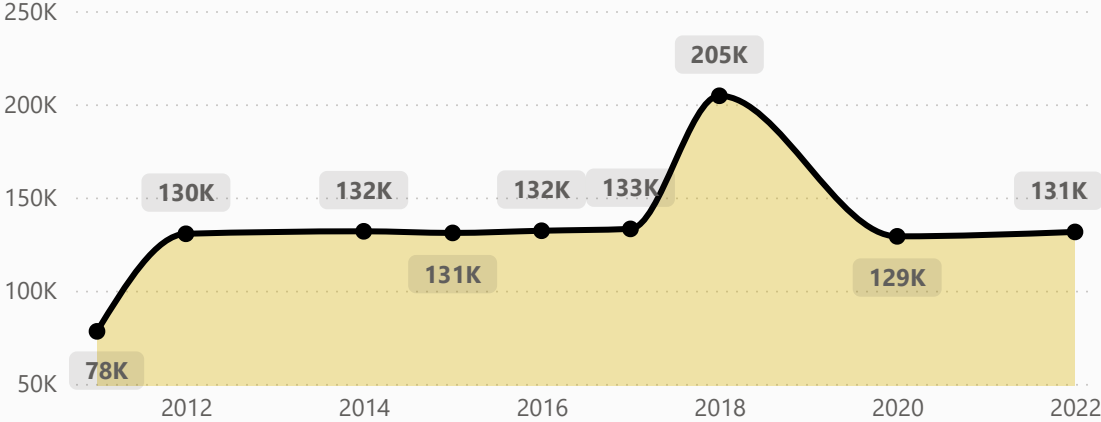
Low Fat Regular



ITEM TYPE

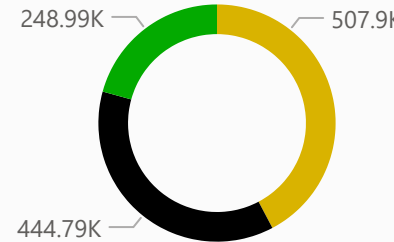


OUTLET ESTABLISHMENT

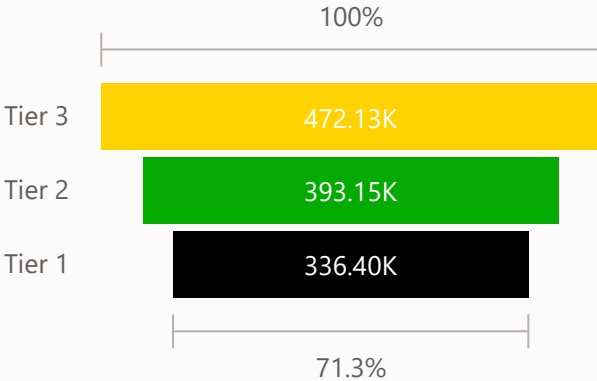


OUTLET SIZE

Medium Small High



OUTLET LOCATION TYPE



OUTLET TYPE

Outlet Type	Total Sales	No of item	Avg sales	Avg Rating	Item Visibility
Supermarket Type3	\$0.1M	935	\$140	3.9	54.80
Supermarket Type2	\$0.1M	928	\$142	3.9	56.62
Supermarket Type1	\$0.8M	5577	\$141	3.9	338.65
Grocery Store	\$0.2M	1083	\$140	3.9	113.57