

CONSTRUCTION DASHBOARD

Safety

Quality

Planning

Dashboard



TRB CONSTRUCTION
DREAMS TO REALITY



Risk And Safety Parameters



Launchpad

Month

Sep

Year

All

Total Manhours

686K

Total Inducted Person

1225

Total Safety Violations

47

Total First Aid Cases

3

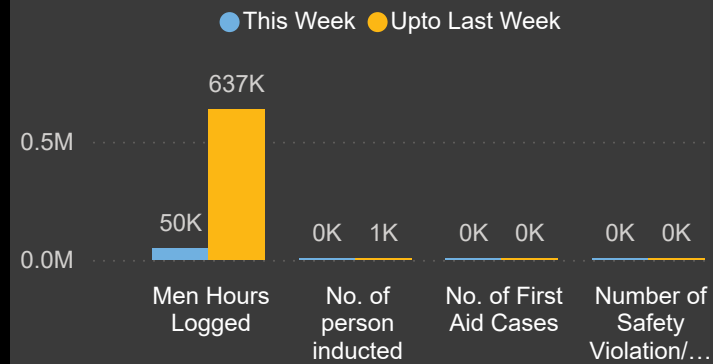
Max Risk Score

25

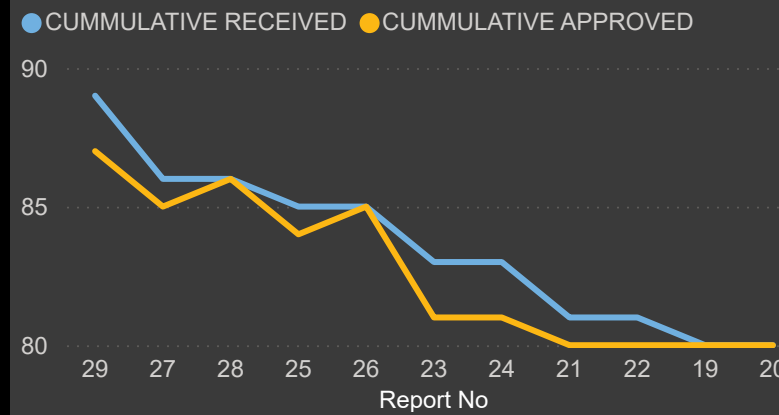
Highest Risk Contractor

AA

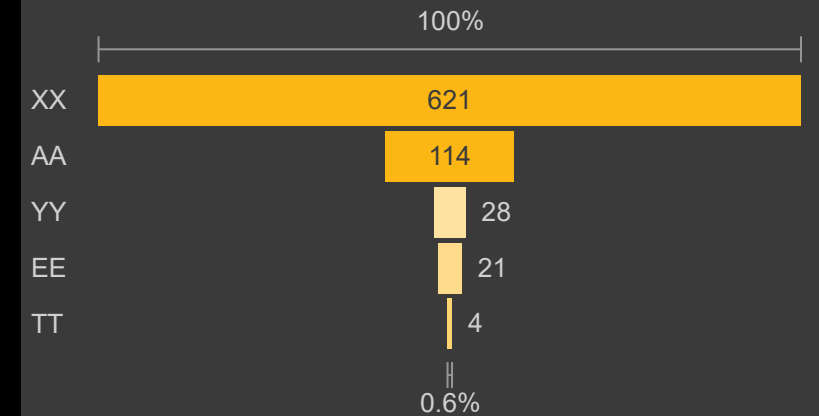
This Week and Upto Last Week by Description




Cum Trend of Risk against Report No



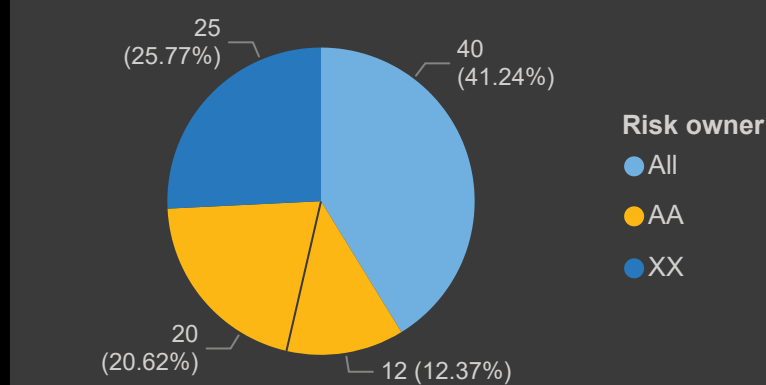
Contractors Against Non Compliance



Safety Obs by Gleeds



Risk Score by Risk owner and Risk Category



Risk Category	Risk owner	Impact	Risk Description
Construction	AA	3	Fireproof painting for colum levels
Construction	All	4	Main Building - Deck slab c
Construction	All	4	Main Building - Deck slab c
Construction	XX	5	Main Building - Grid 4 to 8 - Deck sheet fixing
Procurement	AA	5	Procurement - Façade work
Total		21	



Quality Parameter



Launchpad

Month

Oct

Year

2021

Week-month

1

3

Total NonConformance Raised

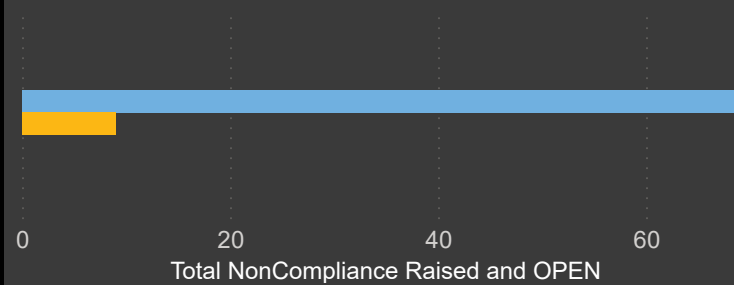
69

Pending Work-method

127

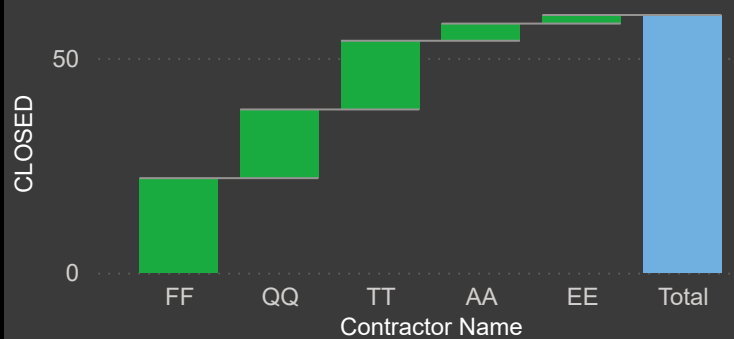
Total NonCompliance Raised Vs Open

Total NonCompliance Raised OPEN



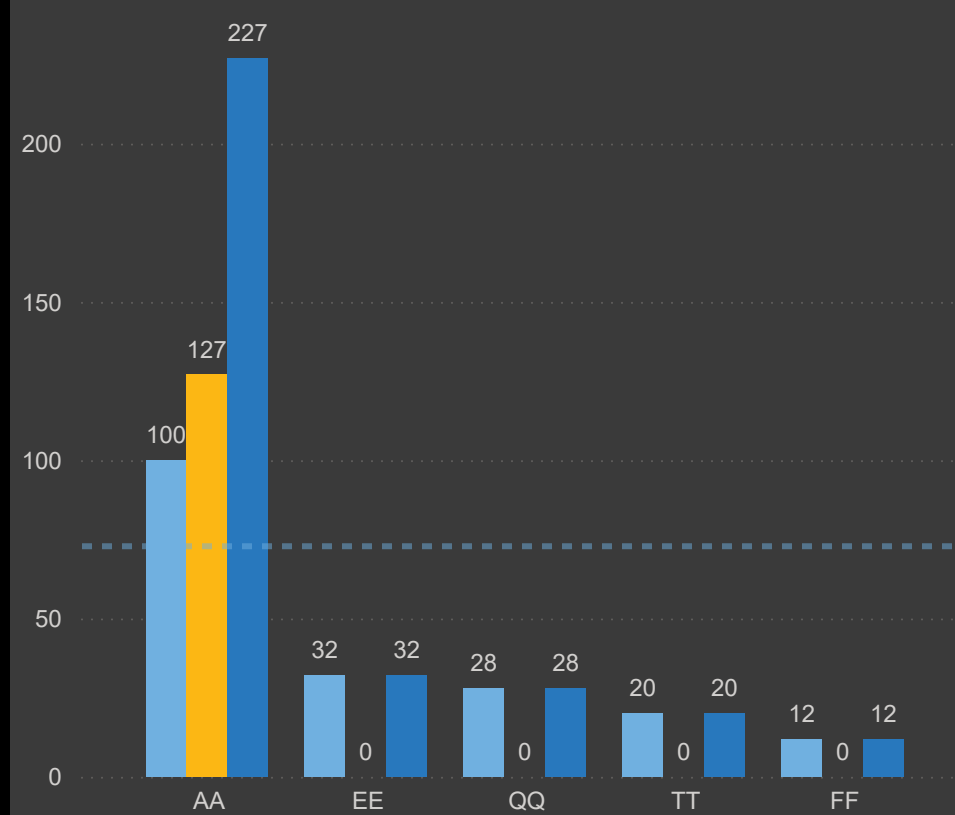
Non-Conformance report closed vs Contractor

Increase Decrease Total

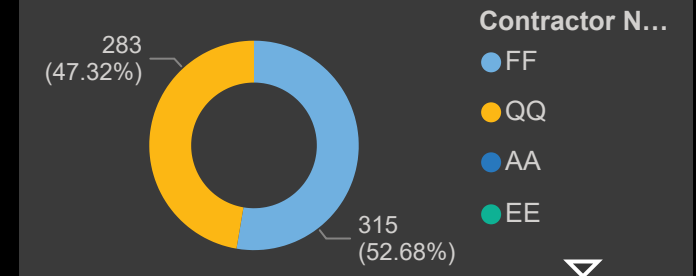


Work Method Status

Approved Pending Submitted



Quality Observations Open Vs Contractor



Report No Activity Name 7 Days 28 days

20	DG Building	0	0
20	HSD Building	0	1
20	Substation	1	5
21	Substation	3	0
21	WTP	4	0
23	DG Building	6	1
23	Main Building	1	3
23	Substation	0	0
23	WTP	0	0
24	DG Building	0	4
24	Main Building	4	1
Total		20	19



Planning Parameter



Month

Sep

Year

2021

Milestone Activity Not Started

4

Milestone Activity Finished

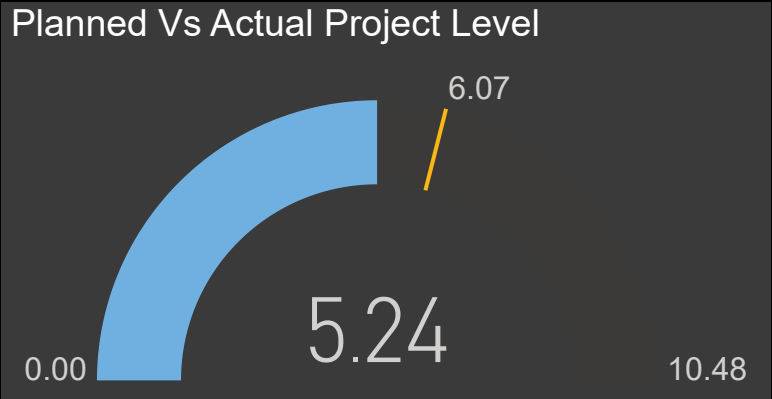
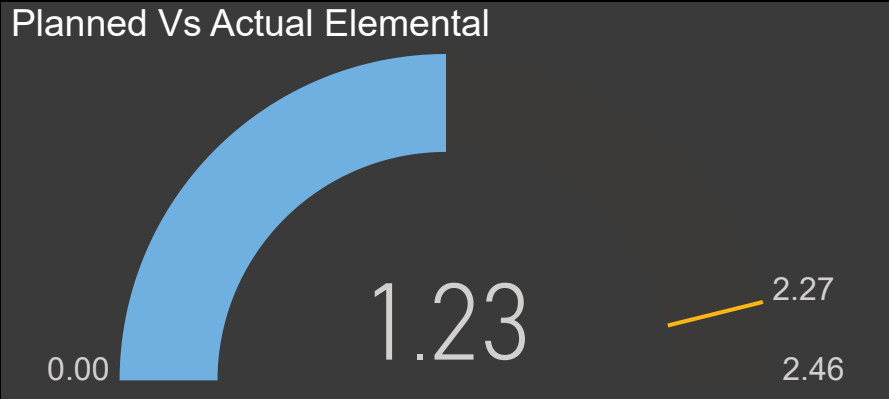
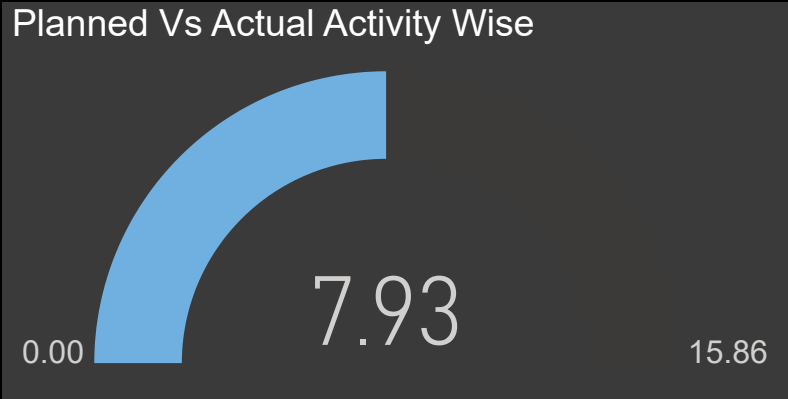
8

Milestone Activity In Progress

13

Critical Milestone

3



Activity Name	Elemental	Planned Start	Planned Finish	Status	Responsible for Action	Phase
Blockwork	Main Building	Wednesday, July 28, 2021	Thursday, September 30, 2021	In Progress	ACX / L&W	Construction
Blockwork	Main Building	Tuesday, August 17, 2021	Friday, October 08, 2021	Not started	ACX / L&W	Construction
Blockwork	Main Building	Wednesday, September 01, 2021	Friday, October 15, 2021	In Progress	ACX / L&W	Construction
Fire Proof Painting - Columns / Beams	Main Building	Saturday, September 04, 2021	Thursday, September 30, 2021	Not started	ACX / L&W	Construction
Grid 1 to 4	Main Building	Friday, October 01, 2021	Thursday, October 07, 2021	In Progress	ACX / L&W	Construction
Grid 4 to 5	Main Building	Saturday, July 17, 2021	Tuesday, September 28, 2021	In Progress	ACX / JSSL	Construction
Grid 4 to 5	Main Building	Wednesday, September 01, 2021	Saturday, October 02, 2021	In Progress	ACX / JSSL	Construction
Grid 4 to 8	Main Building	Friday, October 08, 2021	Thursday, October 14, 2021	In Progress	ACX / L&W	Construction
Grid 5 to 6	Main Building	Thursday, July 22, 2021	Tuesday, October 05, 2021	In Progress	ACX / JSSL	Construction
Grid 5 to 6	Main Building	Saturday, September 04, 2021	Friday, October 08, 2021	In Progress	ACX / JSSL	Construction
Grid 6 to 7	Main Building	Wednesday, July 28, 2021	Wednesday, October 06, 2021	In Progress	ACX / JSSL	Construction
Grid 6 to 7	Main Building	Saturday, September 11, 2021	Tuesday, October 12, 2021	In Progress	ACX / JSSL	Construction
Grid 7 to 8	Main Building	Monday, August 09, 2021	Saturday, October 09, 2021	In Progress	ACX / JSSL	Construction

DASHBOARD

Last Refreshed on:
8/20/2024 10:09:02 ...



Launchpad

Month

Sep

Year

2021

Total Manhours

686K

Total Safety Violations

47

Total NonConformance Raised

33

Pending Work-method

22

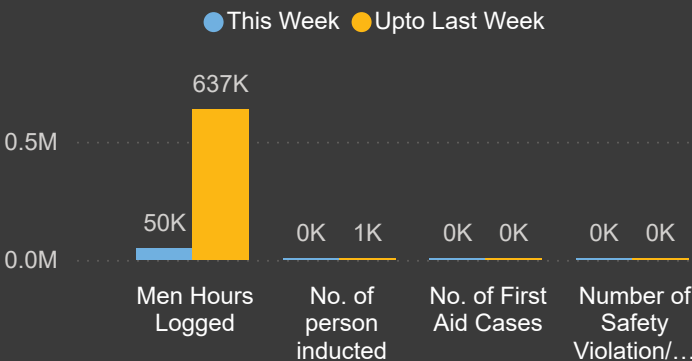
Critical Milestone

3

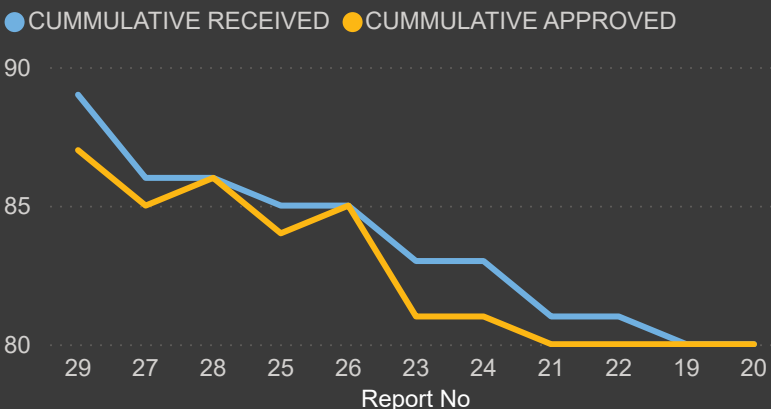
Milestone Activity Not Started

4

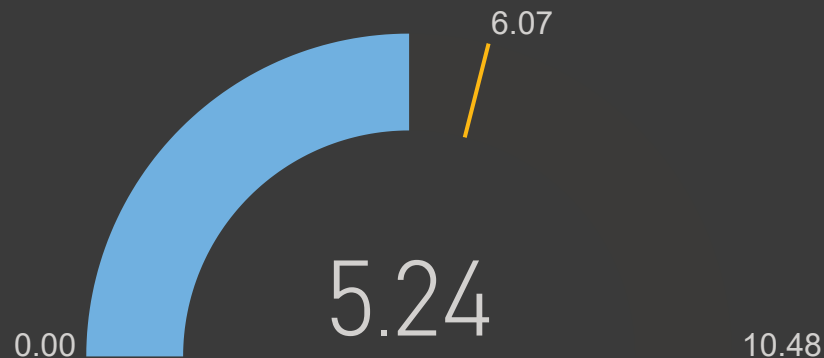
This Week and Upto Last Week by Description



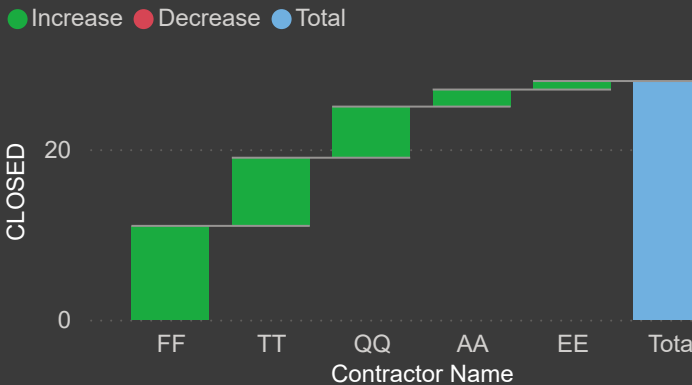
Cum Trend of Risk against Report No



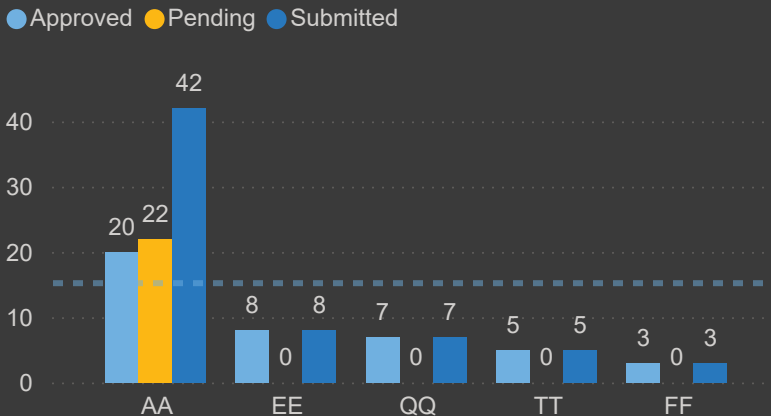
Planned Vs Actual Project Level



Non-Conformance report closed vs Contractor



Work Method Status



Planned Vs Actual Activity Wise

