

FINANCIAL ANALYSIS






Table of Content

Introduction **01**

Details of Data **02**

KPI **03**

Mock Dashboard **04**

Introduction

In today's fiercely competitive business environment, a comprehensive understanding of the market landscape is paramount for success. Without a clear grasp of the competition, businesses struggle to identify areas for improvement and ultimately, ensure their survival. This report delves into the Indian corporate scene, leveraging data on the market capitalization of the top 500 companies to provide valuable insights for strategic decision-making.

Through visualizations and analysis, we aim to:

- Identify leading companies by market capitalization and sales.
- Uncover potential correlations between these metrics.
- Gain insights into the competitiveness of various industries.
- Formulate strategic recommendations for improved performance.



Detailed of Data



01

This data set has information on the market capitalization of the top 500 companies in India.


02

with the sales of company.

D KPI

This analysis focuses on two primary KPIs to understand the competitive landscape of Indian companies:

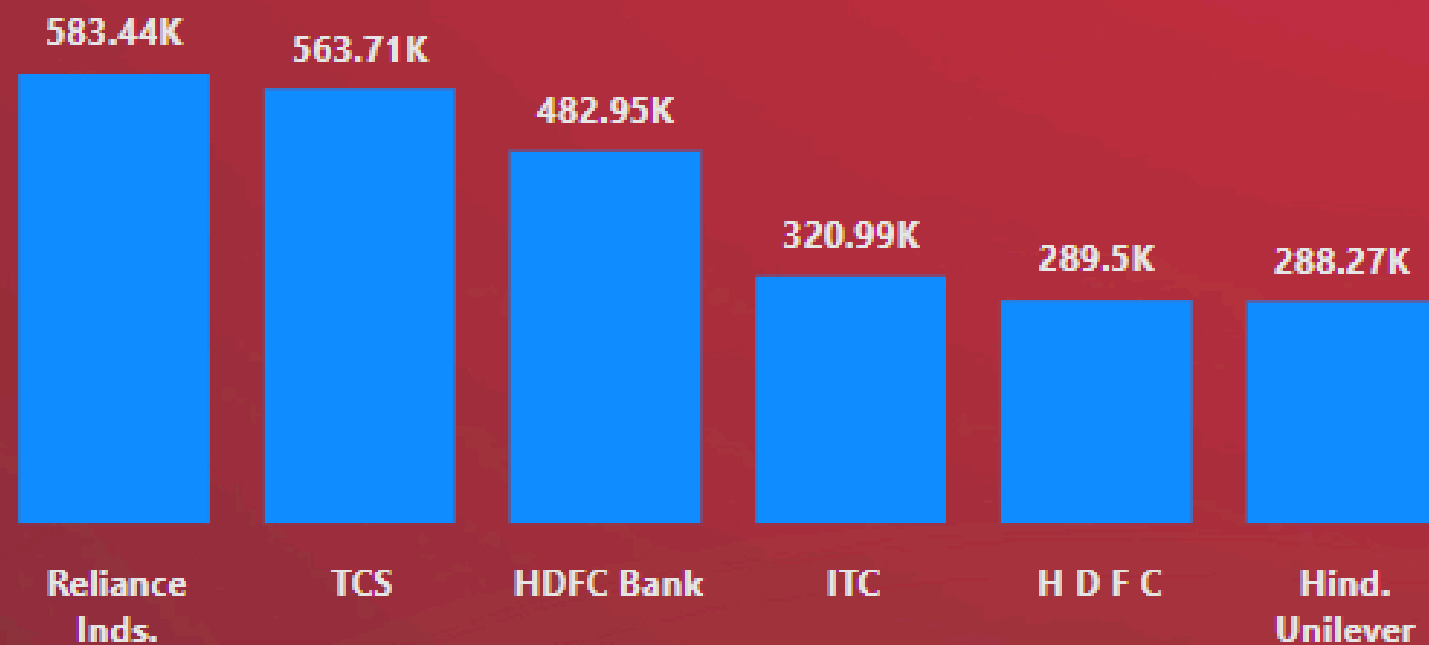
1. Market Capitalization (Market Cap): This metric reflects the total market value of a company's outstanding shares. It signifies investor confidence and a company's perceived future potential.
2. Sales: This KPI represents the total revenue generated by a company through the sale of goods or services. It's a direct measure of a company's current performance and market reach.



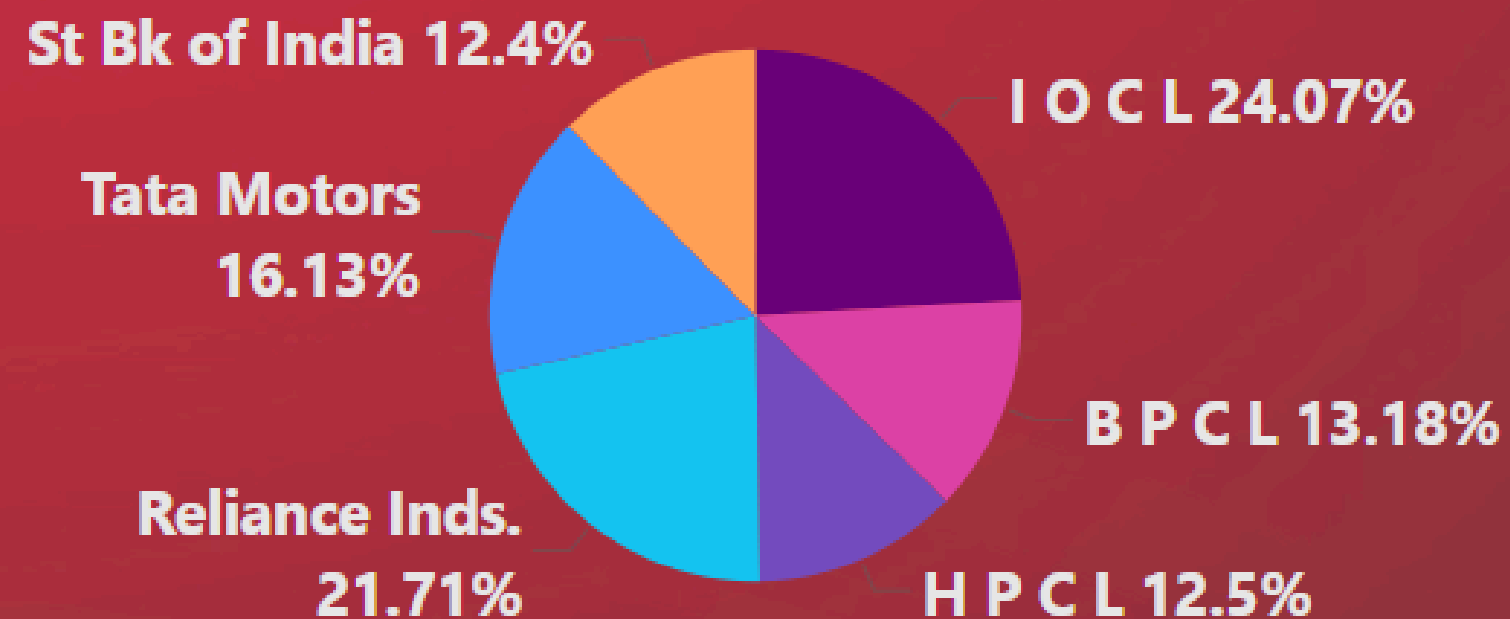
By analyzing these KPIs and their potential relationship, we gain valuable insights into:

- Company Size and Value: High market cap suggests a larger and more valuable company in the eyes of investors.
- Growth Potential: Companies with high sales growth alongside increasing market cap might indicate strong future prospects.
- Industry Leaders: Identifying companies leading in both market cap and sales reveals industry dominance and potential benchmarks.

Top Companies by Market Cap



Top Companies by Sales



Insides

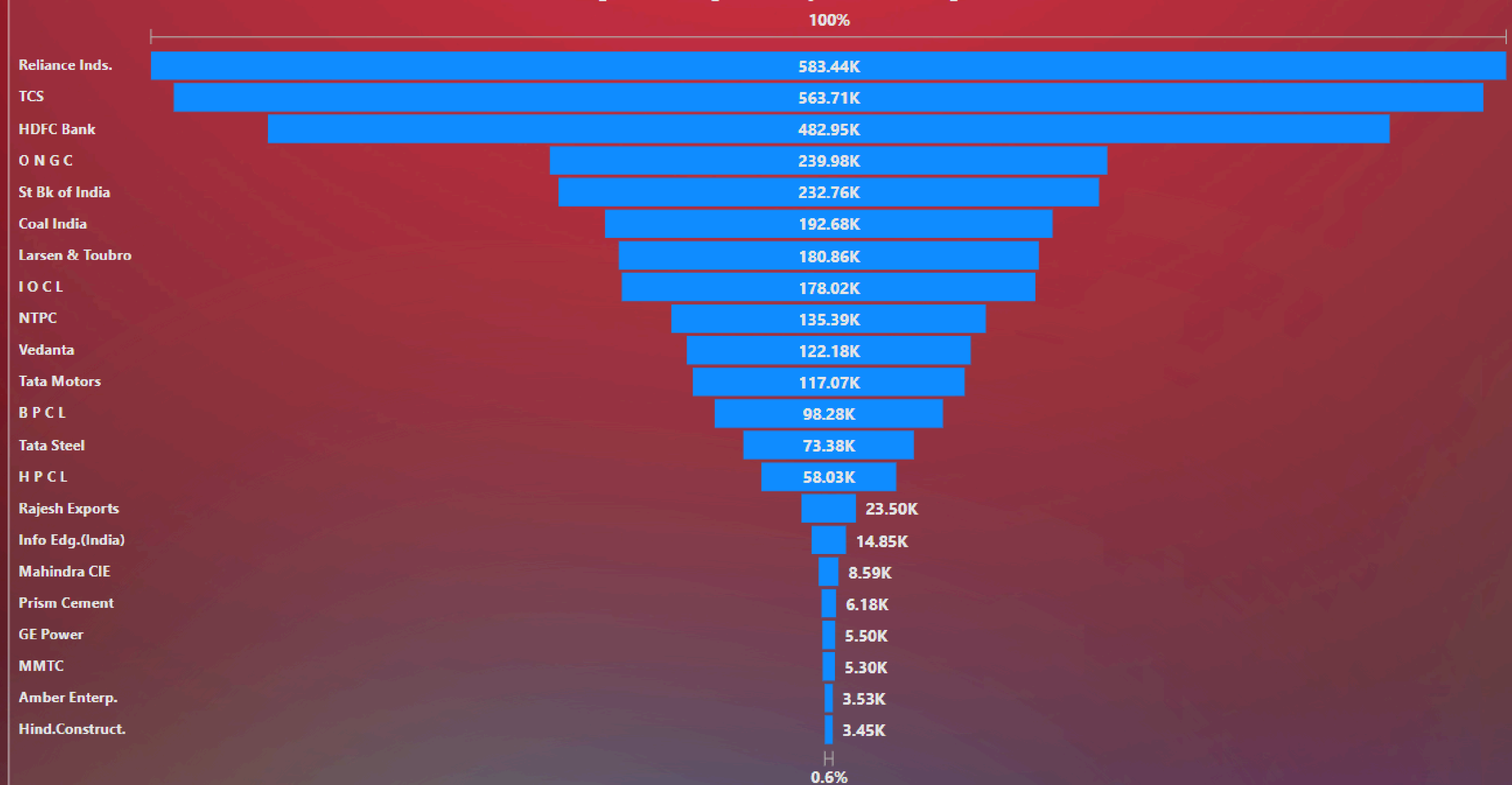
Top Companies by Market Cap

- Reliance Industries is the top company by market capitalization, with a market cap of over 583 trillion rupees.
- TCS (Tata Consultancy Services) is the second-highest company on the list, with a market capitalization of nearly 483 trillion rupees.
- HDFC Bank, ITC, and Hindustan Unilever Limited (HUL) round out the top five companies on this list.

Top Companies by Sales

- State Bank of India (SBI) is the top company by sales, with over 12.4% of the market share.
- Reliance Industries comes in second on this list, though with a smaller market share (21.71%) compared to SBI.
- Tata Motors follows Reliance Industries on the list, but with a significantly smaller market share (16.13%).

Top 15 Companies by Market cap





Thank You

