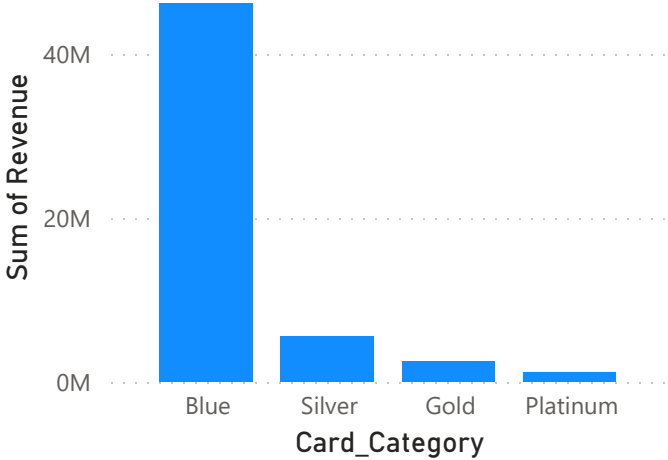


Sum of Revenue by Card\_Category



| Week_num2 | Current_week_Revenue | Previous_week_Revenue | wow_revenue |
|-----------|----------------------|-----------------------|-------------|
| 50        | 1,078,915.24         | 1,131,280.79          | -4.6%       |
| 49        | 1,131,280.79         | 1,099,909.39          | 2.9%        |
| 48        | 1,099,909.39         |                       |             |
| 45        | 1,099,070.02         |                       |             |
| 41        | 2,123,952.12         |                       |             |
| 36        | 2,209,849.42         |                       |             |
| 32        | 982,974.09           | 1,053,088.81          | -6.7%       |
| 31        | 1,053,088.81         |                       |             |

# Credit Card Transaction Report

Revenue

55.32M

Transaction

45M

Interest


7.84M

Total Transac...

656K

| Card_Category | Sum of Revenue | Sum of Total_Trans_Amt | Sum of Interest_Earned |
|---------------|----------------|------------------------|------------------------|
| Platinum      | 1,135,608.05   | 953314                 | 161,629.05             |
| Gold          | 2,454,072.16   | 2024078                | 373,784.16             |
| Silver        | 5,586,332.28   | 4586746                | 812,081.28             |
| Blue          | 46,139,397.74  | 36957875               | 6,495,887.74           |
| Total         | 55,315,410.23  | 44522013               | 7,843,382.23           |

Count of Client\_Num by Qtr



Week\_Start\_Date

All

Card category

Blue

Gold

Platinum

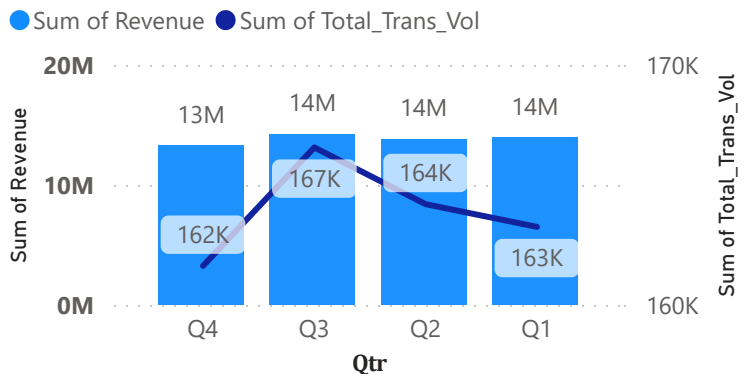
Silver

Count of Client\_Num by Gender

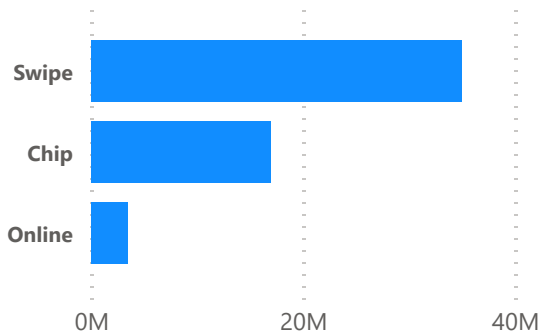
F

M

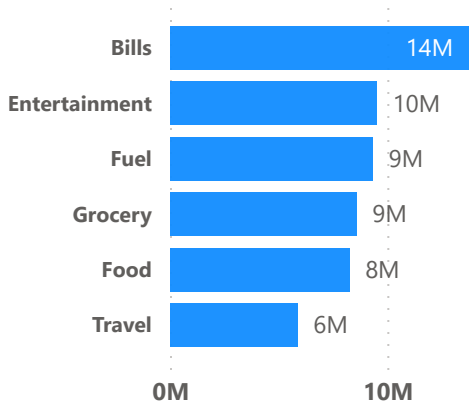
Revenue and Total\_Trans\_Vol by Qtr



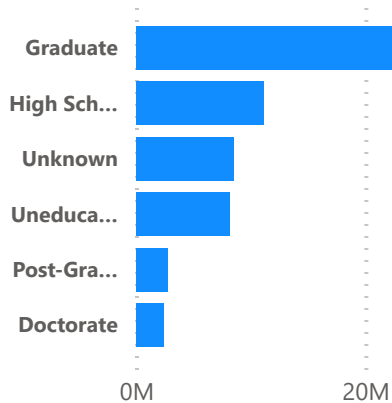
Revenue by Use Chip



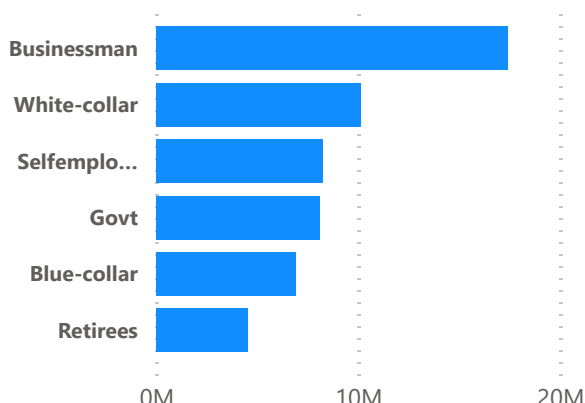
Revenue by Exp Type



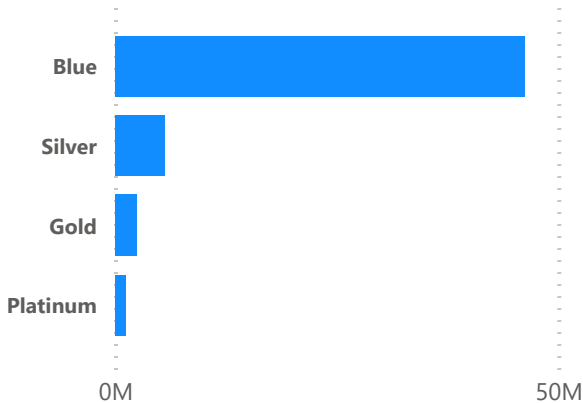
Revenue by Education



Revenue by Customer\_Job



Revenue by Card\_Category



# Credit Card Customer Report

Revenue

55.32...

Interest

7.84M

Income

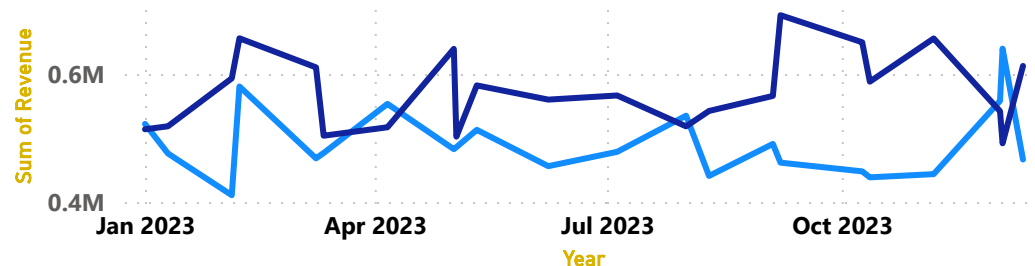
576M

CSS

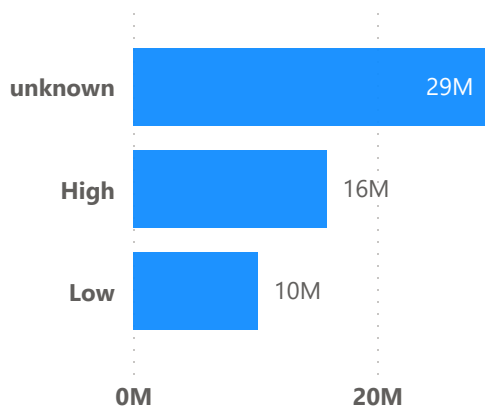
3.19

Revenue by Year, Month, Day and Gender

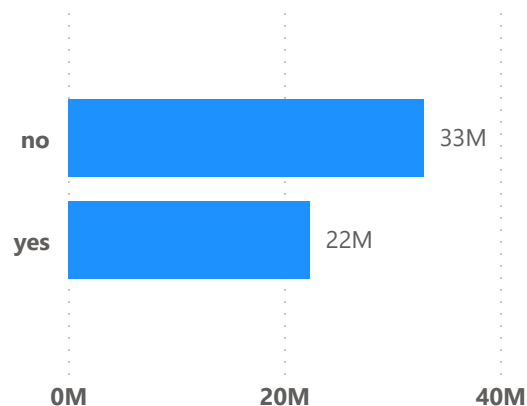
Gender ● F ● M



Revenue by Income Group



Car Owner Status



Count of Client\_Num by Qtr



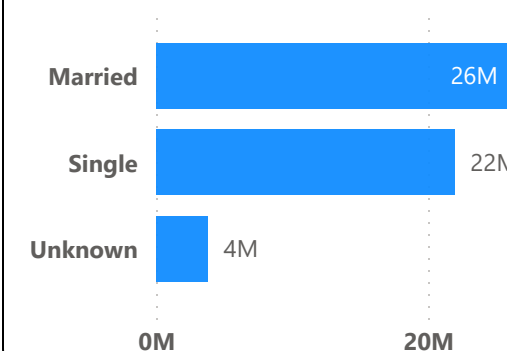
Week\_Start\_Date

All

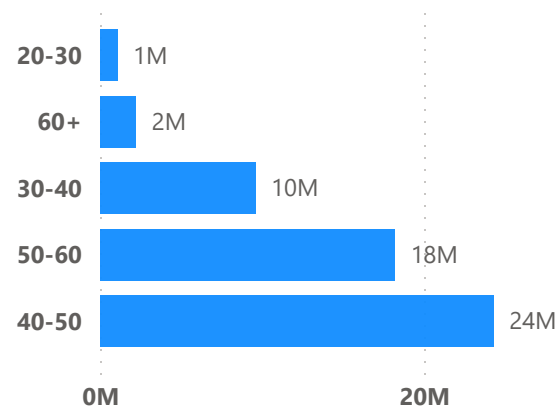
Sum of Revenue by Gender



Revenue By mariatl Status



Revenue by Age group



Dependant Count

