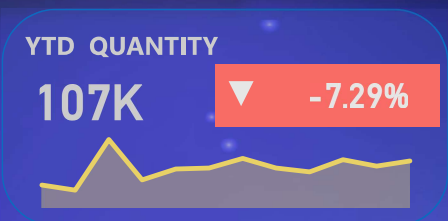
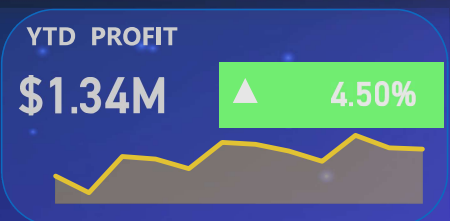


# Ecommerce Sales Dashboard

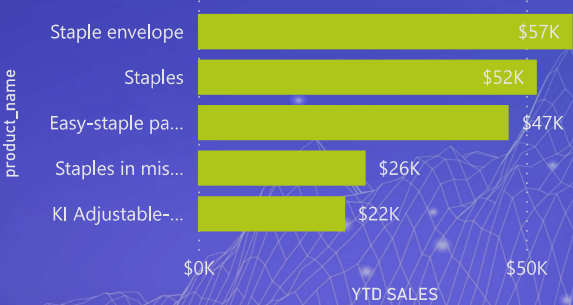
- Consumer
- Corporate
- Home Office



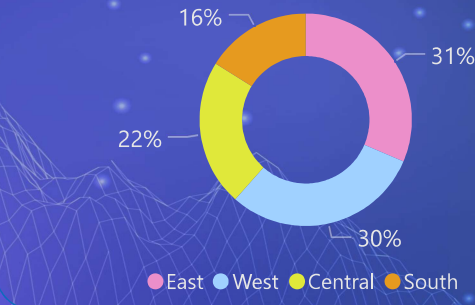
## SALES BY CATEGORY

CATEGORY	YTD SALES	PYTD SALES	YOY SALES	TREND
Office Supplies	\$6.9M	7.0M	-1.22%	▼
Technology	\$2.1M	2.1M	-1.37%	▼
Furniture	\$2.5M	2.5M	0.73%	▲

## TOP % PRODUCT BY YTD SALES

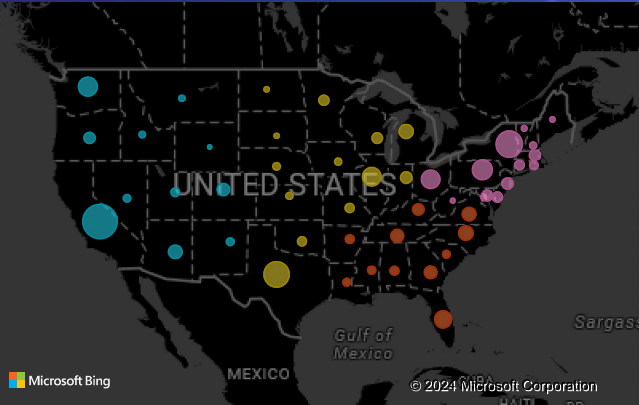


## REGION BY YTD SALES



## SALES BY STATE

● Central ● East ● South ● West



## BOTTOM 5 PRODUCT BY YTD SALES



## REGION BY YTD SALES

