



Credit Card Customer Report

Q4

Q3

Q2

Q1

week_start_date

All

Revenue

57M

Income

588M

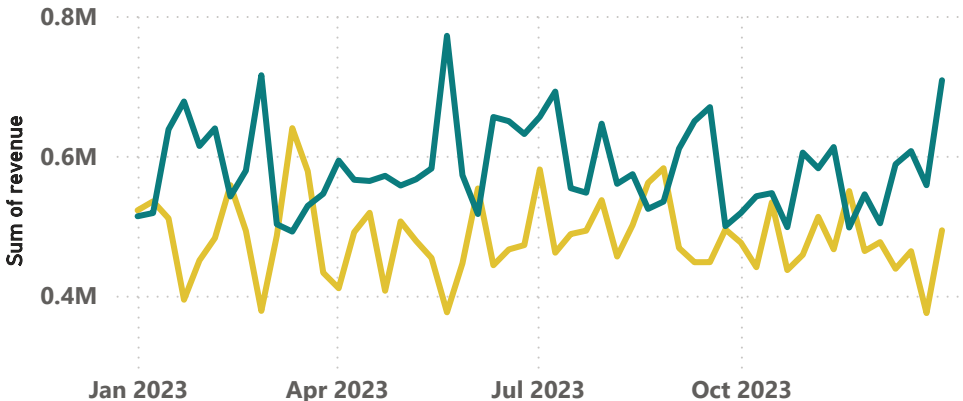
Interest

8M

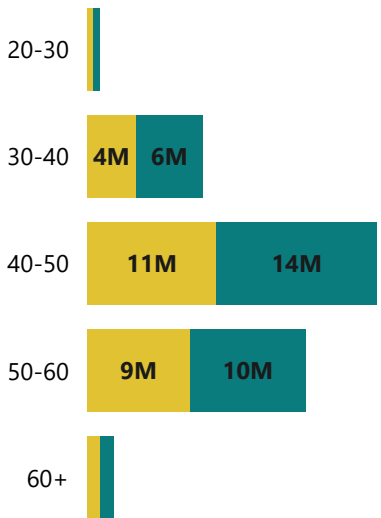
CSS

3.19

Revenue by Gender



Revenue by age group



M

F

31M

26M

Gold

Silver

Blue

Platinum


low

mid

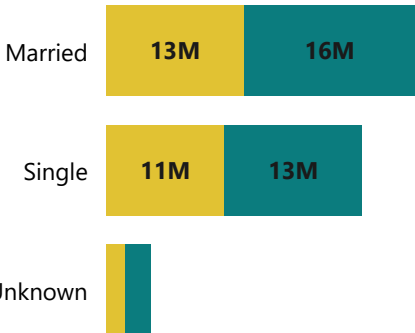
high

customer_job	Sum of revenue	Sum of interest_earned	Sum of income
Retirees	4617448	641692	49619308
Blue-collar	7040606	967751	73516911
Govt	8335534	1182231	90834727
Selfemployeed	8542826	1141510	77659931
White-collar	10283124	1464691	105618475
Businessman	17697472	2584604	190350431
Total	56517011	7982480	587599783

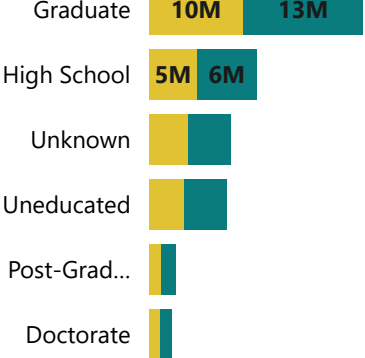
Revenue by income group



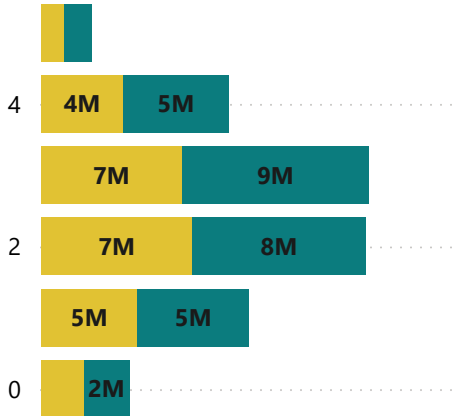
Revenue by education level



Revenue by education level



Dependent Count



Top 5 States

