



Pizza Sales

Jan 15 - Dec 15

Sales Performance Report :

Daily Sales Performance

Orders peak on weekends, particularly on **Fridays** and **Saturdays**.

Monthly Sales Performance

The highest number of orders are recorded in **July** and **January**.

Sales Performance by Category

The **Classic** category generates the highest total in sales and orders.

Sales Performance by Size

Largest size items contribute most significantly to the overall sales and order volume.

Pizza Category

☐ Select all

☒ Chicken

☒ Classic

☒ Supreme

☐ Veggie

Pizza Size

☐ Select all

☐ Large

☐ Medium

☒ Regular

☐ X-Large


☒ XX-Large

Order Date

01-01-2015



31-12-2015



146.7...

Total Revenue

9028

Total order

11768

Total Pizza Sold

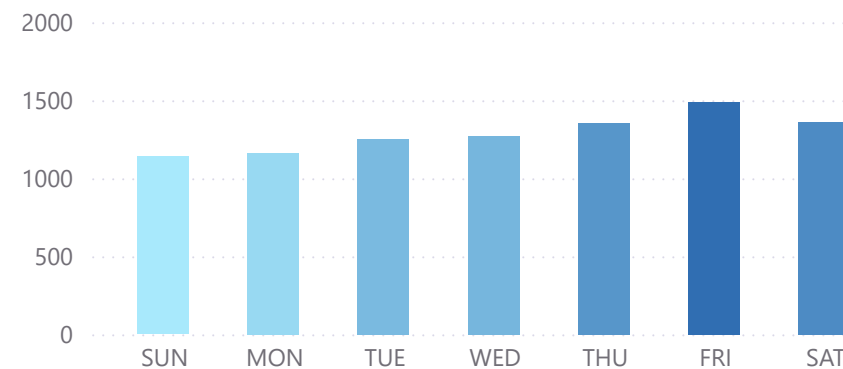
16.25

Avg Order Value

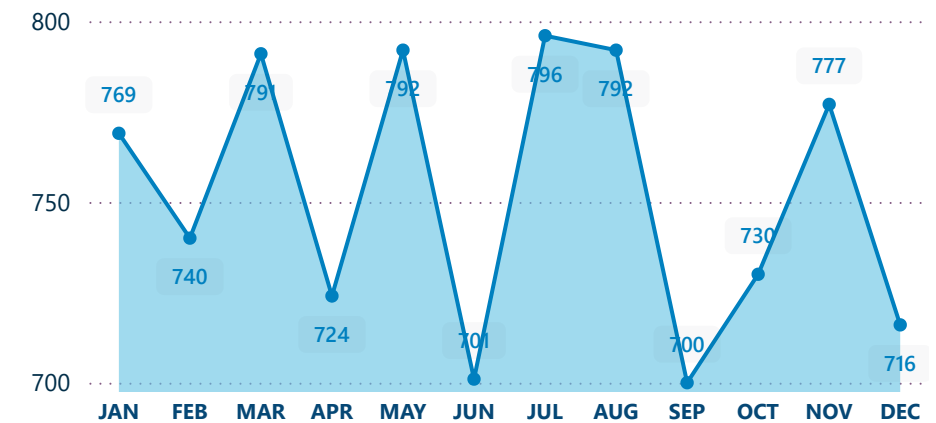
1.30

Avg pizza per order

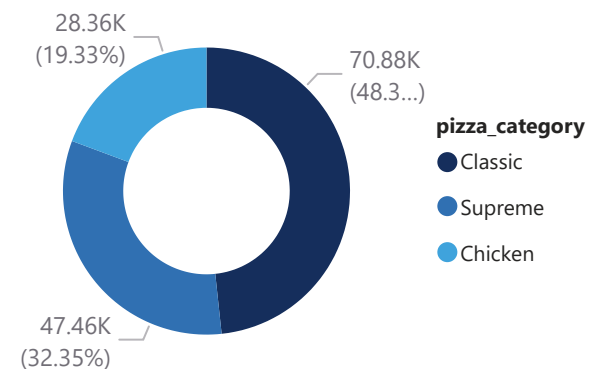
Total order by Order Day



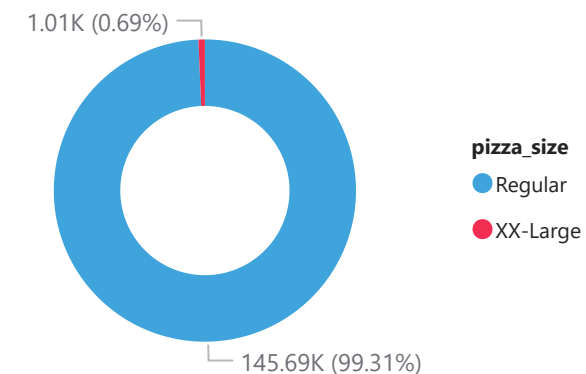
Total order by Order Month



Total Revenue by Pizza Category



Total Revenue by Pizza Size



Total Pizza Sold by Pizza Category

