

# **INDIAN INSTITUTE OF INFORMATION TECHNOLOGY SONEPAT**



## **APPLICATION PROGRAMMING LAB FILE**

BY- RAHUL JAGLAN  
BRANCH - CSE  
ROLL NO – 11911051

# **PROBLEM STATEMENT**

Creating a HTML Web page form

## **PROCEDURE**

- Create a HTML file
- Use form element for creating a form.
- Under form element create various input elements.
- Create a submit button for submitting the form.
- 

## **CODE**

```
<!DOCTYPE html>
```

```
<html>
```

```
<head>
```

```
    <title>Registration Page</title>
```

```
    <style type="text/css">
```

```
        * {box-sizing: border-box
```

```
        }
```

```
.container {
```

```
    padding: 16px;
```

```
    margin: auto;
```

```
    text-align: center;
```

```
}
```

```
input[type=text], input[type=password],input[type="email"] {
```

```
    width: 50%;
```

```
    padding: 15px;
```

```
    margin: 5px 0 22px 0;
```

```
    display: inline-block;
```

```
    border: none;
```

```
    background: #C0C0C0;
}
input[type=text]:focus, input[type=password]:focus, input[type="email"]:focus {
    background-color: #ddd;
    outline: none;
}
hr {
    border: 1px solid #00FF00;
    margin-bottom: 25px;
}
#registerbtn {
    background-color: blue;
    color: white;
    padding: 16px 20px;
    margin: 8px 0;
    border: none;
    cursor: pointer;
    width: 100%;
    opacity: 0.9;
}
#registerbtn:hover {
    opacity: 1;
}

</style>

</head>

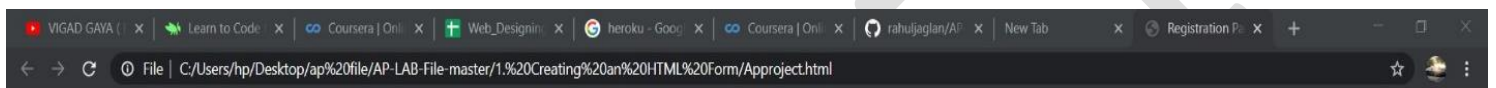
<body>

    <form>
```

```
<div class="container">
    <h1>Register</h1>
    <hr>
    Name: <input type="text" id="name" placeholder="Enter your name"
name="name"><br>
    City: <input type="text" placeholder="Enter your name"
name="name"><br>
    Email: <input type="email" placeholder="Enter your mail address"
name="mail"><br>
    Password: <input type="password" placeholder="Enter the password"
name="pwd"><br>
    Gender:<br>
    Male<input type="radio" name="gender">
    Female<input type="radio" name="gender">
    Others<input type="radio" name="gender"><br>
</div>
<div >
    <button type="submit" id="registerbtn">Register</button>
</div>
</form>
</div>
</body>
<script type="text/javascript">
    document.getElementById("registerbtn").addEventListener("click",function(e){
var fieldValue=document.getElementById("name").value;
if(fieldValue==null || fieldValue== ""){
e.preventDefault();
alert("you must enter a username");
```

```
}  
});  
</script>  
</html>
```

## OUTPUT



### Register

Name:

City:

Email:

Password:

Gender:  
Male ☐ Female ☐ Others ☐

Register



# **PROBLEM STATEMENT**

Creating Web Page using Html

## **PROCEDURE**

## **CODE**

a

```
<!DOCTYPE html>
<html>
<head>
    <title></title>
</head>
<frameset cols="30%,40%,30%">
    <frame src="sd.html"></frame>
    <frame src="logo.html">
    <frame src="ap.html">
</frameset>
<body>
</body>
</html>
```

b

```
<!DOCTYPE html>
<html>
<head>
  <title></title>
  <style type="text/css">
    body{
      background-image: linear-
gradient(90deg,rgba(0,0,255,0),rgba(0,0,255,1))
    }
    h2{
      color: #4682B4;
    }
  </style>
</head>
<body>
<h2>Contact NO-9588551992</h2>
<h2>Email-rahuljaglan035@gmail.com</h2>
</body>
</html>
```

ap

```
<!DOCTYPE html>
<html>
<head>
  <title></title>
  <style type="text/css">
    body{
      background-image:
    }
    h1{
      color:blue;
      font-size: 45px
    }
  </style>
</head>
<body>
<h1>APPLICATION PROGRAMMING</h1>
</body>
</html>
```

home\_page

```
<!DOCTYPE html>
<html>
<head>
```



```
<title>Assignment</title>
</head>
<frameset rows="20%,60%,20%">
    <frame src="top.html">
    <frame src="a.html">
    <frame src="b.html">
</frameset>
<body>

</body>
</html>
```

```
<!DOCTYPE html>
<html>
<head>
    <title></title>
    <style type="text/css">
        h1{
            color: #4169E1;
            text-align: center;
            font-size: 50px;
        }
        body{
```

```
        background-image: linear-gradient(90deg,red,yellow)
    }
</style>
</head>
<body>
<h1>IIIT SONEPAT</h1>
</body>
</html>
```

```
sd
<!DOCTYPE html>
<html>
<head>
    <title></title>
    <style type="text/css">
        h1{
            color: cyan;
            text-align: center;
        }
        h2{
            color:blue;
        }
        body{
            background-image:
```


```
    }
  </style>
</head>
<body>
  <h1>Student Details</h1>
  <h2>Name:Rahul Jaglan</h2>
  <h2>Roll No-11911051</h2>
  <h2>Branch-CSE</h2>
</body>
</html>
```

## OUTPUT

VIGAD GAYA | Learn to Code | Coursera | Onli | Web\_Designin | heroku - Goog | Coursera | Onli | rahuljaglan/AP | New Tab | Assignment

File | C:/Users/hp/Desktop/ap%20file/AP-LAB-File-master/2.%20Creating%20Home%20Page%20Using%20HTML/Home\_Page.html

# IIIT SONEPAT

<h3>Student Details</h3> <p>Name:Rahul Jaglan</p> <p>Roll No-11911051</p> <p>Branch-CSE</p>	 <p>2014</p> <p>INDIAN INSTITUTE OF INFORMATION TECHNOLOGY, SONEPAT</p> <p>तेजस्वि नावद्योतमस्तु</p>	<h2>APPLICATION PROGRAMMING</h2>
---	---	----------------------------------

Contact NO-9588551992

Email-rahuljaglan035@gmail.com

Start a search

11:28 AM 6/18/2020

## **PROBLEM STATEMENT**

Creating Web Page using XHTML and CSS

### **PROCEDURE**

- Create a HTML file
- Provide a class to every element you want to style.
- Create a CSS file and link it to your HTML file using link element.
- In the CSS file add styles to various classes id and XHTML tags.

### **CODE**

```
<!DOCTYPE html>
<html>
<head>
    <title>Registration Page</title>
    <style type="text/css">
        * {box-sizing: border-box
        }
    .container {
        padding: 16px;
        margin: auto;
        text-align: center;
    }
    input[type=text], input[type=password],input[type="email"] {
        width: 50%;
        padding: 15px;
        margin: 5px 0 22px 0;
        display: inline-block;
        border: none;
        background: #C0C0C0;
    }
```

```

input[type=text]:focus,
input[type=password]:focus,input[type="email"]:focus {
  background-color: #ddd;
  outline: none;
}
hr {
  border: 1px solid #00FF00;
  margin-bottom: 25px;
}
#registerbtn {
  background-color: blue;
  color: white;
  padding: 16px 20px;
  margin: 8px 0;
  border: none;
  cursor: pointer;
  width: 100%;
  opacity: 0.9;
}
#registerbtn:hover {
  opacity:1;
}
</style>
</head>
<body>
  <form>
    <div class="container">
      <h1>Register</h1>
      <hr>
      Name: <input type="text" id="name"
placeholder="Enter your name" name="name"><br>
      City: <input type="text" placeholder="Enter your name"
name="name"><br>

```

```
Email: <input type="email" placeholder="Enter your mail
address" name="mail"><br>
Password: <input type="password" placeholder="Enter
the password" name="pwd"><br>
Gender:<br>
Male<input type="radio" name="gender">
Female<input type="radio" name="gender">
Others<input type="radio" name="gender"><br>
</div>
<div >
    <button type="submit"
id="registerbtn">Register</button>
</div>
</form>
</div>
</body>
<script type="text/javascript">
    document.getElementById("registerbtn").addEventListener("click",fu
nction(e){
var fieldValue=document.getElementById("name").value;
if(fieldValue==null || fieldValue== ""){
e.preventDefault();
alert("you must enter a username");
}
});
</script>
</html>
```

ap3

```
* {box-sizing: border-box  
    }
```

```
.container {  
    padding: 16px;  
    margin: auto;  
    text-align: center;  
}
```

```
input[type=text], input[type=password],input[type="email"] {  
    width: 50%;  
    padding: 15px;  
    margin: 5px 0 22px 0;  
    display: inline-block;  
    border: none;  
    background: #f1f1f1;  
}
```

```
input[type=text]:focus,  
input[type=password]:focus,input[type="email"]:focus {  
    background-color: #ddd;  
    outline: none;  
}
```

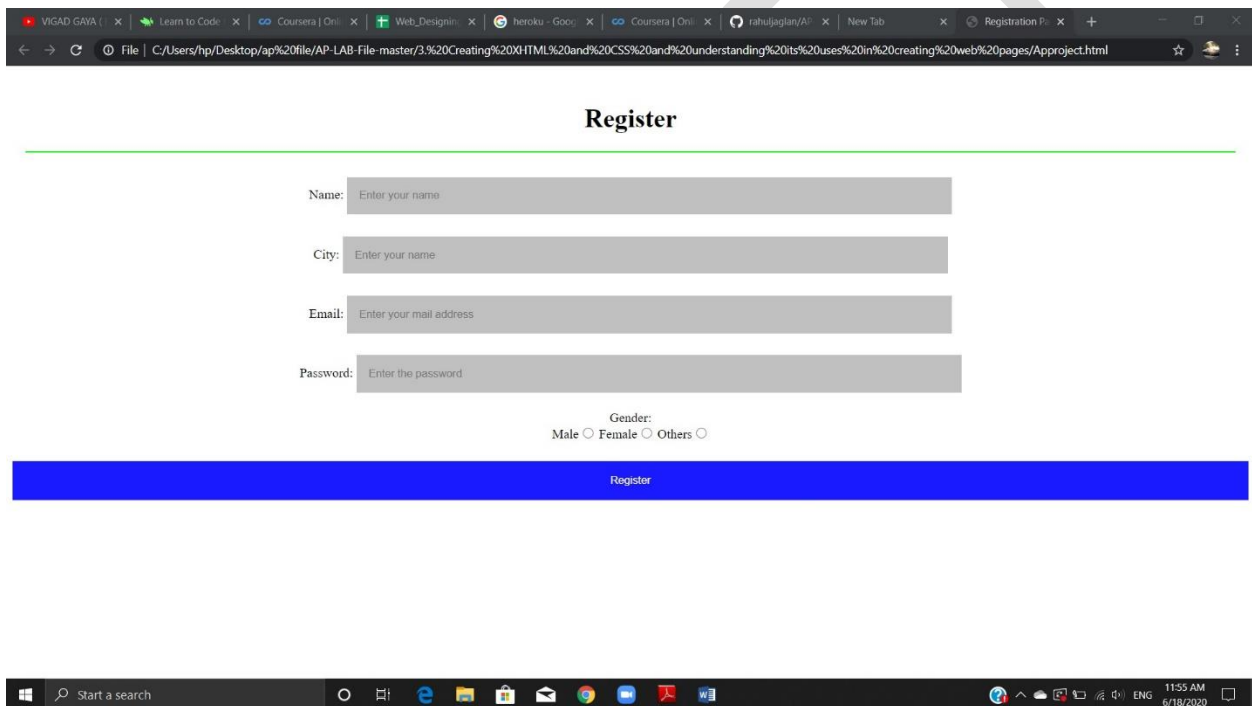
```
hr {  
    border: 1px solid #f1f1f1;  
    margin-bottom: 25px;  
}
```

```
#registerbtn {  
    background-color: #4CAF50;  
    color: white;  
    padding: 16px 20px;  
    margin: 8px 0;  
    border: none;  
    cursor: pointer;
```



```
width: 100%;  
opacity: 0.9;  
}  
#registerbtn:hover {  
  opacity: 1;  
}
```

## OUTPUT



The screenshot shows a web browser window with multiple tabs. The active tab displays a registration form titled "Register". The form includes four text input fields for "Name", "City", "Email", and "Password", each with a placeholder text. Below these fields is a "Gender" section with three radio buttons labeled "Male", "Female", and "Others". At the bottom of the form is a prominent blue "Register" button. The browser's address bar shows the file path: "C:/Users/hp/Desktop/ap%20file/AP-LAB-File-master/3.%20Creating%20XHTML%20and%20CSS%20and%20understanding%20its%20uses%20in%20creating%20web%20pages/Approject.html". The Windows taskbar at the bottom shows the system clock as 11:55 AM on 6/18/2020.

**Register**

Name:

City:

Email:

Password:

Gender:  
☐ Male ☐ Female ☐ Others

**Register**

## **PROBLEM STATEMENT**

Setting Up and Configuration Of XAMPP Server

### **PROCEDURE**

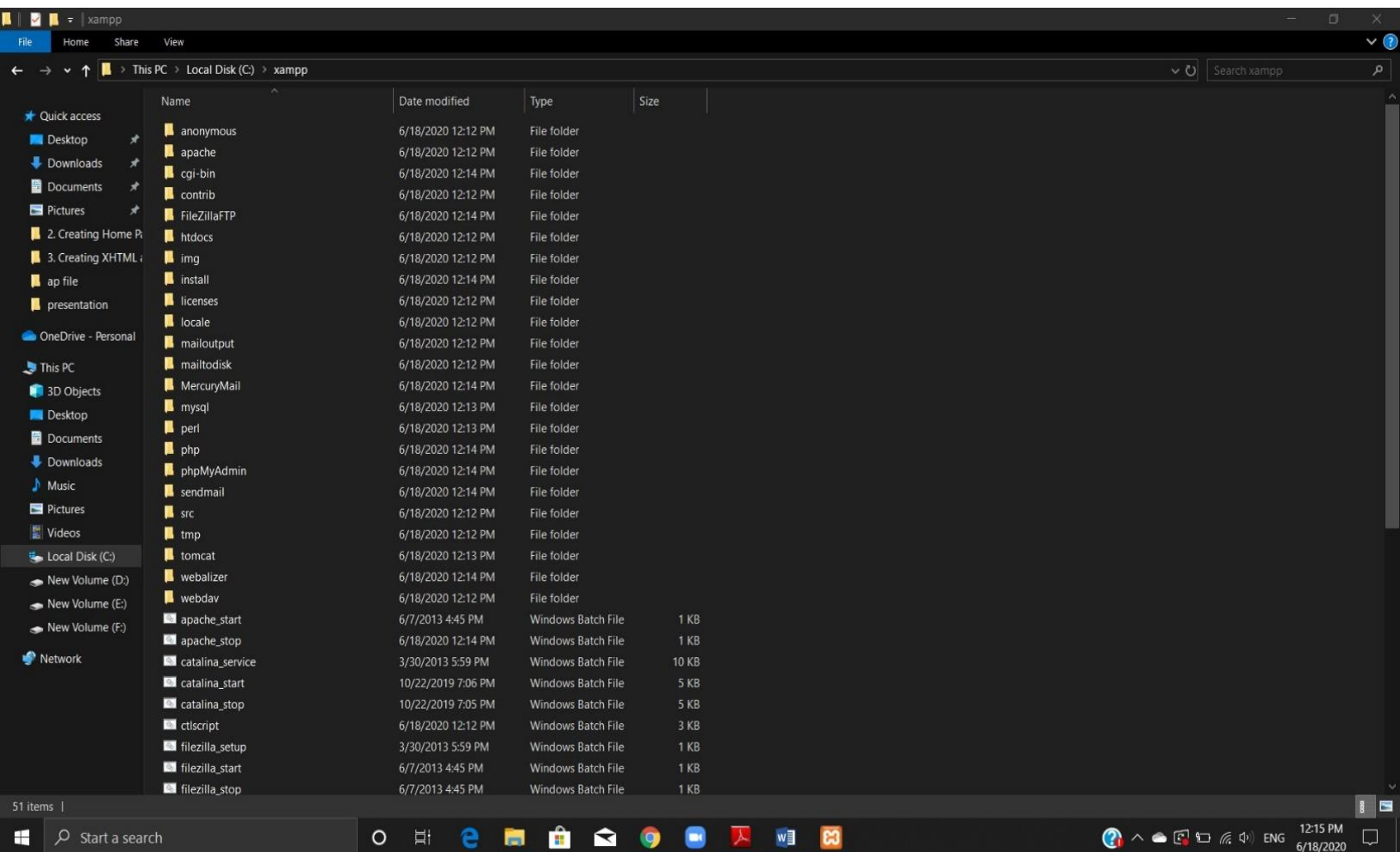
- Download XAMPP from [www.apachefriends.org](http://www.apachefriends.org) and install it.
- Now browse to the XAMPP folder in C drive and search for htdocs folder.
- Under this folder create a PHP file for checking whether the server is working or not.
- Open the XAMPP control panel and start the apache server and run the PHP file.

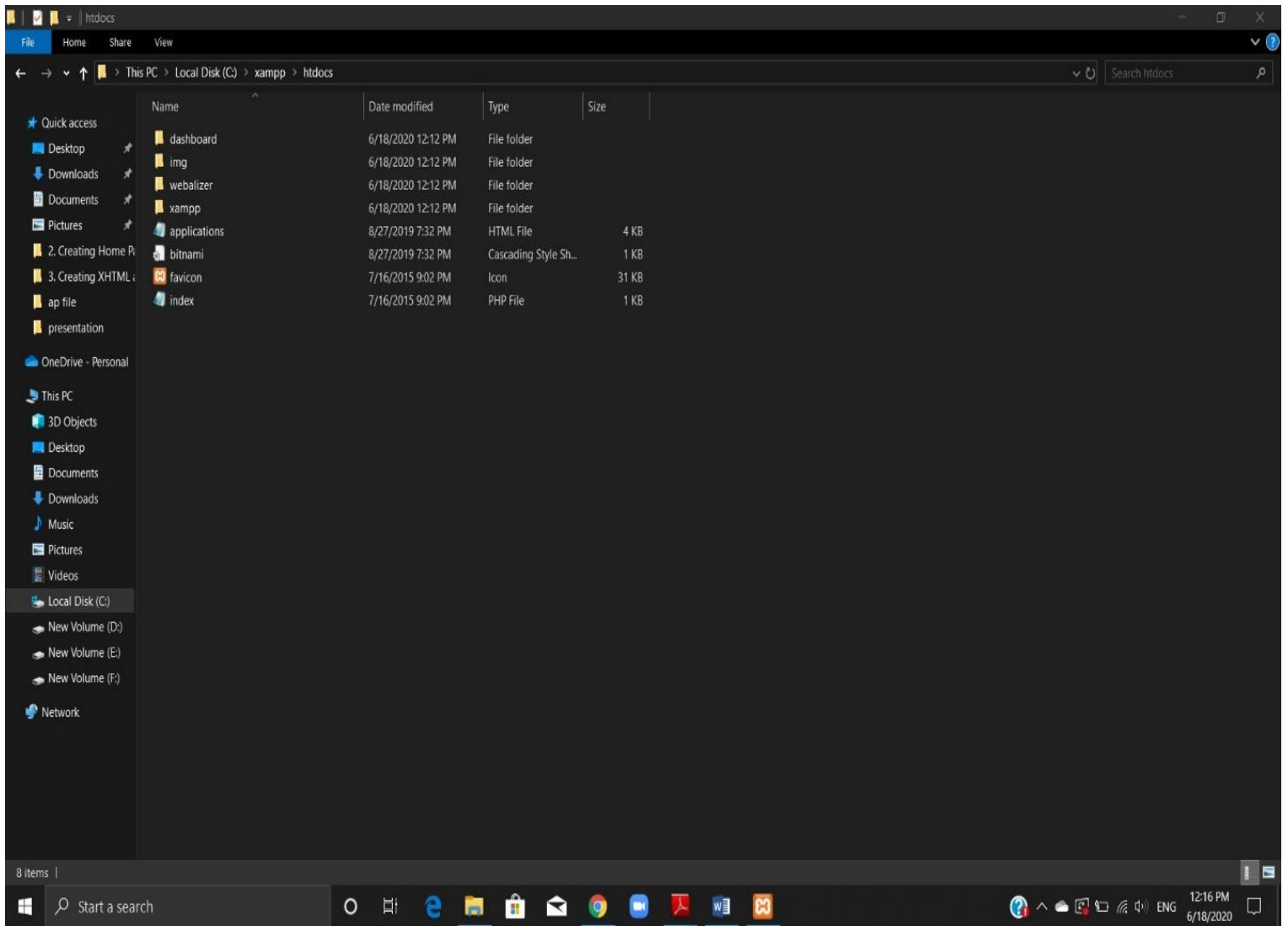
### **CODE**

#### **PHP File**

```
<?php  
echo "Hello !<br />";  
echo "My Name is Rahul Jaglan<br />";  
echo "Branch-CSE<br />";  
echo "Roll No. 11911051<br />"; ?>
```

# OUTPUT





## XAMPP Control Panel v3.2.4

Modules

Service	Module	PID(s)	Port(s)	Actions
<input type="checkbox"/>	Apache			<div>Start</div> <div>Admin</div> <div>Config</div> <div>Logs</div>
<input type="checkbox"/>	MySQL			<div>Start</div> <div>Admin</div> <div>Config</div> <div>Logs</div>
<input type="checkbox"/>	FileZilla			<div>Start</div> <div>Admin</div> <div>Config</div> <div>Logs</div>
<input type="checkbox"/>	Mercury			<div>Start</div> <div>Admin</div> <div>Config</div> <div>Logs</div>
<input type="checkbox"/>	Tomcat			<div>Start</div> <div>Admin</div> <div>Config</div> <div>Logs</div>

Config

Netstat

Shell

Explorer

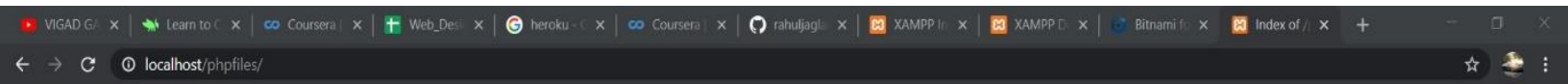
Services

Help

Quit

```

12:15:10 PM [main] Initializing Control Panel
12:15:10 PM [main] Windows Version: Enterprise 64-bit
12:15:10 PM [main] XAMPP Version: 7.4.7
12:15:10 PM [main] Control Panel Version: 3.2.4 [ Compiled: Jun 5th 2019 ]
12:15:10 PM [main] You are not running with administrator rights! This will work for
12:15:10 PM [main] most application stuff but whenever you do something with services
12:15:10 PM [main] there will be a security dialogue or things will break! So think
12:15:10 PM [main] about running this application with administrator rights!
12:15:10 PM [main] XAMPP Installation Directory: "c:\xampp\"
12:15:10 PM [main] Checking for prerequisites
12:15:11 PM [main] All prerequisites found
12:15:11 PM [main] Initializing Modules
12:15:11 PM [main] Starting Check-Timer
12:15:11 PM [main] Control Panel Ready
    
```

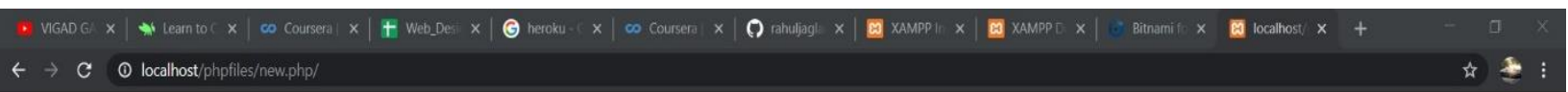


## Index of /phpfiles

<a href="#">Name</a>	<a href="#">Last modified</a>	<a href="#">Size</a>	<a href="#">Description</a>
<hr/>			
 <a href="#">Parent Directory</a>		-	
 <a href="#">new.php</a>	2020-06-18 12:32	130	

Apache/2.4.43 (Win64) OpenSSL/1.1.1g PHP/7.4.7 Server at localhost Port 80





Hello !  
My Name is Rahul Jaglan  
Branch-CSE  
Roll No. 11911051



## PROBLEM STATEMENT

Creating calendar of year 2020 using HTML

### CODE

```
<!DOCTYPE html>

<html>

<head>

  <link rel="stylesheet" href="styles.css">

  <title>CALENDER</title>

</head>

<body>

<div class="month">

  <ul>

    <li class="prev">&#10094;</li>

    <li class="next">&#10095;</li>

    <li>January<br><span style="font-size:18px">2020</span></li>

  </ul>

</div>

<ul class="weekdays">

  <li>Mo</li>

  <li>Tu</li>

  <li>We</li>

  <li>Th</li>

  <li>Fr</li>

  <li>Sa</li>

  <li>Su</li>

</ul>

<ul class="days">
```



<li></li>

<li></li>

<li>1</li>

<li>2</li>

<li>3</li>

<li>4</li>

<li>5</li>

<li>6</li>

<li>7</li>

<li>8</li>

<li>9</li>

<li>10</li>

<li>11</li>

<li>12</li>

<li>13</li>

<li>14</li>

<li>15</li>

<li>16</li>

<li>17</li>

<li>18</li>

<li>19</li>

<li>20</li>

<li>21</li>

<li>22</li>

<li>23</li>

<li>24</li>

<li>25</li>

<li>26</li>

<li>27</li>

<li>28</li>

<li>29</li>

<li>30</li>

<li>31</li>

</ul>

<div class="month">

<ul>

<li class="prev">&#10094;</li>

<li class="next">&#10095;</li>

<li>February<br><span style="font-size:18px">2020</span></li>

</ul>

</div>

<ul class="weekdays">

<li>Mo</li>

<li>Tu</li>

<li>We</li>

<li>Th</li>

<li>Fr</li>

<li>Sa</li>

<li>Su</li>

</ul>

<ul class="days">

<li></li>

<li></li>

<li></li>

<li></li>

<li></li>

<li>1</li>

<li>2</li>

<li>3</li>

<li>4</li>

<li>5</li>

<li>6</li>

<li>7</li>

<li>8</li>

<li>9</li>

<li>10</li>

<li>11</li>

<li>12</li>

<li>13</li>

<li>14</li>

<li>15</li>

<li>16</li>

<li>17</li>

<li>18</li>

<li>19</li>

<li>20</li>

<li>21</li>

<li>22</li>

<li>23</li>

<li>24</li>

<li>25</li>

<li>26</li>

<li>27</li>

<li>28</li>

<li>29</li>

<div class="month">

<ul>

<li class="prev">&#10094;</li>

<li class="next">&#10095;</li>

<li>March<br><span style="font-size:18px">2020</span></li>

</ul>

</div>

<ul class="weekdays">

<li>Mo</li>

<li>Tu</li>

<li>We</li>

<li>Th</li>

<li>Fr</li>

<li>Sa</li>

<li>Su</li>

</ul>

<ul class="days">

<li></li>

<li></li>

<li></li>

<li></li>

<li></li>

<li></li>

<li>1</li>

<li>2</li>

<li>3</li>

<li>4</li>

<li>5</li>

<li>6</li>

<li>7</li>

<li>8</li>

<li>9</li>

<li>10</li>

<li>11</li>

<li>12</li>

<li>13</li>

<li>14</li>

<li>15</li>

<li>16</li>

<li>17</li>

<li>18</li>

<li>19</li>

<li>20</li>

<li>21</li>

<li>22</li>

<li>23</li>

<li>24</li>

<li>25</li>

<li>26</li>

<li>27</li>

<li>28</li>

<li>29</li>

<li>30</li>

<li>31</li>

</ul>

<div class="month">

<ul>

<li class="prev">&#10094;</li>

<li class="next">&#10095;</li>

<li>April<br><span style="font-size:18px">2020</span></li>

</ul>

</div>

<ul class="weekdays">

<li>Mo</li>

<li>Tu</li>

<li>We</li>

<li>Th</li>

<li>Fr</li>

<li>Sa</li>

<li>Su</li>

</ul>

<ul class="days">

<li></li>

<li></li>

<li>1</li>

<li>2</li>

<li>3</li>

<li>4</li>

<li>5</li>

<li>6</li>

<li>7</li>

<li>8</li>

<li>9</li>

<li>10</li>

<li>11</li>

<li>12</li>

<li>13</li>

<li>14</li>

<li>15</li>

<li>16</li>

<li>17</li>

<li>18</li>

<li>19</li>

<li>20</li>

<li>21</li>

<li>22</li>

<li>23</li>

<li>24</li>

<li>25</li>

<li>26</li>

<li>27</li>

<li>28</li>

<li>29</li>

<li>30</li>

</ul>

<div class="month">

<ul>

<li class="prev">&#10094;</li>

<li class="next">&#10095;</li>

<li>May<br><span style="font-size:18px">2020</span></li>

</ul>

</div>

<ul class="weekdays">

<li>Mo</li>

<li>Tu</li>

<li>We</li>

<li>Th</li>

<li>Fr</li>

<li>Sa</li>

<li>Su</li>

</ul>

<ul class="days">

<li></li>

<li></li>

<li></li>

<li></li>

<li>1</li>

<li>2</li>

<li>3</li>

<li>4</li>

<li>5</li>

<li>6</li>

<li>7</li>

<li>8</li>

<li>9</li>

<li>10</li>

<li>11</li>

<li>12</li>

<li>13</li>

<li>14</li>

<li>15</li>

<li>16</li>

<li>17</li>

<li>18</li>

<li>19</li>

<li>20</li>

<li>21</li>

<li>22</li>

<li>23</li>

<li>24</li>

<li>25</li>

<li>26</li>

<li>27</li>

<li>28</li>

<li>29</li>

<li>30</li>

<li>31</li>

</ul>

<div class="month">

<ul>

<li class="prev">&#10094;</li>

<li class="next">&#10095;</li>

<li>June<br><span style="font-size:18px">2020</span></li>



</ul>

</div>

<ul class="weekdays">

<li>Mo</li>

<li>Tu</li>

<li>We</li>

<li>Th</li>

<li>Fr</li>

<li>Sa</li>

<li>Su</li>

</ul>

<ul class="days">

<li>1</li>

<li>2</li>

<li>3</li>

<li>4</li>

<li>5</li>

<li>6</li>

<li>7</li>

<li>8</li>

<li>9</li>

<li><span class="active">10</span></li>

<li>11</li>

<li>12</li>

<li>13</li>

<li>14</li>

<li>15</li>

<li>16</li>

<li>17</li>

<li>18</li>

<li>19</li>

<li>20</li>

<li>21</li>

<li>22</li>

<li>23</li>

<li>24</li>

<li>25</li>

<li>26</li>

<li>27</li>

<li>28</li>

<li>29</li>

<li>30</li>

</ul>

<div class="month">

<ul>

<li class="prev">&#10094;</li>

<li class="next">&#10095;</li>

<li>July<br><span style="font-size:18px">2020</span></li>

</ul>

</div>

<ul class="weekdays">

<li>Mo</li>

<li>Tu</li>

<li>We</li>

<li>Th</li>

<li>Fr</li>

<li>Sa</li>

<li>Su</li>

</ul>

<ul class="days">

<li></li>

<li></li>

<li>1</li>

<li>2</li>

<li>3</li>

<li>4</li>

<li>5</li>

<li>6</li>

<li>7</li>

<li>8</li>

<li>9</li>

<li>10</li>

<li>11</li>

<li>12</li>

<li>13</li>

<li>14</li>

<li>15</li>

<li>16</li>

<li>17</li>

<li>18</li>

<li>19</li>

<li>20</li>

<li>21</li>

<li>22</li>

<li>23</li>

<li>24</li>

<li>25</li>

<li>26</li>

<li>27</li>

<li>28</li>

<li>29</li>

<li>30</li>

<li>31</li>

</ul>

<div class="month">

<ul>

<li class="prev">&#10094;</li>

<li class="next">&#10095;</li>

<li>August<br><span style="font-size:18px">2020</span></li>

</ul>

</div>

<ul class="weekdays">

<li>Mo</li>

<li>Tu</li>

<li>We</li>

<li>Th</li>

<li>Fr</li>

<li>Sa</li>

<li>Su</li>

</ul>

<ul class="days">

<li></li>

<li></li>

<li></li>

<li></li>

<li></li>

<li>1</li>

<li>2</li>

<li>3</li>

<li>4</li>

<li>5</li>

<li>6</li>

<li>7</li>

<li>8</li>

```
<li>9</li>
<li>10</li>
<li>11</li>
<li>12</li>
<li>13</li>
<li>14</li>
<li>15</li>
<li>16</li>
<li>17</li>
<li>18</li>
<li>19</li>
<li>20</li>
<li>21</li>
<li>22</li>
<li>23</li>
<li>24</li>
<li>25</li>
<li>26</li>
<li>27</li>
<li>28</li>
<li>29</li>
<li>30</li>
<li>31</li>
</ul>
<div class="month">
  <ul>
    <li class="prev">&#10094;</li>
    <li class="next">&#10095;</li>
    <li>September<br><span style="font-size:18px">2020</span></li>
  </ul>
</div>
```

```
<ul class="weekdays">
```

```
<li>Mo</li>
```

```
<li>Tu</li>
```

```
<li>We</li>
```

```
<li>Th</li>
```

```
<li>Fr</li>
```

```
<li>Sa</li>
```

```
<li>Su</li>
```

```
</ul>
```

```
<ul class="days">
```

```
<li></li>
```

```
<li>1</li>
```

```
<li>2</li>
```

```
<li>3</li>
```

```
<li>4</li>
```

```
<li>5</li>
```

```
<li>6</li>
```

```
<li>7</li>
```

```
<li>8</li>
```

```
<li>9</li>
```

```
<li>10</li>
```

```
<li>11</li>
```

```
<li>12</li>
```

```
<li>13</li>
```

```
<li>14</li>
```

```
<li>15</li>
```

```
<li>16</li>
```

```
<li>17</li>
```

```
<li>18</li>
```

```
<li>19</li>
```

```
<li>20</li>
```

<li>21</li>

<li>22</li>

<li>23</li>

<li>24</li>

<li>25</li>

<li>26</li>

<li>27</li>

<li>28</li>

<li>29</li>

<li>30</li>

</ul>

<div class="month">

<ul>

<li class="prev">&#10094;</li>

<li class="next">&#10095;</li>

<li>October<br><span style="font-size:18px">2020</span></li>

</ul>

</div>

<ul class="weekdays">

<li>Mo</li>

<li>Tu</li>

<li>We</li>

<li>Th</li>

<li>Fr</li>

<li>Sa</li>

<li>Su</li>

</ul>

<ul class="days">

<li></li>

<li></li>

<li></li>

<li>1</li>

<li>2</li>

<li>3</li>

<li>4</li>

<li>5</li>

<li>6</li>

<li>7</li>

<li>8</li>

<li>9</li>

<li>10</li>

<li>11</li>

<li>12</li>

<li>13</li>

<li>14</li>

<li>15</li>

<li>16</li>

<li>17</li>

<li>18</li>

<li>19</li>

<li>20</li>

<li>21</li>

<li>22</li>

<li>23</li>

<li>24</li>

<li>25</li>

<li>26</li>

<li>27</li>

<li>28</li>

<li>29</li>

<li>30</li>

<li>31</li>



</ul>

<div class="month">

<ul>

<li class="prev">&#10094;</li>

<li class="next">&#10095;</li>

<li>November<br><span style="font-size:18px">2020</span></li>

</ul>

</div>

<ul class="weekdays">

<li>Mo</li>

<li>Tu</li>

<li>We</li>

<li>Th</li>

<li>Fr</li>

<li>Sa</li>

<li>Su</li>

</ul>

<ul class="days">

<li></li>

<li></li>

<li></li>

<li></li>

<li></li>

<li></li>

<li>1</li>

<li>2</li>

<li>3</li>

<li>4</li>

<li>5</li>

<li>6</li>

<li>7</li>

```
<li>8</li>
<li>9</li>
<li>10</li>
<li>11</li>
<li>12</li>
<li>13</li>
<li>14</li>
<li>15</li>
<li>16</li>
<li>17</li>
<li>18</li>
<li>19</li>
<li>20</li>
<li>21</li>
<li>22</li>
<li>23</li>
<li>24</li>
<li>25</li>
<li>26</li>
<li>27</li>
<li>28</li>
<li>29</li>
<li>30</li>
</ul>
<div class="month">
  <ul>
    <li class="prev">&#10094;</li>
    <li class="next">&#10095;</li>
    <li>December<br><span style="font-size:18px">2020</span></li>
  </ul>
</div>
```

```
<ul class="weekdays">
```

```
<li>Mo</li>
```

```
<li>Tu</li>
```

```
<li>We</li>
```

```
<li>Th</li>
```

```
<li>Fr</li>
```

```
<li>Sa</li>
```

```
<li>Su</li>
```

```
</ul>
```

```
<ul class="days">
```

```
<li></li>
```

```
<li>1</li>
```

```
<li>2</li>
```

```
<li>3</li>
```

```
<li>4</li>
```

```
<li>5</li>
```

```
<li>6</li>
```

```
<li>7</li>
```

```
<li>8</li>
```

```
<li>9</li>
```

```
<li>10</li>
```

```
<li>11</li>
```

```
<li>12</li>
```

```
<li>13</li>
```

```
<li>14</li>
```

```
<li>15</li>
```

```
<li>16</li>
```

```
<li>17</li>
```

```
<li>18</li>
```

```
<li>19</li>
```

```
<li>20</li>
```

```
<li>21</li>
<li>22</li>
<li>23</li>
<li>24</li>
<li>25</li>
<li>26</li>
<li>27</li>
<li>28</li>
<li>29</li>
<li>30</li>
<li>31</li>
</ul>
</ul>
</body>
</html>
```

### Style(CSS)

```
ul {list-style-type: none;}
```

```
body {font-family: Verdana, sans-serif;}
```

```
.month {
  padding: 70px 25px;
  width: 100%;
  background: #1abc9c;
  text-align: center;
}
```

```
.month ul {
  margin: 0;
  padding: 0;
}
```

```
.month ul li {
  color: white;
```

```
font-size: 20px;

text-transform: uppercase;

letter-spacing: 3px;
}

.month .prev {

float: left;

padding-top: 10px;
}

.month .next {

float: right;

padding-top: 10px;
}

.weekdays {

margin: 0;

padding: 10px 0;

background-color: #ddd;
}

.weekdays li {

display: inline-block;

width: 13.6%;

color: #666;

text-align: center;
}

.days {

padding: 10px 0;

background: #eee;

margin: 0;
}

.days li {

list-style-type: none;

display: inline-block;
```

```

width: 13.6%;

text-align: center;

margin-bottom: 5px;

font-size: 12px;

color: #777;

}

.days li .active {

padding: 5px;

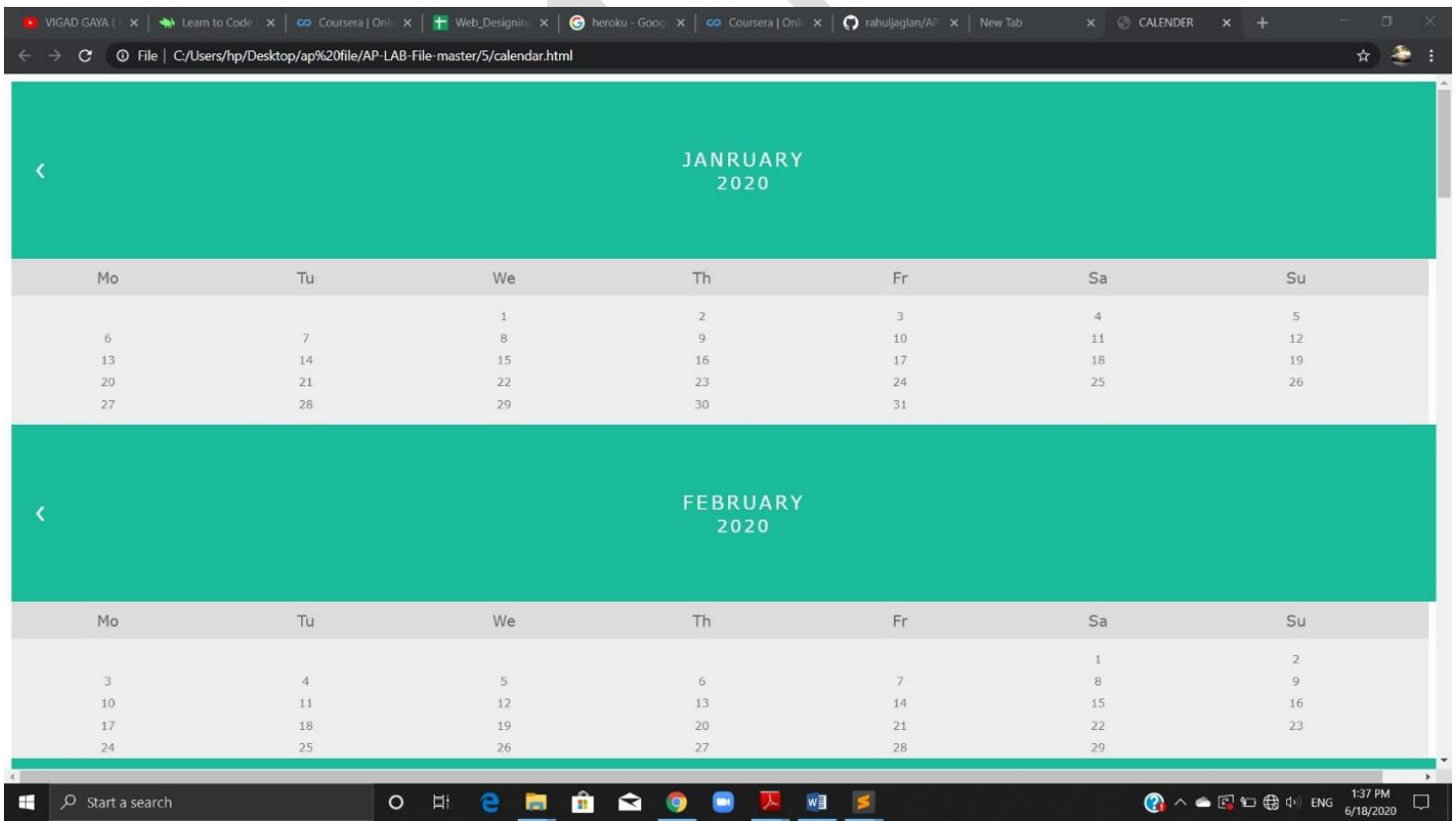
background: #1abc9c;

color: white !important

}

```

## OUTPUT



VIGAD GAYA | Learn to Code | Coursera | Onl... | Web\_Design... | heroku - Goog... | Coursera | Onl... | rahuljaglan/AI... | New Tab | CALENDER

File | C:/Users/hp/Desktop/ap%20file/AP-LAB-File-master/5/calendar.html

### MARCH 2020

Mo	Tu	We	Th	Fr	Sa	Su
						1
2	3	4	5	6	7	8
9	10	11	12	13	14	15
16	17	18	19	20	21	22
23	24	25	26	27	28	29
30	31					

### APRIL 2020

Mo	Tu	We	Th	Fr	Sa	Su
		1	2	3	4	5
6	7	8	9	10	11	12
13	14	15	16	17	18	19
20	21	22	23	24	25	26
27	28	29	30			

Start a search

1:37 PM 6/18/2020

VIGAD GAYA | Learn to Code | Coursera | Onl... | Web\_Design... | heroku - Goog... | Coursera | Onl... | rahuljaglan/AI... | New Tab | CALENDER

File | C:/Users/hp/Desktop/ap%20file/AP-LAB-File-master/5/calendar.html

### MAY 2020

Mo	Tu	We	Th	Fr	Sa	Su
				1	2	3
4	5	6	7	8	9	10
11	12	13	14	15	16	17
18	19	20	21	22	23	24
25	26	27	28	29	30	31

### JUNE 2020

Mo	Tu	We	Th	Fr	Sa	Su
1	2	3	4	5	6	7
8	9	10	11	12	13	14
15	16	17	18	19	20	21
22	23	24	25	26	27	28
29	30					

Start a search

1:38 PM 6/18/2020

VIGAD GAYA | x | Learn to Code | x | Coursera | Onli | x | Web\_Designin | x | heroku - Goog | x | Coursera | Onli | x | rahuljaglan/Ai | x | New Tab | x | CALENDER | x | +

File | C:/Users/hp/Desktop/ap%20file/AP-LAB-File-master/5/calendar.html

< JULY 2020 >

Mo	Tu	We	Th	Fr	Sa	Su
6	7	1	2	3	4	5
13	14	8	9	10	11	12
20	21	15	16	17	18	19
27	28	22	23	24	25	26
		29	30	31		

< AUGUST 2020 >

Mo	Tu	We	Th	Fr	Sa	Su
3	4	5	6	7	1	2
10	11	12	13	14	8	9
17	18	19	20	21	15	16
24	25	26	27	28	22	23
31					29	30

Start a search

1:38 PM 6/18/2020

VIGAD GAYA | x | Learn to Code | x | Coursera | Onli | x | Web\_Designin | x | heroku - Goog | x | Coursera | Onli | x | rahuljaglan/Ai | x | New Tab | x | CALENDER | x | +

File | C:/Users/hp/Desktop/ap%20file/AP-LAB-File-master/5/calendar.html

< SEPTEMBER 2020 >

Mo	Tu	We	Th	Fr	Sa	Su
7	1	2	3	4	5	6
14	8	9	10	11	12	13
21	15	16	17	18	19	20
28	22	23	24	25	26	27
	29	30				

< OCTOBER 2020 >

Mo	Tu	We	Th	Fr	Sa	Su
5	6	7	1	2	3	4
12	13	14	8	9	10	11
19	20	21	15	16	17	18
26	27	28	22	23	24	25
			29	30	31	

Start a search

1:38 PM 6/18/2020



VIGAD GAY x Learn to Co x Coursera | C x Web\_Design x heroku - G x Coursera | C x rahuljaglan x How To Mail x HTML Style x CALENDER x

File | C:/Users/hp/Desktop/ap%20file/AP-LAB-File-master/5/calendar.html

### NOVEMBER 2020

Mo	Tu	We	Th	Fr	Sa	Su
						1
2	3	4	5	6	7	8
9	10	11	12	13	14	15
16	17	18	19	20	21	22
23	24	25	26	27	28	29
30						

### DECEMBER 2020

Mo	Tu	We	Th	Fr	Sa	Su
	1	2	3	4	5	6
7	8	9	10	11	12	13
14	15	16	17	18	19	20
21	22	23	24	25	26	27
28	29	30	31			

Start a search

1:32 PM 6/18/2020 ENG

## PROBLEM STATEMENT

### Understanding JavaScript

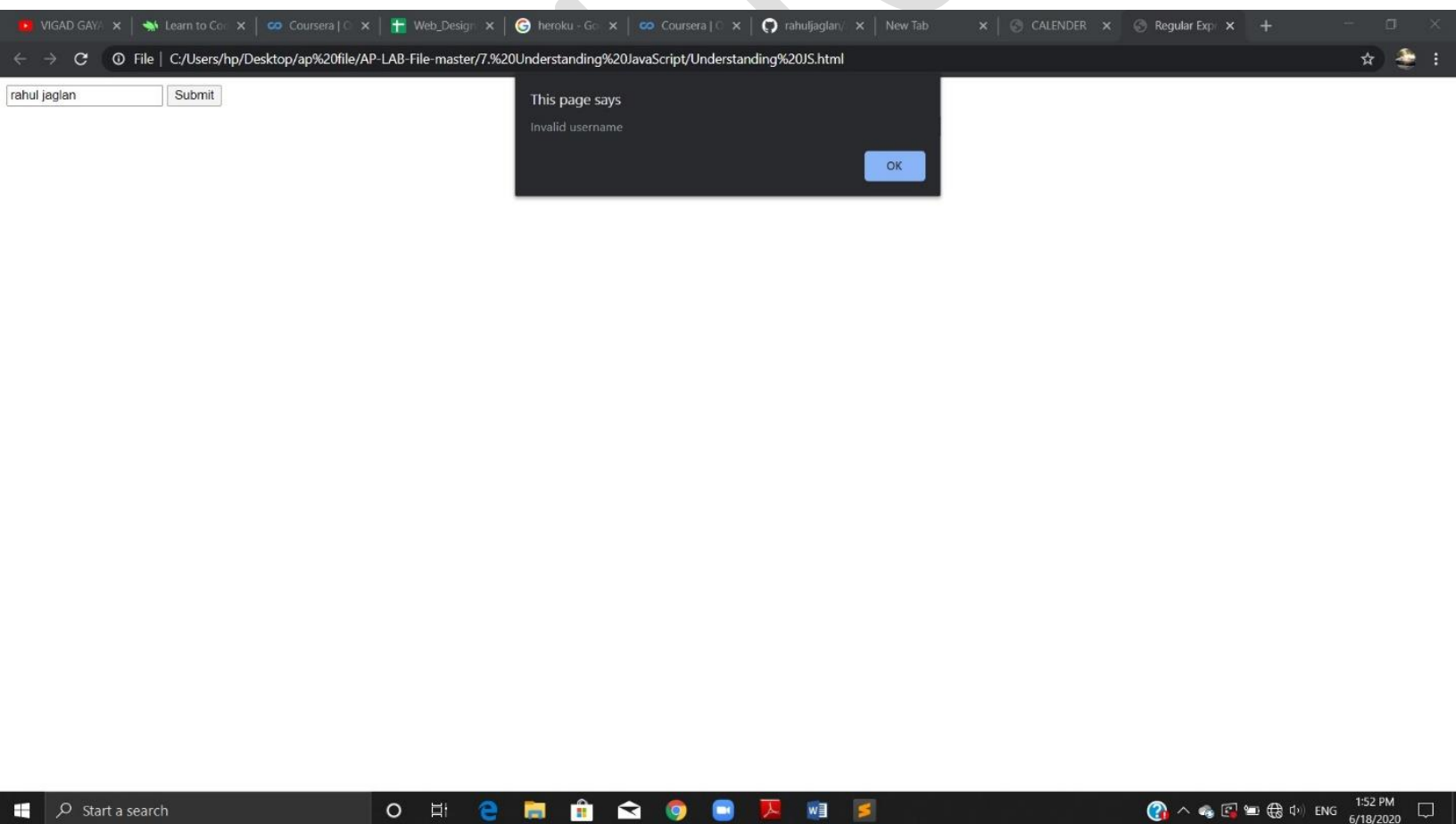
#### CODE

```
<!DOCTYPE html>
<html>
<head>
  <title>Regular Expression</title>
  <script type="text/javascript">
    function validate()
    {
      var username=document.getElementById("uname").value;
      var regx=/A00/;
      if(regx.test(username))
      {
        alert("valid username");
      }
      else
      {
        alert("Invalid username");
      }
    }
  </script>
```

```
</head>
<body>
<form action="message.html">
    <input type="text" id="uname" placeholder="username"/>
    <button onclick="validate()">Submit</button>
</form>

</body>
</html>
```

## OUTPUT



## **PROBLEM STATEMENT**

Creating a web page using back end in php and front end in js

### **CODE**

(HTML)

```
<!DOCTYPE html>

<html>

  <head>

    <title>PHP Server Side Form Validation and JS client side validation</title>

    <script
src="https://ajax.googleapis.com/ajax/libs/jquery/2.2.0/jquery.min.js"></script>

    <link
                                                                    rel="stylesheet"
href="https://maxcdn.bootstrapcdn.com/bootstrap/3.3.6/css/bootstrap.min.css"
/>

    <script
src="https://maxcdn.bootstrapcdn.com/bootstrap/3.3.6/js/bootstrap.min.js"></s
cript>

    <script type="text/javascript">

document.getElementById("registerbtn").addEventListener("click",function(e){
  var fieldValue=document.getElementById("name").value;
  if(fieldValue==null || fieldValue== ""){
    e.preventDefault();
```

```
    alert("you must enter a username");
}
});
</script>
</head>
<body>
    <br />
    <div class="container" style="width:500px;">
        <h3 class="text-center">PHP Server Side Form Validation and JS client side
validation</h3>
        <form      method="POST"      action="http://localhost/AP/form.php"
name="regform" onsubmit="return validate()">
            <div class="form-group">
                <label>Enter Name<span class="text-danger">*</span></label>
                <input type="text" name="name" id="name" class="form-control"
maxlength="75" />
                <span class="text-danger"><?php echo $name_error; ?></span>
            </div>
            <div class="form-group">
                <label>Enter Email<span class="text-danger">*</span></label>
                <input      type="text"      name="email"      class="form-control"
maxlength="150" />
                <span class="text-danger"><?php echo $email_error; ?></span>
            </div>
            <div class="form-group">
                <label>Select Gender<span class="text-danger">*</span></label>
```

```
<div class="radio">
    <input type="radio" name="gender" value="Male" />Male
</div>
<div class="radio">
    <input type="radio" name="gender" value="Female" />Female
</div>
<span class="text-danger"><?php echo $gender_error; ?></span>
</div>
<div class="form-group">
    <button    type="submit"    name="submit"    id="registerbtn"
value="Submit" class="btn btn-info">Submit</button>
</div>
</form>
<div><?php echo $output; ?></div>
</div>
<br />
</body>
</html>
```

(PHP)

```
<?php
$name_error = "";
$email_error = "";
$gender_error = "";
$output = "";
if(isset($_POST["submit"]))
{
    if(empty($_POST["name"]))
    {
        $name_error = "<p>Please Enter Name</p>";
    }
    else
    {
        if(!preg_match("/^[a-zA-Z ]*$/", $_POST["name"]))
        {
            $name_error = "<p>Only Letters and whitespace allowed</p>";
        }
    }
}
if(empty($_POST["email"]))
{
    $email_error = "<p>Please Enter Email</p>";
}
```

```
else
{
    if(!filter_var($_POST["email"], FILTER_VALIDATE_EMAIL))
    {
        $email_error = "<p>Invalid Email format</p>";
    }
}
if(empty($_POST["gender"]))
{
    $gender_error = "<p>Please Enter your Gender</p>";
}
if($name_error == "" && $email_error == "" && $gender_error == "")
{
    $output = '<p><label>Output-</label></p>
    <p>Your Name is '.$_POST["name"].'</p>
    <p>Your Email is '.$_POST["email"].'</p>
    <p>Your Gender is '.$_POST["gender"].'</p>
    ';
}
}
?>
<!DOCTYPE html>
<html>
    <head>
```



```
<title>PHP Server Side Form Validation and JS client side validation</title>

<script
src="https://ajax.googleapis.com/ajax/libs/jquery/2.2.0/jquery.min.js"></script>

<link rel="stylesheet"
href="https://maxcdn.bootstrapcdn.com/bootstrap/3.3.6/css/bootstrap.min.css"
/>

<script
src="https://maxcdn.bootstrapcdn.com/bootstrap/3.3.6/js/bootstrap.min.js"></s
cript>

<script type="text/javascript">

document.getElementById("registerbtn").addEventListener("click",function(e){
    var fieldValue=document.getElementById("name").value;
    if(fieldValue==null || fieldValue== ""){
        e.preventDefault();
        alert("you must enter a username");
    }
    });
</script>
</head>
<body>
    <br />
    <div class="container" style="width:500px;">

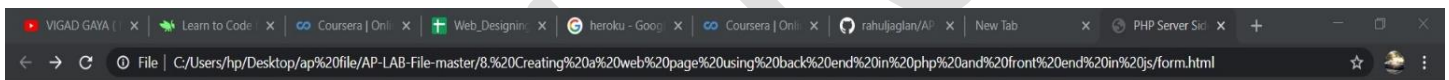
        <h3 class="text-center">PHP Server Side Form Validation and JS client
side validation</h3>

        <form method="POST" action="http://localhost/AP/form.php"
name="regform" onsubmit="return validate()">
```

```
<div class="form-group">
    <label>Enter Name<span class="text-danger">*</span></label>
    <input type="text" name="name" id="name" class="form-control"
maxlength="75" />
    <span class="text-danger"><?php echo $name_error; ?></span>
</div>
<div class="form-group">
    <label>Enter Email<span class="text-danger">*</span></label>
    <input type="text" name="email" class="form-control"
maxlength="150" />
    <span class="text-danger"><?php echo $email_error; ?></span>
</div>
<div class="form-group">
    <label>Select Gender<span class="text-danger">*</span></label>
    <div class="radio">
        <input type="radio" name="gender" value="Male" />Male
    </div>
    <div class="radio">
        <input type="radio" name="gender" value="Female" />Female
    </div>
    <span class="text-danger"><?php echo $gender_error; ?></span>
</div>
<div class="form-group">
    <button type="submit" name="submit" id="registerbtn"
value="Submit" class="btn btn-info">Submit</button>
```

```
</div>
</form>
<div><?php echo $output; ?></div>
</div>
<br />
</body>
</html>
```

## OUTPUT



### PHP Server Side Form Validation and JS client side validation

Enter Name\*

Enter Email\*

Select Gender\*

- ☐ Male  
☐ Female

Submit

11911051

11911051