

E-COMMERCE SALES DASHBOARD

Segment

Consumer

Corporate

Home Office

YTD Sales

\$11.53M

-0.83% ▼



YTD Profit

\$1.34M

4.50% ▲



YTD Quantity

#107.2K

-7.29% ▼



YTD Profit Margin

11.58%

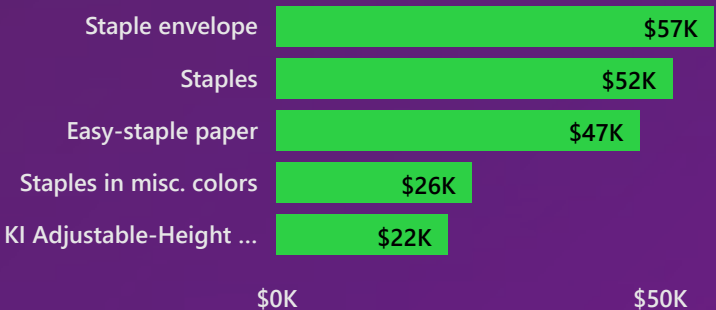
5.37% ▲



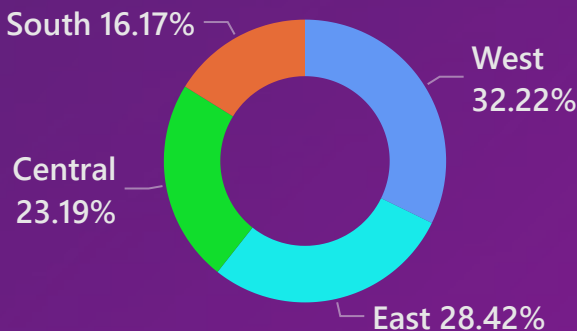
Sales By Category

Category	YTD_Sales	PYTD_Sales	YoY_Sales	Trend
Office Supplies	\$6.92M	7.00M	-1.22%	▼
Furniture	\$2.52M	2.50M	0.73%	▲
Technology	\$2.10M	2.13M	-1.37%	▼

Top 5 Products by YTD Sales

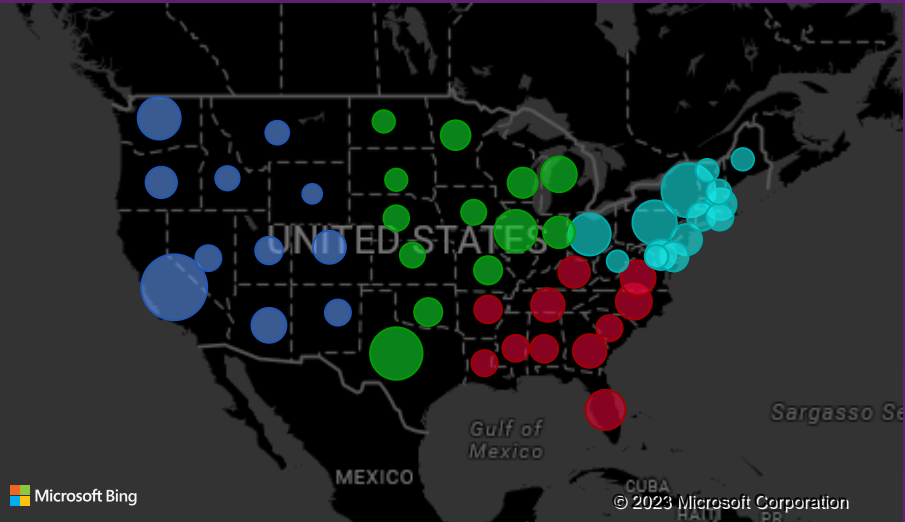


YTD_Sales by Region




Sales By State

customer_region ● Central ● East ● South ● West



Bottom 5 Products by YTD Sales



YTD_Sales by Ship Type

