



PIZZA SALES REPORT

JAN-15th To DEC-15th

Pizza Category

All

01-01-2015

31-12-2015

BUSIEST DAYS AND TIMES

Days

Orders are **highest** on weekends, Friday or Saturday evenings.

Monthly

There are **maximum** orders from July and January.

SALES PERFORMANCE

CATEGORY

Classic category contributes to **maximum** sales and total orders.

SIZE

Large size pizzas contributes to **maximum** sales



817.86K

Total revenue



38.31

Average order value



49.57K

Total pizzas sold



21350

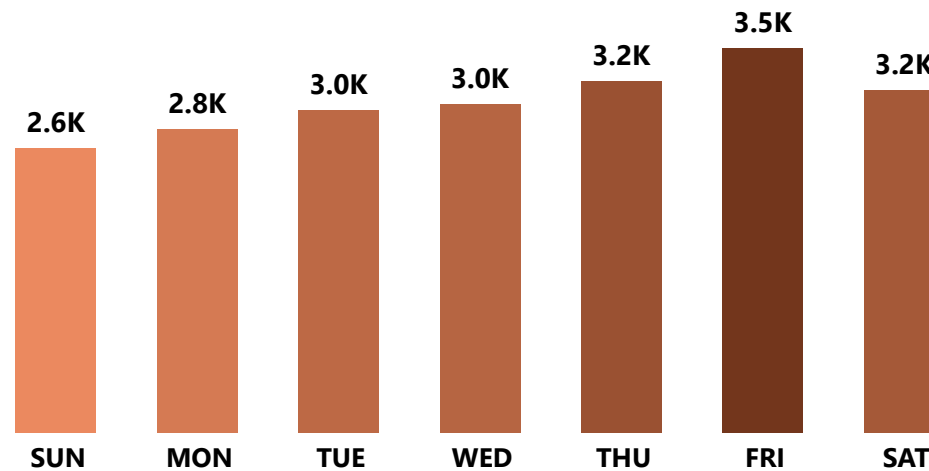
Total orders



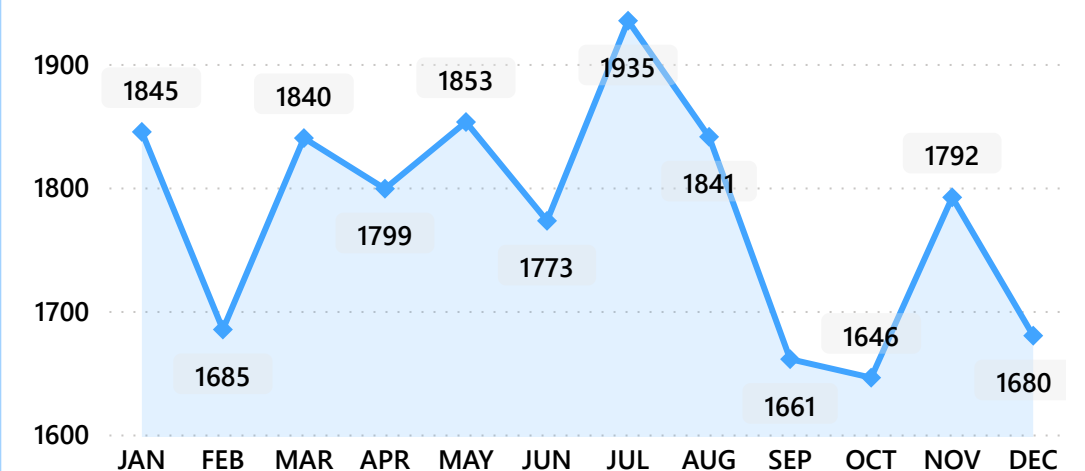
2.32

Average pizzas per order

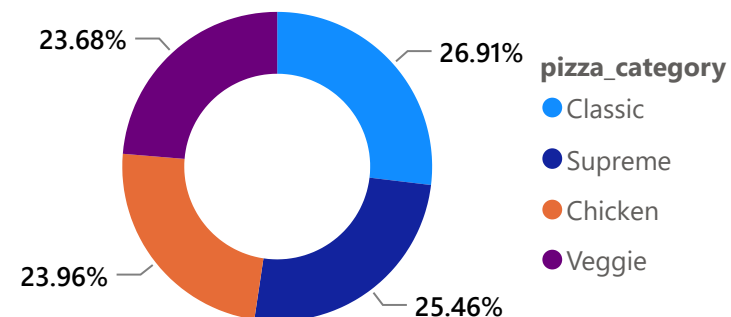
Daily Trend For Total Orders



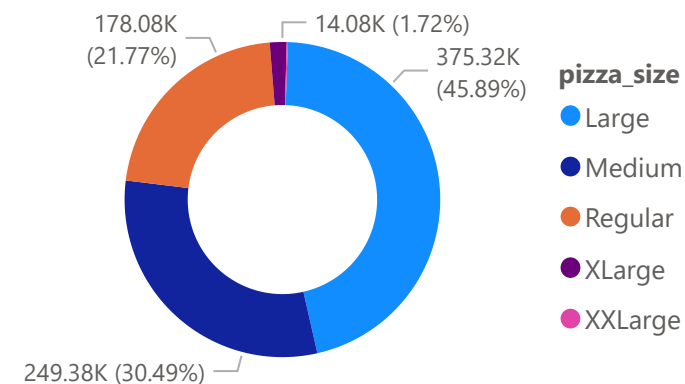
Monthly Trend For Total Orders



% of Sales by Pizza Category



% of Sales by Pizza Size



Total Pizzas Sold by Pizza Category

