

Credit Card Transaction Report

Revenue

55M

Interest

7.8M

Transaction

44.5M

Volume

655.7K

WOW_Rev

-12.8%

Week_Start_Date

All

Created by Rahul Padwani

Silver

Blue

Gold

Platinum

Med

Low

High

Q2

Q3

Q1

Q4

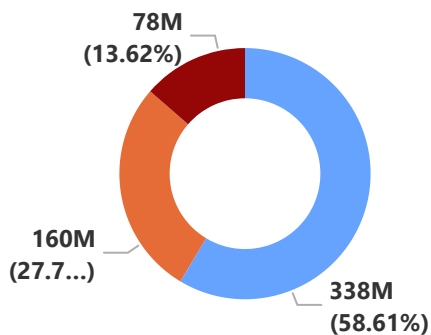
F

M

Card Category	Total Revenue	Total Transaction	Interest Earned
Platinum	1135608	953314	161629
Gold	2454073	2024078	373784
Silver	5586343	4586746	812081
Blue	46139521	36957875	6495888
Total	55315545	44522013	7843382

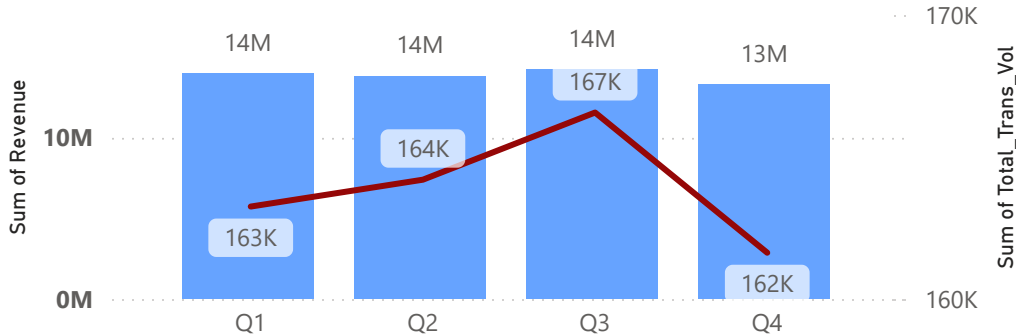
Group by Income

High Med Low

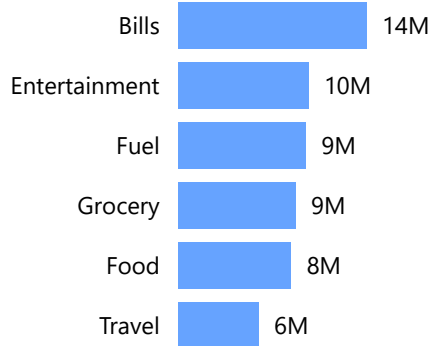


QTR Revenue and Total Volume

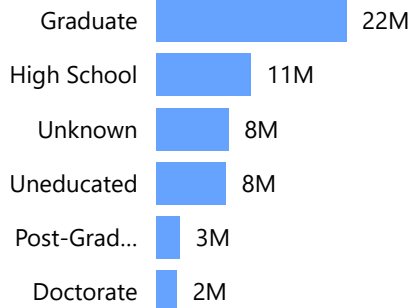
Sum of Revenue Sum of Total_Trans_Vol



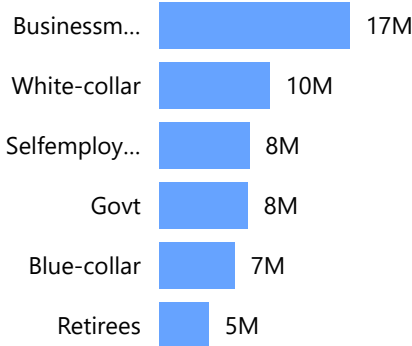
Revenue by Expenditure Type



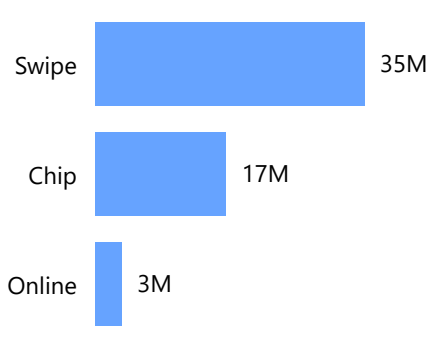
Revenue by Level of Education



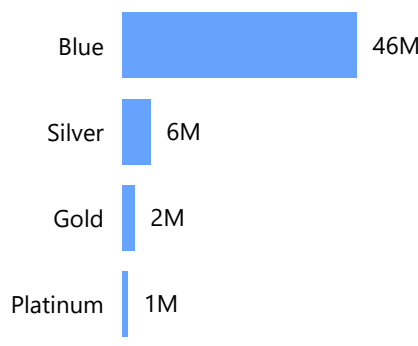
Revenue by Job Type



Revenue by Transaction Type



Revenue by Card Type



Credit Card Customer Report

Created by Rahul Padwani

Week_Start_Date

All

Silver

Blue

Gold

Platinum

Q2

Q3

Q1

Q4

Revenue
55M

Total_Interest
8M

Income
576M

Age
46

CSS
3.2

M30.22M

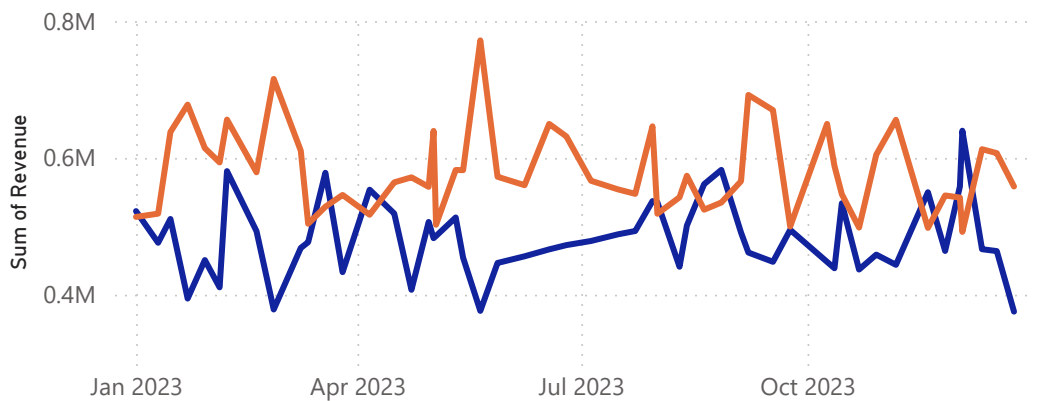
F25.09M

Swipe

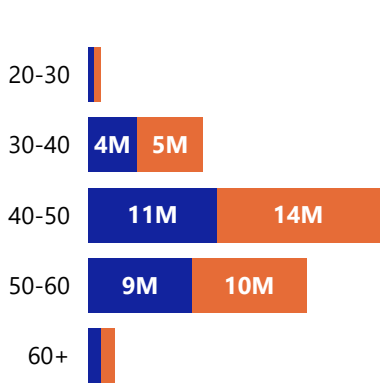
Online

Chip

Revenue by Week



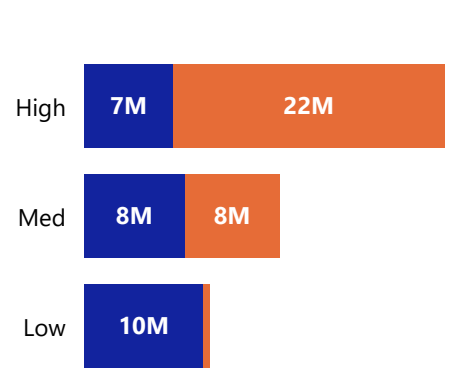
Revenue by Age Group



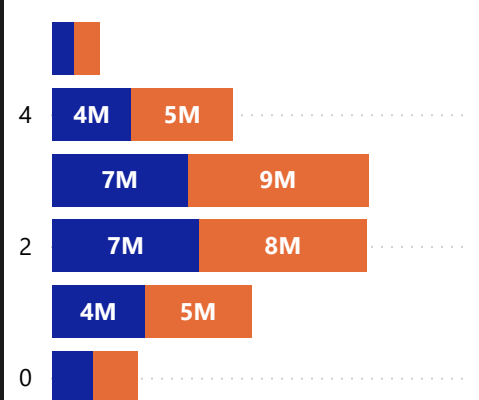
Customer_Job Total Revenue Sum of Income Interest Earned

Retirees	4535195	48675030	630359
Blue-collar	6904307	72262158	952801
Selfemployeed	8261781	75313288	1119742
Govt	8111727	88773989	1160016
White-collar	10114685	103930055	1441074
Businessman	17387850	186959919	2539390
Total	55315545	575914439	7843382

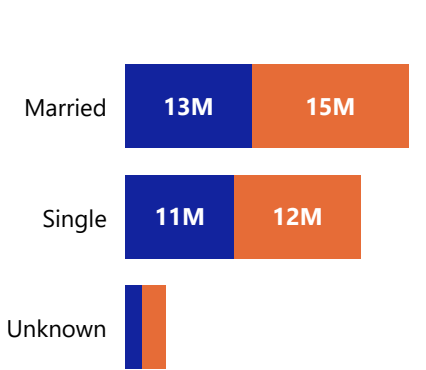
Revenue by Income Group



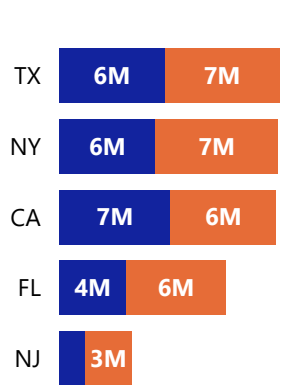
Revenue by Income Group



Revenue by Marital Status



Top 5 States



Revenue by Education

