



Retrieved assembly work instructions for most similar database solid models

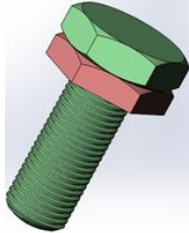
(a)

| Database Model 1 | |
|--------------------------------------|---|
| Get nut from rack |  |
| Get bolt | |
| Align the two | |
| Handstart nut onto bolt only halfway | |


(b)

| Database Model 2 | |
|--|---|
| Get nut from rack |  |
| Align nut and bolt | |
| Handstart nut onto bolt (only halfway) | |

(c)

| Database Model 3 | |
|---------------------------------|---|
| Get nut from rack |  |
| Handstart nut onto bolt | |
| Ensure nut touches head of bolt | |

(d)

| Database Model 4 | |
|---|---|
| Get nut |  |
| Get bolt | |
| Align nut and bolt | |
| Push nut onto bolt such that nut touches head of bolt | |