

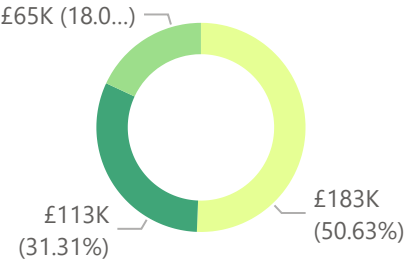


# Maven Rail Challenge (UK Train Rides)

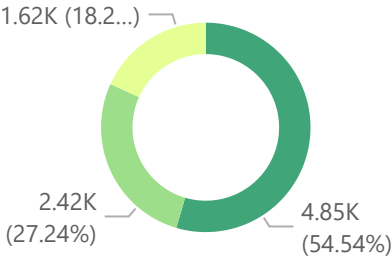


31653	27481	2292	1880	£741,921
Total Passenger	On Time	Delayed	Cancelled	Total Revenue

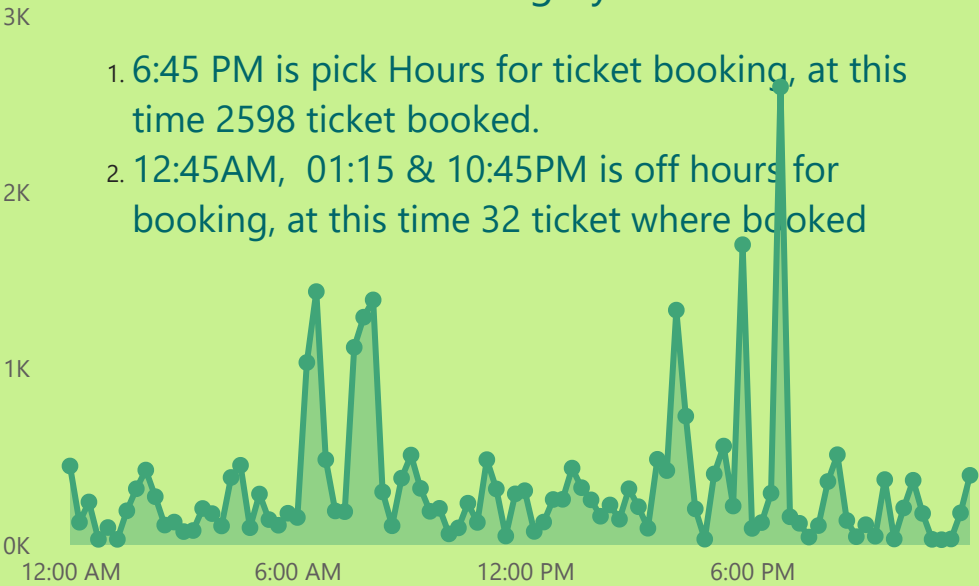
Top 3 Route by Revenue



Ticket by Type



Ticket booking by time



Route	Passenger	On Time	Delayed	Cancelled
Manchester - Liverpool	3984	3984	354	290
London Euston - Birmingham	3756	3756	242	211
London Kings Cross - York	3593	3593	131	198
London Paddington - Reading	3521	3521	66	286
London St Pancras - Birmingham	3198	3198		273
Liverpool - Manchester	2771	2771	107	124
London Euston - Manchester	667	667		45
Birmingham - London St Pancras	651	651		51
London Paddington - Oxford	422	422		63
London St Pancras - Leicester	321	321		16
York - Durham	225	225	16	17
York - Peterborough	220	220		22
Liverpool - London Euston	218	218	780	99
Reading - Swindon	216	216		12
Birmingham - Tamworth	210	210		17
Birmingham - Nuneaton	205	205		14
Liverpool - Crewe	188	188		5
Birmingham - Stafford	186	186		4
York - Doncaster	173	173	27	11
Birmingham - Liverpool	171	171		4
Manchester - Sheffield	170	170		1
London Kings Cross - Edinburgh	154	154		9
York - Edinburgh	149	149		4
Total	27481	27481	2292	1880

Dashboard

Revenue

Ticket

Performance

Design &  
Develop By  
Rahul Kumar



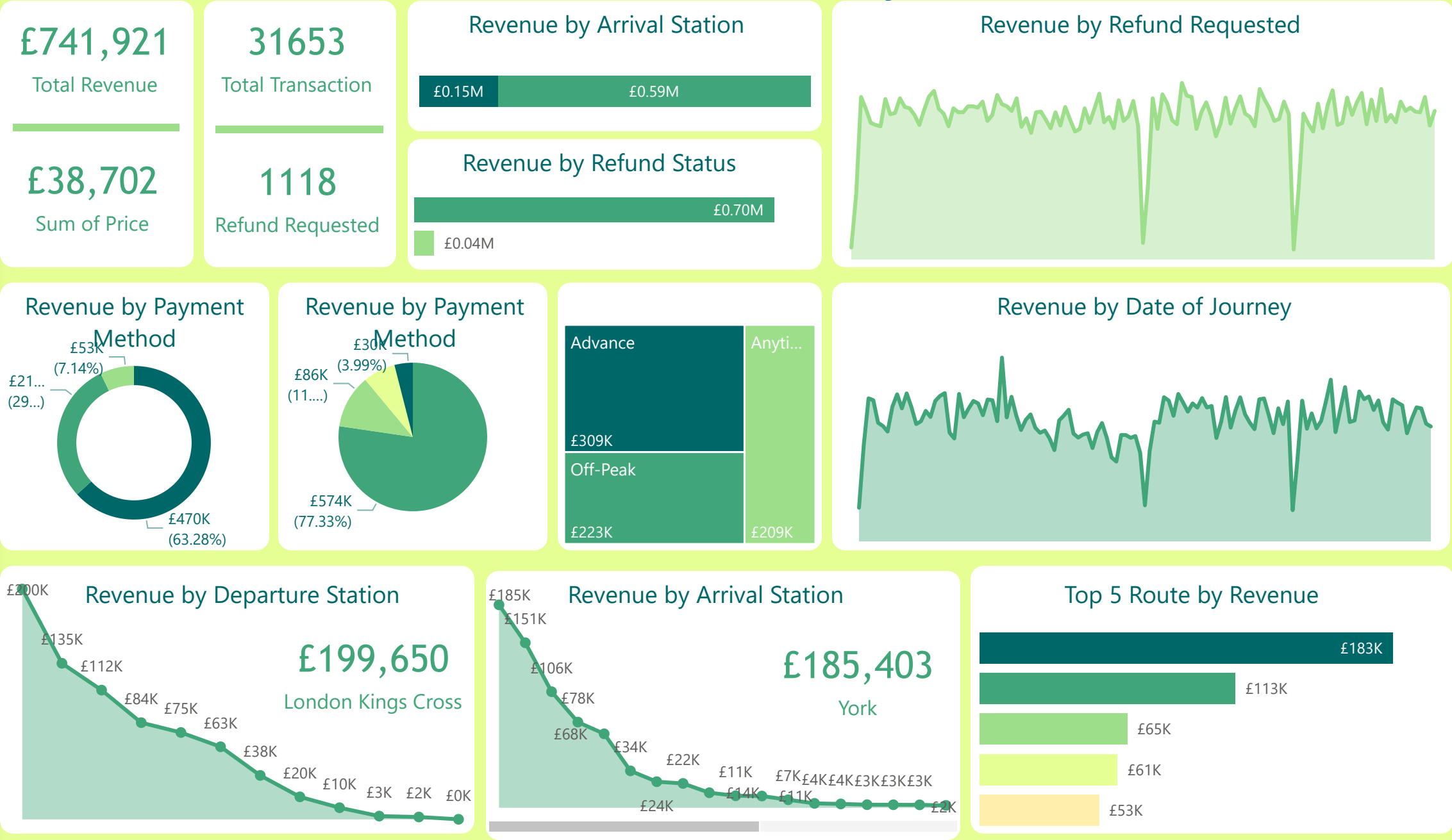


# UK Train Rides (Revenue Analysis)



- Dashboard
- Revenue
- Ticket
- Performance

Design & Develop By  
Rahul Kumar





# UK Train Rides (Ticket Analysis)



64

Total Route

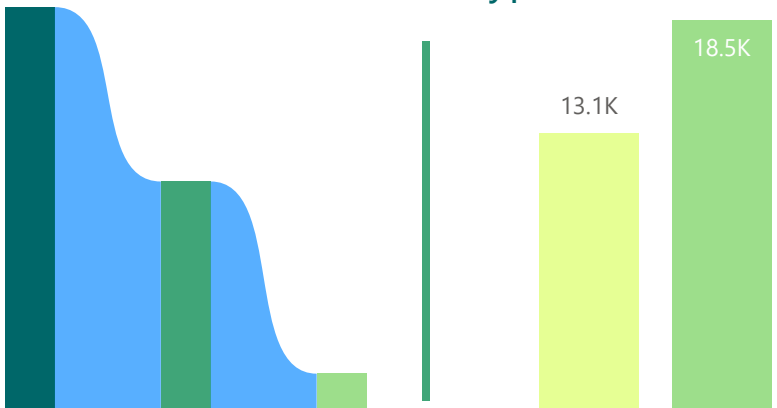
12

Departure Station

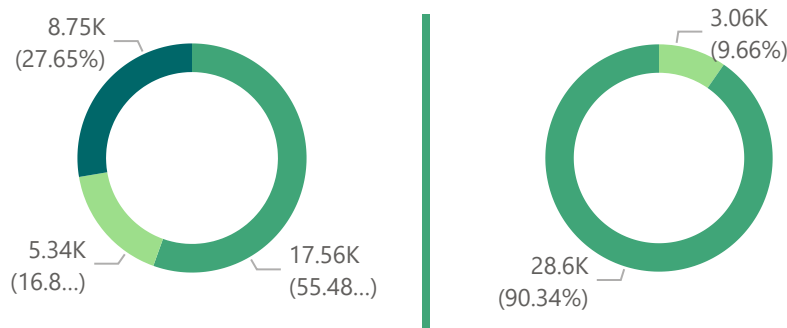
31

Arrival Destination

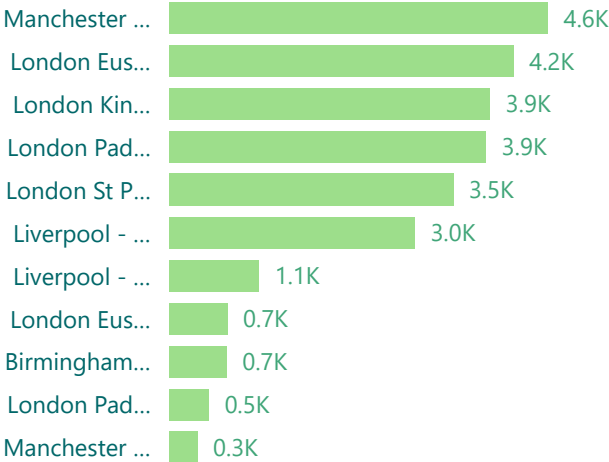
## Ticket Booked by Payment method & Purchase type



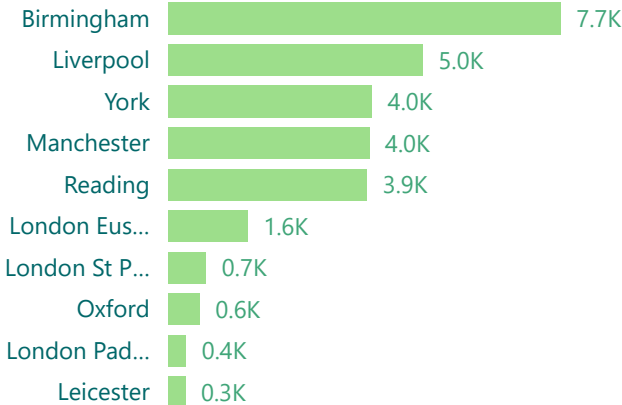
## Ticket Booked by Ticket Type & Ticket Class



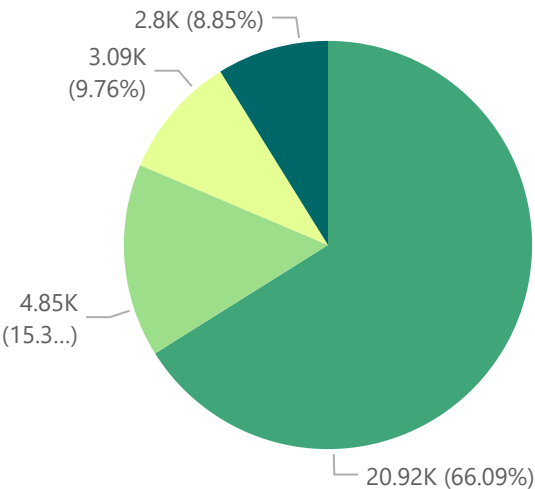
## Ticket Booked by Route



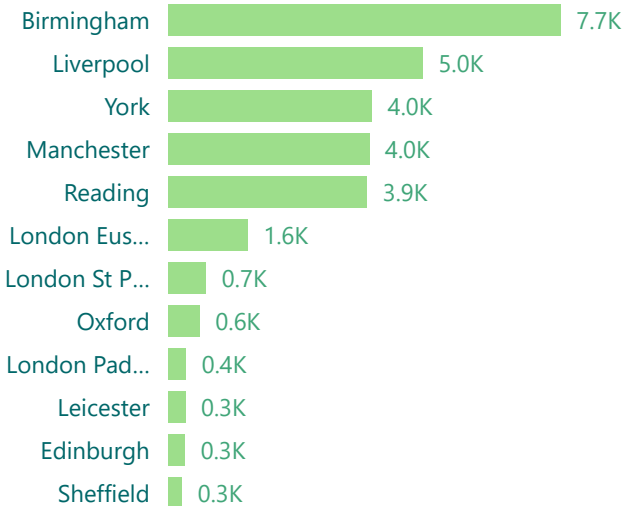
## Ticket Booked by Arrival Destination



## Ticket Booked by Rail Card



## Ticket Booked by Departure Destination



Dashboard

Revenue

Ticket

Performance

Design & Develop By  
Rahul Kumar





# UK Train Rides (Performance Analysis)



Dashboard

Revenue

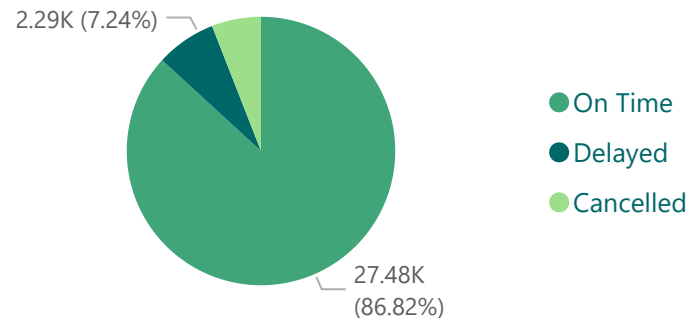
Ticket

Performance

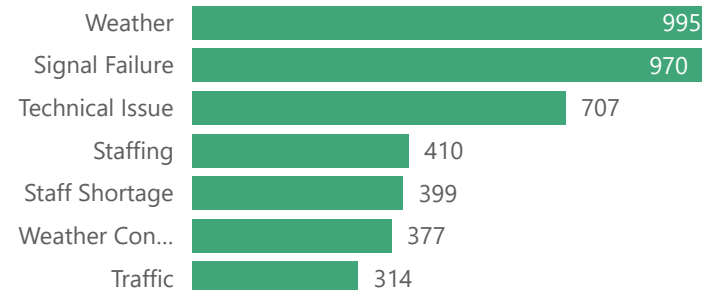
Design &  
Develop By  
**Rahul Kumar**



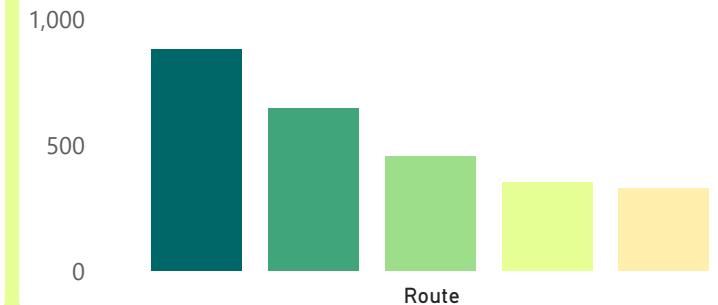
### Trip count by Journey Status



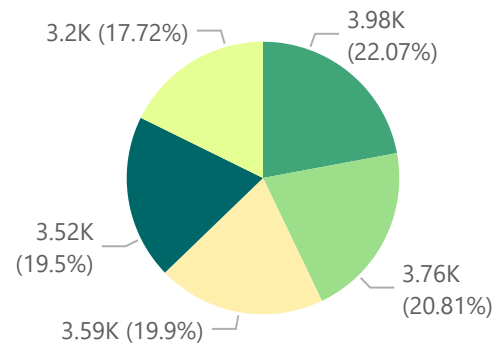
### Delayed By Reason



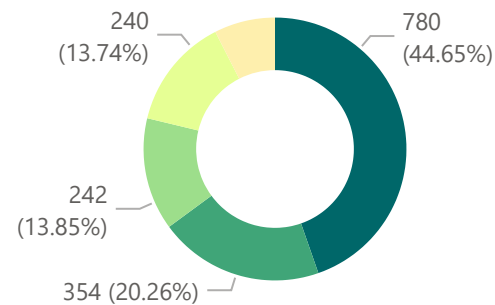
### Top 5 Route by Cancelled



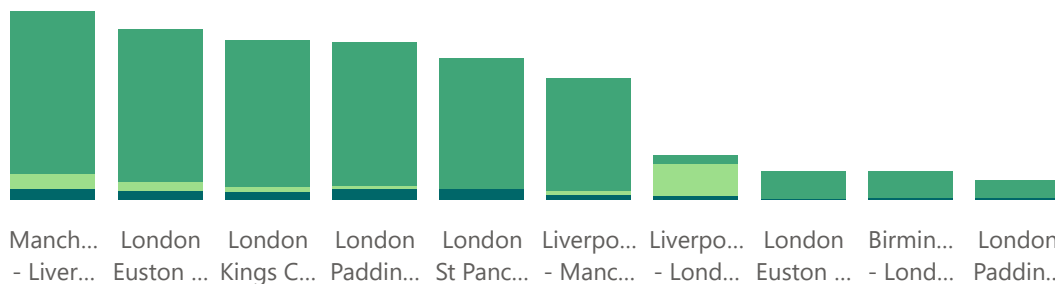
### Top 5 Route by On Time



### Top 5 Route by Delayed



### Journey Status



Route	Total Trip	On Time	Delayed	Cancelled
Birmingham - Coventry	65	60		5
Birmingham - Edinburgh	16	16		
Birmingham - Liverpool	175	171		4
Birmingham - London Euston	125	76	44	5
Birmingham - London Kings Cross	17	17		
Birmingham - London Paddington	32	28		4
Birmingham - London St Pancras	702	651		51
Birmingham - Manchester	224	110	96	18
Birmingham - Nuneaton	219	205		14
Birmingham - Reading	47	44		3
Birmingham - Stafford	190	186		4
Birmingham - Tamworth	227	210		17
Birmingham - Wolverhampton	32	29		3
Birmingham - York	65	65		
Bristol - Cardiff Central	16	16		
Edinburgh - London Kings Cross	51		51	
Liverpool - Birmingham	14	12		2
Liverpool - Crewe	193	188		5
Liverpool - Leeds	96	96		
Total	31653	27481	2292	1880