

HR Analytics Dashboard



Quick Summary

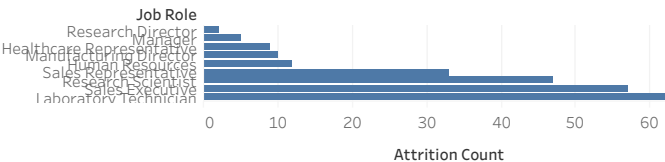
Attrition Count
237

Avg. Age
37


Avg. Monthly Income
6,503

Avg. Total Working Years
11

Attrition by Job Role



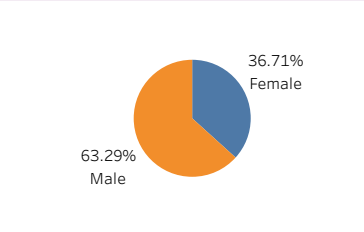
Attrition by years with current Manager



Attrition by Job role Vs Number of companies worked

Job Role	Num Companies Worked									
	0	1	2	3	4	5	6	7	8	9
Healthcare ...	1	3	0	1	1	1	0	2	0	0
Human Res...	3	4	0	0	2	0	1	0	0	2
Laboratory ...	3	31	4	5	3	5	2	6	1	2
Manager	0	2	1	0	0	1	0	1	0	0
Manufactur...	2	3	1	1	1	0	1	1	0	0
Research Di...	0	1	0	0	0	0	0	1	0	0
Research Sc...	6	19	3	1	3	3	6	1	0	5
Sales Execu...	5	12	6	5	7	6	5	3	5	3
Sales Repre...	3	23	1	3	0	0	1	2	0	

Attrition by Gender



Attrition by number of companies worked

