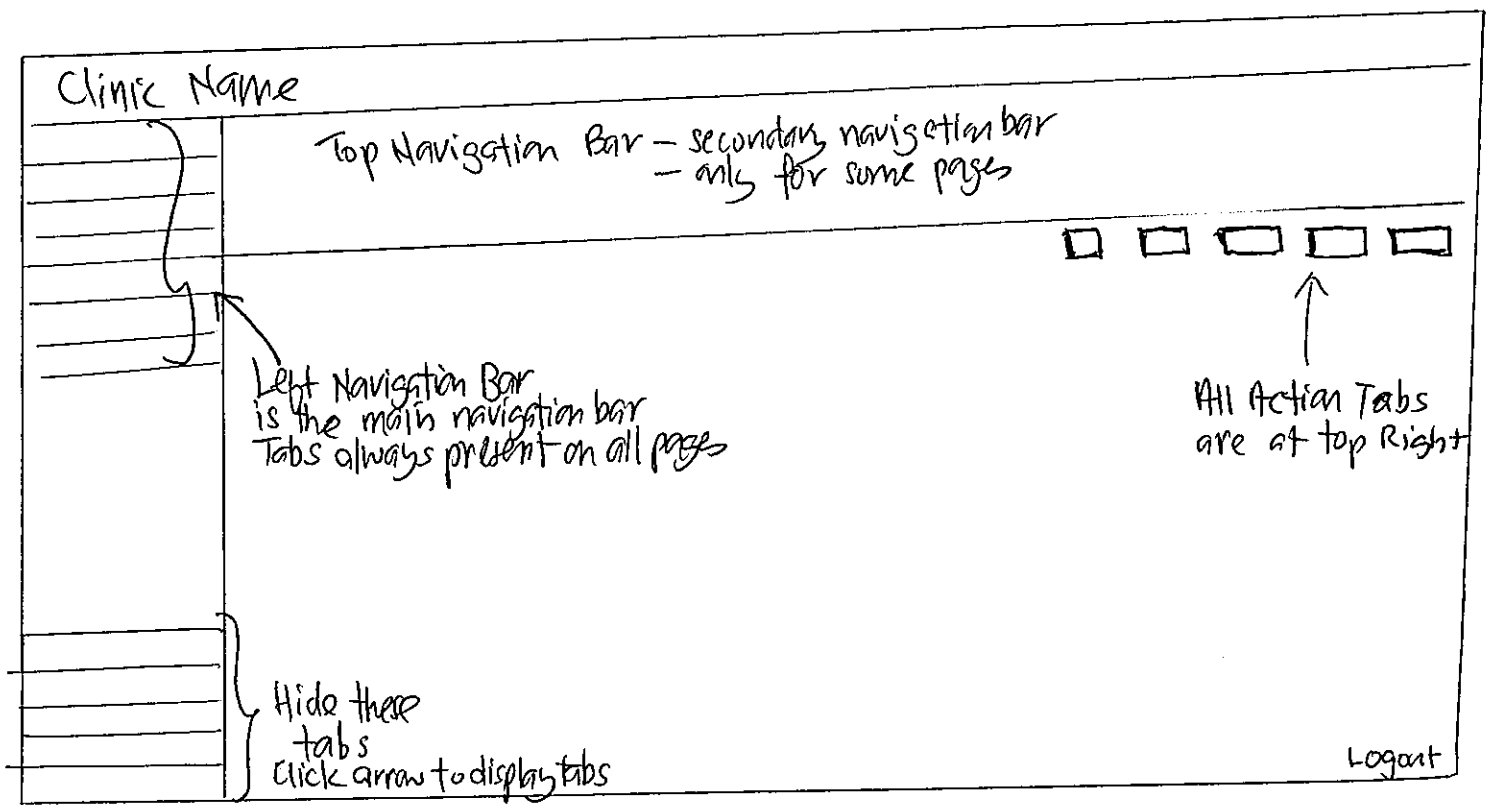
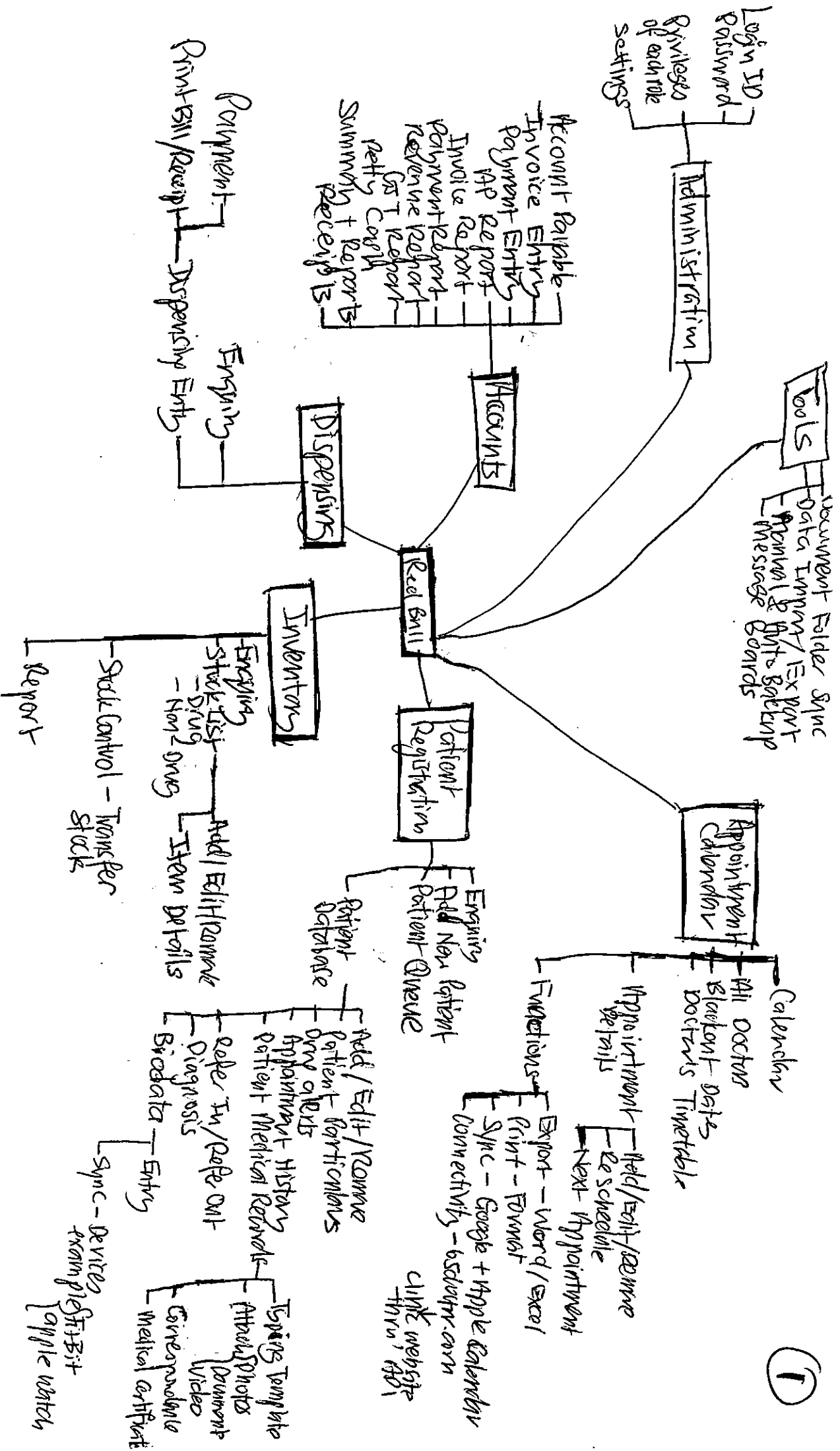


Instructions for HTML

- ① Follow Wire frame design + text precisely
Do not change the text
- ② Colour + Design scheme to follow Red Bull Calendar
- ③ Copy all text from wire frame to HTML
Instructions are in balloon ← do not copy text
this is instructions
- ④ Have consistent layout + design for all HTML page





LEFT

NAVIGATION

BAR

= Main/Primary Navigation Bar

= Tabs always present on all pages

Top Navigation Bar = secondary tabs = only present for certain pages



- Follow this general layout + format
- For prototype: use clinic name = Singapore Oncology Consultants (colour scheme = red like present - Red Bull)
- Note: In settings - can change clinic name
 - can change colour scheme

hide these tabs

click arrow to display tabs

TOP Right Tabs

All the Action Tabs are to be at TOP Right
example: delete/add/logout etc.

- Inventories
- Accounting
- Reports
- Administration
- Settings

CLINIC NAME = Singapore Oncology Consultants (can set in settings)

(3)

Dashboard

→ click goes to dashboard

Queue

→ click goes to queue

Appointments

→

Drop List Tabs

- Add Appointment
- Print Appointment
- Export Appointment
- Calendar
- All Doctors
- Blackout Date
- Doctor's Time Table

Patients

→

Drop List Tabs

- Add Patient
- Search Patient

Dispensing

→ Drop List Tabs

- Entry
- Enquiry

Payment

→ Drop List Tabs

- Account Plans

Medical Records

→

Programming done
6sdactor lab.com/programming/programmingpatient/

Tools

→

Drop List Tabs

- Entry
- Enquiry
- Transfer Stock

Functions
- tab to access software program
- Export
- Print

Inventory

Accounting

Reports

Administration

Settings

Programming done

6sdactor lab.com/feedback/

need to Add:

- ① sync with google & apple calendar
- ② connect to 6sdactor API

LOGOUT

CLINIC NAME -> Singapore Oncology Centre

Dashboard -> Click goes to Dashboard

Queue -> Click goes to Queue

Appointments

Patients

Dispensing

Payment

Medical Records

Tools

-> Click goes to Payment

-> Shows drop list Tabs - Add - Enquiry

-> Click goes to Tools

Inventory

Accounts

Reports

Administration

Settings

-> Click goes to Inventory

-> Click goes to Accounts

-> Click goes to Reports

-> Click goes to Administration

-> Click goes to Settings

Clinic Name : Singapore Community Health Centre

colours
colours

light blue
green

salmon red

add delete

Dashboard

QUEUE

Add to

Delete from

Print Queue

Notice Board

1-12

Queue

Appointments

Patients

Dispensing

Payment

Medical Records

Tools

Saturday 4 April 2015 10:35:20 AM										Note : Seen Paid Unbalance		
Doctor Karen Wong												
QNo	Time In	Time Out	Patient Name	Paid	Contract/Insurance	Name of contract	Comments					
01	8am	8:30	Tan Ah Kow	\$100 VISA			TPX					
02	8:10	9:00	Madonna	\$500 cash			TPX					
03	8:30	9:10	Helen Lee	\$53 merca			TPX					
04	8:45	9:15	Ng Joo Hoo	\$120 nets			TPX					
05	8:50	9:20	Lim Ah Bee	\$1,200 VISA			TPX					
06	9am	9:30	So Joseph	\$155 nets			TPX					
07												
08												
09												
10												
11												
12												
13												
14												
15												
Doctor Daniel Chan												
QNo	Time In	Time Out	Patient Name	PAID	Contract/Insurance		Comments					
01												
02												
03												
Doctor Elaine Lim												
QNo	Time In	Time Out	Patient Name	PAID	Contract/Insurance		Comments					

Function

click speed to queue for that doctor

each row is colour coded according to status.

xxxxx
xxxxx
xxxxx

xxxxxx
yyyyy
xxx
xxxxx

Notice Board

Follow Red Bill

Function
click add to queue for that doctor

each row is colour coded according to status.

Notice Board
Follow Red Bill

Appointments

Saturday 4 April 2015

Add Appointment

Print Appointment

clerk	Dr. Karen Wong	Dr. Daniel Chan	Dr. Elaine Lim	Dr. ABC	Dr. XYZ	Dr. HIJ	Dr. DEF	Dr. GKL
8am								
8:05								
8:10								
8:15								
8:20								
8:25								
8:30								

default show today's appointment
default start time 8am

Today's Appointment
Follow Red Bill calendar

Function
click add to add appointment for that doctor

Saturday 4 April 2015 12:10:15 pm

Dr Karmen Woods

✓ means yes

Add to Q

Delete From Q

Print Q

note

Sean

PHD

Unbalance

Blue

115th Street

1154-
Salt
Lake

3

[illegible][illegible]

A hand-drawn diagram of a vertical structure, possibly a ladder or a series of steps. It consists of a central vertical line with several horizontal segments branching off to the right. Diagonal lines are drawn across the horizontal segments, creating a series of 'X' shapes. The drawing is simple and appears to be a sketch.

every country has
his own genre number system

in \$ + c

space to type

value / TPX stored in appointment

By clicking box

after patient was killed

patients → to patients profile page

Differences in effectiveness in different countries

1970-1980

could
to a
contract + insurance is
\$111 to

③ will go 10 pages with that partition

in space

Automatic cameras

Dispense

Spun contract/insurance

when consultation price entered into invoice
into invoice / dispense page
Admins. date of response
+ payment type
amount of payment

Dispense

Spam Contract/Insurance

click to enter
value/text

space to type
text which is
stored in
appointment
database

rows are colour coded to patient status

Bill to
Contract Insurance
Name
↓
Contract Name shown
in space
↓
under "P41D"
Show Contract Insurance

show (to amount paid)
+ payment type
example } \$100 Visa
\$100 Nets


Clinic Name = Singapore Oncology Consultants (can set in Settings)

- Dashboard
- Queue
- Appointments**
 - Add Appointments
 - Print Appointments
 - Export Appointments
 - Calendar
 - All Doctors
 - Blockout Dates
 - Doctor's time table
- Patients
- Dispensing
- Payment
- Medical Records
- Tools
- Inventories
- Accounting
- Reports
- Administration
- Settings

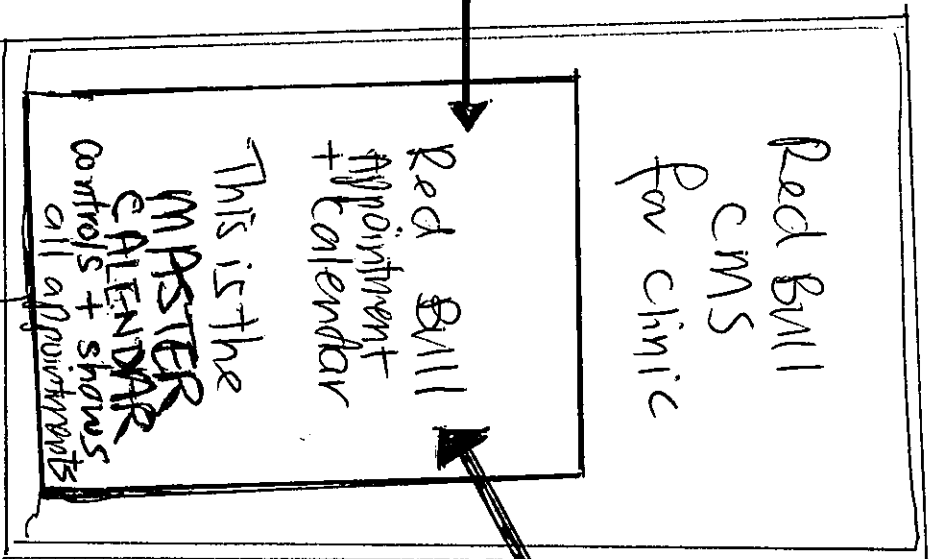
Appointments									
Saturday 4 April 2015 11:20:10 AM									
Add Appointment Print Appointment									
all day	Dr Komar Wang	Dr Srinivasan	Dr Elaine Ling	Dr Fikri W S	Dr Florence Ling	Prof Tan Yew do	Dr Yee Theng		
8:00									
8:10									
8:15									
8:20									
8:25									
8:30									
8:35									
Shows today's appointment									

Synchronisation of all calendars

All Red Bull patient appointments are displayed on doctor's personal calendar




doctor's personal calendar cannot be seen on Red Bull



API

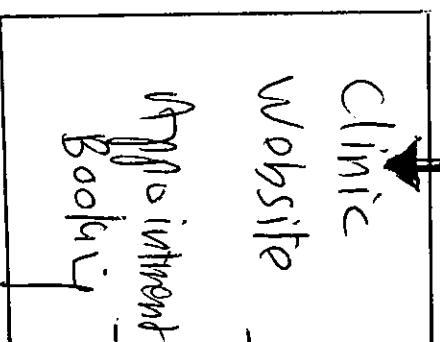
Red Bull is the MASTER Calendar

Red Bull can select which appointment times to show on doctor + clinic website



cannot see Red Bull appointments


shows only selected appointments example 11am + 2pm Mon to Fri



cannot see Red Bull appointment shows only selected appointments example 11am + 2pm Mon to Fri

- Red Bull is Master calendar + has all the appointments available for booking
- cannot show all available Red Bull appointments on doctor + clinic website
- only selected appointments are shown on doctor + clinic
- * Red Bull MASTER can select which appointment times to show on doctor + clinic website

clinic Name = Singapore University Consultants (can set in settings)

Dashboard	ALL PATIENTS  — click "Search Patients" & select alphabet					Add to Q	Add New Patient	Export	Print
Give me	Name	ID	Referred Contact No	Speaks	Date of Birth	Gender	Address	Important Comments to Note	
Appointments									
Patients									
- All Patients									
- Add Patients									
- Search Patients									
Dispensing									
Payment									
Medical Record									
Tools									
Inventors									
Accounting									
Reports									
Administration									
Settings									

tick & click to add to Queue

click individual patient entry to go to patient profile

ALL PATIENTS

Select

- Print Patient Name Label - Tick Box to select one patient
- Print Patient List - All Entry
- Print Patient List - Names starting with alphabet ☐ to alphabet ☐
- Print Patient List - By checked (Tick Box to select Patients)
- Print Patient Profile - Tick Box to select one patient
- Print Patient Dispensing History - Tick Box to select one patient
- Print Patient Payment History - Tick Box to select one patient
- Print Patient Invoice - Tick Box to select one patient
- Print Patient Receipt - Tick Box to select one patient
- Print Patient Medical Records - Tick Box to select one patient

goes to screen
- show all invoice/receipt
- select one invoice/receipt
to print

PRINT

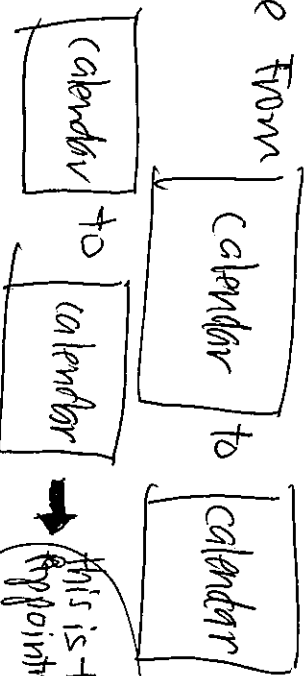
Select Columns to Print

- ☐ Doctor Name
- ☐ Patient Name
- ☐ ID
- ☐ Contact No
- ☐ Speaks
- ☐ Date of Birth
- ☐ Gender
- ☐ Address
- ☐ Comments

ALL PATIENTS

Select

- Export Patient List - All Entry
- Export Patient List - Names starting with alphabet ☐ to alphabet ☐
- Export Patient List - By checked (Tick Box to select Patients)
- Export Patient List - By Doctor Name ☐
- Export Patient List - By Registration Date From ☐ to ☐
- Export Patient List - By Visit Date From ☐ to ☐



This is the same as Ref Bill Export-Appointment List

EXPORT EXCEL

EXPORT WORD

Select Columns to Export

- ☐ Doctor Name
- ☐ Patient Name
- ☐ ID
- ☐ Contact No
- ☐ Speaks
- ☐ Date of Birth
- ☐ Gender
- ☐ Address
- ☐ Comments

Add Patient

Patient Registration Biodata

Salutation Mr / Mrs / Ms / Miss / Dr / Prof ▼

Name: Name egs in Patient ID + No differentiation into first/last name

ID: NRIC/Work Permit/Passport No

Nationality: Drop list - Singaporean default ▼

Date of Birth calendar ▼ Age auto displays in years

Patient Contact Information

Residential Address:

Country Drop list - Singapore default ▼

Block/House No Unit

Street

Building Name

Postal Code

auto generates address based on postal code

Patient Medical Information on Registration

Allergy

Yes / No / Don't know Drop list ▼

If yes, show space for comments (text to display in bold red with asterisk)

Have you ever had any medical illness?

Yes / No / Don't know Drop list ▼

If yes, show space for comments

Auto Registration Date
Auto Clinic Reference No

Gender Male / Female ▼

Marital Status Single / Married / Separated / Divorced / Widowed ▼

Race Drop list - Singaporean default ▼

Religion Drop list ▼

Language(s)? Drop list can select several ▼

Mailing Address:

Select Same / Different from Residential Address

If different, show Country Block/House No, Unit

Street Building Name Postal Code

For Foreigner not living in Singapore:

Singapore contact number

Singapore address

Person to contact in Singapore

GOOD Deficiency

Yes / No / Don't know Drop list ▼

If yes, show space for comments

Have you ever had any surgery?

Yes / No / Don't know Drop list ▼

If yes, show space for comments

SAVE

Occupation

Company

Doctor Drop list ▼

Important Comments to note Text to display in bold red with asterisk

this will add patient (2) add to queue

Contact Numbers

Mobile Home Phone Office Phone Fax Country Code Singapore Default

Mobile Home Phone Office Phone Fax Country Code Singapore Default

Mobile Home Phone Office Phone Fax Country Code Singapore Default

Preferred Contact Email

Referral By Doctor / By others / No

If By others, show space for comments

Referring Doctor (use name of doctor)

Referring Clinic (type name of clinic)

Attach Referral Letter Tab

Attach Reports Tab

Note: can attach multiple scanned documents

Add Patient (continue)

Patient's Next of Kin

Partner / spouse

Name

Contact Number

Mobile
Home Phone
Office Phone
Fax

Country Code
Singapore default

Date of Birth

Calendar

Age antiodisphs

ID = NRIC / Work Permit / Passpor - No

Occupation

Company

Comments

Next of Kin

Relationship

Name

Contact Number

Mobile
Home Phone
Office Phone
Fax

Country Code
Singapore default

Occupation

Company

Comments

repeat this here

Next of Kin

repeat this here

Patient Medical Insurance Information:

Company Name

Department

Staff No

Entitlement

To Bill Insurance: ☐ No ☐ Yes

Insurance Name patient to pay first & claim from insurance later

Follow: ☐ Clinic Price ☐ Insurance list Price

Copayment: ☐ No ☐ Yes → amount \$

Attach

Insurance card, letter + Documents

Clinic Name = Singapore Oncology Consultants

- Dashboard
- Queue
- Appointments
 - Patients
 - All Patients
 - Add Patients
 - Search Patients
- Dispensing
- Payment
- Medical Records
- Tools

Search Patients

Search

View Patient Profile

Add to Q

A B C D E F G H I J K L M N O P Q R S T U V W X Y Z

Name:

ID:

Contact Number:

Clinic Reference No:

Drop list will display all patients with names starting with the alphabet

can search Patient by any of these 5 fields

Select	Patient Names
<input type="checkbox"/>	Aa
<input type="checkbox"/>	Aab
<input type="checkbox"/>	Aab
<input type="checkbox"/>	Aac
<input type="checkbox"/>	Aap
<input type="checkbox"/>	B
<input type="checkbox"/>	C
<input type="checkbox"/>	D
<input type="checkbox"/>	E

click alphabet

→ all patients with names starting with that alphabet will appear

- 2 function - (a) select - (b) select
- Double click entry → open Patient Profile

click this tab

Patient Profile will appear

click this tab

Patient is added to clinic queue in chronological time order

Clinical
Appointments
Patient Registration Information
Drugs Alert
Appointment History
Dispensing History + Prescription
Payment History
Medical Records
Reports + Documents Attached
Referral
Company + medical Insurance
Biodata


ient

Add Patients
Add into "Add Patient"

int-1

Profit

- ② delete
- ③ print

For Delete Tab
 Click Delete → open screen to add text to "Comments"

Patient Registration Information	Drug Alert	Appointment History	Dispensary History + Prescription	Payment History	Medical Records	Reports + Documents Attached	Referral	Company Medical Insurance	Biodata
----------------------------------	------------	---------------------	-----------------------------------	-----------------	-----------------	------------------------------	----------	---------------------------	---------

Red Colour

Note all text in red colour + bold

Select	Entry Date	Edit Date	Delete Date	Drug Name	Comments
<input type="checkbox"/>					
<input type="checkbox"/>					
<input type="checkbox"/>					
<input type="checkbox"/>					
<input type="checkbox"/>					

Add Edit Delete Print

This is the information kept in "Add Patient" screen under "Allergy" + "G6PD deficiency"

Note that after delete entry is NOT removed and can still be seen on screen.
After delete -> line is struck across entry but entry can still be seen

Patient Registration Information	Drug Alert	Appointment History	Dispensing History + Prescription							
----------------------------------	------------	---------------------	-----------------------------------	--	--	--	--	--	--	--

Patients

<div>Add Appointment</div> <div>Reschedule Appointment</div> <div>Delete Appointment</div> <div>Print</div>									
Select	Appointment date + Time	Reason	Yes/No	Comment					
<input type="checkbox"/>	2/4/15 Friday 10-10am	New Consult	Yes	TAXI					
<input type="checkbox"/>									

- can reschedule only if appointment is not over
- otherwise Book as new appointment
-> add appointment

Patients

Dispensing History + Prescription

Print

Date	Drugs Dispensed	Quantity	Selling Price	Comments
1 Feb 2015	1 Drug ABC			
	2 Drug DEF			
	3 Drug XYZ			
	4 Drug HIJ			
	1			
	2			
	1			
	2			
	3			
	1			

Note: one date can have more than one drug

Print Table

Print Prescription

These fields are autogenerated + auto fill from information from Dispensing

This table has 2 tables

Date	Drugs Prescribed	Quantity	Comments

2-print functions

- ① Print table - all are printed
- ② Print Prescription
 - Reprint of individual Prescription
 - Tick to select to print

U/M Name

Dashboard

Patient Profile: Name of Patient

Add New Patient

Patients

Payment History



Print Table Select + Print

Select	Invoice Date	Invoice No/ Receipt No	Amount	Amount PAID	Payment rate	Comments
<input type="checkbox"/>			\$ 100	\$ 100 VISA		
<input type="checkbox"/>			\$ 100	\$ 100 Cash		
<input type="checkbox"/>			\$ 100	\$ 100 MCard		
<input type="checkbox"/>			\$ 100	\$ 100 NETS		

Auto generates from payment records
cannot edit/delete
can only view + print

Patients

Patient Registration Information

Drug Alert

Appointment History

Dispensing History Prescription

Payment History

Medical Records

Reports & Documents Attached

Referral

Company Medical Insurance

Biocdata

View

Add to template

Add From Device

Edit

Delete

Print

Date

Comments

0000		
------	--	--

CLINIC Name -

Dashboard		Patient Profile: Name of Patient						Reports Documents Attached		Add New Patient	
Patients											

Attach Reports

Attach

- Select Type of Investigation

o Laboratory

o Xray

o others

- Name of Investigation

- Date of Investigation

- Comments

Attach Documents

Attach

- Name of Document

- Date of Document

- Comments

Patient Profile: Name of Patient.

Add New Patient

Referral

Referral In

Doctor Name

Clinic Name

Date

Comments

☐ Attach Referral Letter

Referral Out						
Date	Doctor Name	Clinic Name	Specialty	Comments	<input type="checkbox"/> Attach Referral letter + Documents	<input type="checkbox"/> Attach Reply letter + Documents

Patient Profile :	Name of Patient
-------------------	-----------------

Add New Patient

Referen

Company
Medical
Insurance

Biodata

Company Information

Add

Edit

Deft

Print

[illegible]

Department

55
7
No

Entitlement

7

A

Medical Insurance Information:

10/25/11

Insurance

$$\frac{\square}{Z_0}$$


☐ yes

patient to pay first
& claim from insurance.

Insurance Name

Follow : ☐ clinic Price ☐ Insurance listed Price

Co payment: ☐ No

yes \rightarrow 

Amount \$

A

File Attachments:

Attachment Name : Insurance card.

Attachment Name: Insurance referral letter

Attachment Name : Insurance Document-14

things is the information entered during registration under "Add Patient".

Dashboard

Patient Profile : Name of Patient

Add New Patient

- Queue
- Appointments
- Patients
- ~~All Patients~~
- ~~Add Patient~~
- ~~Select Patient~~

Dispensing

Payment

Medical Records

Tods

Patient Registration Information

Drug Alert

Appointment History

Dispensing History + Prescription

Payment History

Medical Records

Reports + Documents Attached

Referral

Company + Medical Insurance

Biodata

Parameters

Files Attached ID/Photo

Sync Data from Devices

Select Parameters

- Height / Weight
- Blood Pressure
- Glucose

Add Edit Delete Print

Date Height (cm) Weight (kg)

<input type="checkbox"/>			
<input type="checkbox"/>			
<input type="checkbox"/>			
<input type="checkbox"/>			
<input type="checkbox"/>			
<input type="checkbox"/>			

Date Time Blood Pressure

<input type="checkbox"/>			
<input type="checkbox"/>			
<input type="checkbox"/>			
<input type="checkbox"/>			
<input type="checkbox"/>			
<input type="checkbox"/>			

Add Edit Delete Print

Drugs Comments

Glucose

Date Time Comment Time Comment Time Comment Time Comment Time Comment Time Comment Time Comment

<input type="checkbox"/>																			
<input type="checkbox"/>	1/4/15																		
<input type="checkbox"/>	2/4/15																		
<input type="checkbox"/>																			

Add Edit Delete Print

Options to sync to patients devices + store data example : Fit Bit Apple Health

Pop up message when data received

- Inventory
- Accounting
- Reports
- Administration
- Settings

Clinic Name

DashBoard

Queue

Appointments

Pc-tients

Dispensing

Payment

Medical Records

TOOLS
- EDD
- Export
- Print

TOOLS

click opens
software
U.I.
user interface

EDD Calculator

Today: Thursday, March 14, 2013

☒ Based on LMP Date

LMP Date:

☐ Based on Status

Weeks: Days:

On:

Find EDD

Exit

Status:

E.D.D.:

As of Today:

Query on Date

Date:

Find Status

Status:

Query on Status

Weeks: Days:

The above status will attain on:

Find Status

Ready

03:04:52 PM

Clinic Name = Singapore Oncology Consultants (can set in Settings)

Dashboard

Queue

Appointments

Patients

Dispensing

Payment

Medical Records

TOOLS

- EDD

- Export

- PRINT



Labels — Patient label — name + other biodata of patient
Medicine label — name + information of individual medicine / drug

Print to ^{specified} size of label

Queue List

Appointment List

Patient Data

Dispensing History

Payment History

Invoice

Receipt

Medical Records

Inventory List

Individual Inventory Item

Accounts

Reports

Inventory

Accounting

Reports

Administration

Settings

Drugs / Medicine
Non-drugs