

# **CSS LAB MANUAL**



**Prepared by:**

Name of Student: **ROSHNI RAI**

Roll No: **08**

Batch: 2023-27

Dept. of CSE

**DEPARTMENT OF COMPUTER SCIENCE & ENGINEERING**



**INSTITUTE OF TECHNOLOGY AND MANAGEMENT  
SKILLS UNIVERSITY,  
KHARGHAR, NAVI MUMBAI**

**CERTIFICATE**

---

This is to certify that Mr. / Ms. **ROSHNI RAI** Roll No. **08** of **2nd** Semester of B.Tech Computer Science & Engineering of ITM Skills University, Kharghar, Navi Mumbai , has completed the term work satisfactorily in subject **CSS** for the academic year 2023 - 2027 as prescribed in the curriculum.

Place: \_\_\_\_\_

Date: 26.03.2024

**Subject I/C HOD**

## INDEX

Exp. No	List of Experiment	Date of Submission	Sign
1	<p>Design a web page using CSS (Cascading Style Sheets) which includes the following:</p> <p><b>1) Use different font, styles:</b>            In the style definition you define how each selector should work (font,color etc.). Then, in the body of your pages, you refer to these selectors to activate the styles.</p>		
2	<p>Write a HTML/CSS program to develop a static Web Page forShopping Cart.</p>		
3	<p>Design the following static web pages required for an online bookstore web site.</p> <p>1) HOME PAGE: The static home page must contain three frames.</p> <p>2) LOGIN PAGE</p> <p>3) CATOLOGUE PAGE: The catalogue page should contain thedetails of all the books available in the web site in a table.</p> <p>4) REGISTRATION PAGE</p>		
4	<p>Create a external style sheet named as "external_css.css" and provide some styles for h2, hr, p &amp; a tags. Create an html file named as "4Style_sheet.html"</p> <ul style="list-style-type: none"> <li>• Include the external style sheet with necessary tag.</li> <li>• Include the internal style sheet for body tags &amp; also use class name,so that the style can be applied for all tags.</li> <li>• Include a &lt;p&gt; tags with inline style sheet.</li> </ul>		
5	<p>WEB SITE project</p>		

Name of Student: ROSHNI RAI

Roll Number: 08

Experiment No: 1

Title:Design a web page using CSS (Cascading Style Sheets)

which includes the following:

1) Use different font, styles:

In the style definition you define how each selector should work (font,color etc.). Then, in the body of your pages, you refer to these selectors to activate the styles.

Code:

```
<!doctype html>
<html lang="en">
<head>
  <meta charset="UTF-8">
  <meta name="viewport" content="width=device-width, initial-scale=1.0">
  <title>Nature Photography</title>
  <link rel="stylesheet" href="1_font_styles.css">
</head>
<body>
  <header>
    <h1 class="heading">Nature Photography</h1>
  </header>
  <section class="main-content">
    <div class="gallery">
      
      
      
    </div>
    <article>
      <h2>About Nature Photography</h2>
      <p>Nature photography is a popular form of photography that focuses on capturing landscape</p>
      <p>Whether it's capturing the serene beauty of a forest, the majesty of mountains, or the</p>
    </article>
  </section>
  <footer>
    <p>©copy; 2024 Nature Photography. All rights reserved.</p>
  </footer>
</body>
</html>
```

```
/* General styles */
body {
  font-family: 'Arial', sans-serif;
  margin: 0;
  padding: 0;
}

header {
  background-color: #4CAF50; /* Green */
  padding: 20px;
  text-align: center;
  color: white;
}

.footer {
  background-color: #333;
  color: #fff;
  padding: 20px;
  text-align: center;
}

/* Main content */
.main-content {
  max-width: 800px;
  margin: 0 auto;
  padding: 20px;
}

.gallery {
  display: flex;
  justify-content: space-between;
  margin-bottom: 20px;
}

.gallery-img {
  width: 30%;
  border-radius: 5px;
}
```

Output: (screenshot)



About Nature Photography

Nature photography is a popular form of photography that focuses on capturing landscapes, wildlife, and natural science. It allows photographers to showcase the beauty of the natural world through their lens. Whether it's capturing the serene beauty of a forest, the majesty of mountains, or the calming waves of the beach, nature photography allows us to appreciate and preserve the wonders of nature.

Name of Student: ROSHNI RAI

Roll Number: 08

Experiment No: 2

Title: Write a HTML/CSS program to develop a static Web Page for Shopping Cart.

Code:

```
<!DOCTYPE html>
<html lang="en">
<head>
<meta charset="UTF-8">
<meta name="viewport" content="width=device-width, initial-scale=1.0">
<title>Shopping Cart</title>
<style>
body {
font-family: Arial, sans-serif;
margin: 0;
padding: 0;
background-color: #efcdcd;
}
.container {
max-width: 1000px;
margin: 20px auto;
background-color: #f37272;
padding: 20px;
border-radius: 10px;
box-shadow: 0 0 10px rgba(0, 0, 0, 0.1);
}
h1 {
text-align: center;
color: #050404;
}
.cart {
display: flex;
flex-wrap: wrap;
justify-content: space-between;
gap: 20px;
}
.item {
width: calc(25% - 20px);
margin-bottom: 20px;
padding: 20px;
background-color: #fff;
border-radius: 10px;
box-shadow: 0 0 10px rgba(0, 0, 0, 0.1);
}
```

```
<div class="container">
<h1>Shopping Cart</h1>
<div class="cart">
<div class="item">

<h2>DAIRY MILK</h2>
<p>₹ 200</p>
<button>Add to Cart</button>
</div>
<div class="item">

<h2>KIT KAT</h2>
<p>₹ 250</p>
<button>Add to Cart</button>
</div>
<div class="item">

<h2>5 STAR</h2>
<p>₹ 45</p>
<button>Add to Cart</button>
</div>
<div class="item">

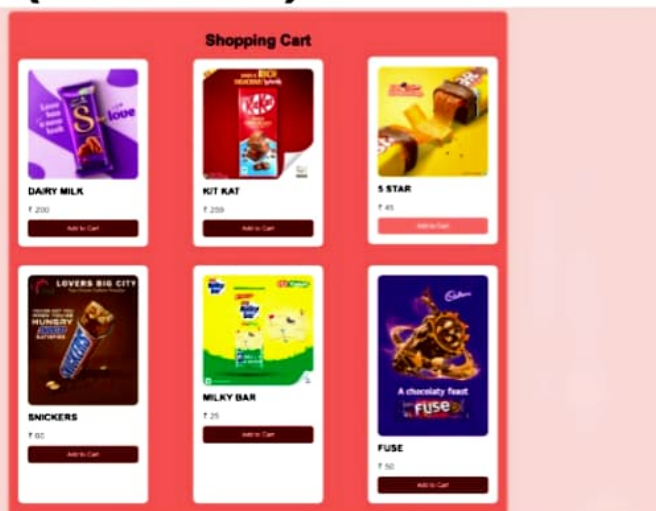
<h2>SNICKERS</h2>
<p>₹ 60</p>
<button>Add to Cart</button>
</div>
<div class="item">

<h2>MILKY BAR</h2>
<p>₹ 25</p>
<button>Add to Cart</button>
</div>
<div class="item">

<h2>FUSE</h2>
<p>₹ 50</p>
<button>Add to Cart</button>
</div>
</div>
</body>
</html>
```

```
transform: translate(-5px);
}
.item img {
width: 100%;
border-radius: 10px;
}
.item h2 {
margin-top: 10px;
font-size: 20px;
color: #333;
}
.item p {
margin: 10px 0;
font-size: 18px;
color: #666;
}
.item button {
display: block;
width: 100%;
padding: 10px;
background-color: #710808;
color: #fff;
border: none;
border-radius: 5px;
cursor: pointer;
transition: background-color 0.3s;
}
.item button:hover {
background-color: #ff7e7e;
}
</style>
</head>
<body>
<div class="container">
<h1>Shopping Cart</h1>
```

Output: (screenshot)



**Name of Student: ROSHNI RAI**

**Roll Number: 08**

**Experiment No: 3**

**Title: Design the following static web pages required for an online bookstore web site.**

**1) HOME PAGE: The static home page must contain three frames.**

**2) LOGIN PAGE**

**3) CATALOGUE PAGE: The catalogue page should contain the details of all the books available in the web site in a table.**

**4) REGISTRATION PAGE**

**Code:**

**Output: (screenshot)**



# Code: HTML

```
<div class="services">
  <div class="services-box">
    <div class="services-card">
      <i class='bx bxs-car'></i>
      <h3>Fast Delivery</h3>
      <p>
        Lorem ipsum dolor sit amet consectetur adipisicing elit.
      </p>
    </div>

    <div class="services-card">
      <i class='bx bxs-headphone' ></i>
      <h3>24 x 7 Services</h3>
      <p>
        Lorem ipsum dolor sit amet consectetur adipisicing elit.
      </p>
    </div>

    <div class="services-card">
      <i class='bx bxs-purchase-tag-alt' ></i>
      <h3>Best Deal</h3>
      <p>
        Lorem ipsum dolor sit amet consectetur adipisicing elit.
      </p>
    </div>

    <div class="services-card">
      <i class='bx bxs-lock-alt' ></i>
      <h3>Secure Payment</h3>
      <p>
        Lorem ipsum dolor sit amet consectetur adipisicing elit.
      </p>
    </div>
  </div>
</div>

<!-- About -->
<div class="about">
  <div class="about-image">
    
  </div>
  <div class="about-tag">
    <h1>About Us</h1>
    <p>Lorem ipsum dolor sit amet, consectetur adipisicing elit. Ea voluptas unde,
    <a href="" class="about-btn">Learn More</a>
  </div>

  <div class="featured-book-card">
    <div class="featured-book-img">
      
    </div>

    <div class="featured-book-tag">
      <h2 class="writer">John Deo</h2>
      <p class="categories">
        Thriller, Honer, Romance
      </p>
      <p class="book-price">$25.50 <sub><del>$28.60</del></sub></p>
      <a href="" class="f-btn">Read More</a>
    </div>
  </div>

  <div class="featured-book-card">
    <div class="featured-book-img">
      
    </div>

    <div class="featured-book-tag">
      <h2 class="writer">John Deo</h2>
      <p class="categories">
        Thriller, Honer, Romance
      </p>
      <p class="book-price">$25.50 <sub><del>$28.60</del></sub></p>
      <a href="" class="f-btn">Read More</a>
    </div>
  </div>

  <div class="featured-book-card">
    <div class="featured-book-img">
      
    </div>

    <div class="featured-book-tag">
      <h2 class="writer">John Deo</h2>
      <p class="categories">
        Thriller, Honer, Romance
      </p>
      <p class="book-price">$25.50 <sub><del>$28.60</del></sub></p>
      <a href="" class="f-btn">Read More</a>
    </div>
  </div>
</div>

<!DOCTYPE html>
<html lang="en">
<head>
  <meta charset="UTF-8">
  <meta http-equiv="X-UA-Compatible" content="IE=edge">
  <meta name="viewport" content="width=device-width, initial-scale=1.0">

  <!-- title -->
  <title>Complete Responsive Book Store Website || HTML CSS</title>

  <!-- customer css file -->
  <link rel="stylesheet" href="3_bookstore.css">

  <!-- boxicon cdn link -->
  <link rel="stylesheet" href="https://unpkg.com/boxicons@latest/css/boxicons.min.css">
</head>
<body>

  <section>
    <nav>
      <div class="logo">
        
      </div>

      <ul>
        <li><a href="#Home">Home</a></li>
        <li><a href="#About">About</a></li>
        <li><a href="#Featured">Featured</a></li>
        <li><a href="#Arrivals">Arrivals</a></li>
        <li><a href="#Reviews">Reviews</a></li>
        <li><a href="#Blog">Blog</a></li>
      </ul>

      <div class="social-icon">
        <i class="bx bxs-search-alt-2"></i>
        <i class="bx bxs-heart"></i>
      </div>
    </nav>

    <div class="main">
      <div class="main-tag">
        <h1>WELCOME TO <span>BOOK STORE</span></h1>
        <p>
          Lorem ipsum dolor sit, amet consectetur adipisicing elit. Impedit voluptas
        </p>
        <a href="" class="main-btn">Learn More</a>
      </div>

      <div class="main-img">
        
      </div>
    </div>

    <div class="arrivals-tag">
      <p>New Arrivals</p>
      <div class="arrivals-icon">
        <i class='bx bxs-star'></i>
        <i class='bx bxs-star'></i>
        <i class='bx bxs-star'></i>
        <i class='bx bxs-star'></i>
        <i class='bx bxs-star-half' ></i>
      </div>

      <a href="#" class="arrivals_btn">Learn More</a>
    </div>

    <div class="arrivals-card">
      <div class="arrivals-image">
        
      </div>

      <div class="arrivals-tag">
        <p>New Arrivals</p>
        <div class="arrivals-icon">
          <i class='bx bxs-star'></i>
          <i class='bx bxs-star'></i>
          <i class='bx bxs-star'></i>
          <i class='bx bxs-star'></i>
          <i class='bx bxs-star-half' ></i>
        </div>

        <a href="#" class="arrivals_btn">Learn More</a>
      </div>
    </div>

    <div class="arrivals-card">
      <div class="arrivals-image">
        
      </div>
    </div>
  </section>
</body>
```

```
<div class="arrivals-card">
  <div class="arrivals-image">
    
  </div>

  <div class="arrivals-tag">
    <p>New Arrivals</p>
    <div class="arrivals-icon">
      <i class="bx bxs-star"></i>
      <i class="bx bxs-star"></i>
      <i class="bx bxs-star"></i>
      <i class="bx bxs-star"></i>
      <i class="bx bxs-star-half"></i>
    </div>

    <a href="#" class="arrivals_btn">Learn More</a>
  </div>
</div>

<div class="arrivals-card">
  <div class="arrivals-image">
    
  </div>

  <div class="arrivals-tag">
    <p>New Arrivals</p>
    <div class="arrivals-icon">
      <i class="bx bxs-star"></i>
      <i class="bx bxs-star"></i>
      <i class="bx bxs-star"></i>
      <i class="bx bxs-star"></i>
      <i class="bx bxs-star-half"></i>
    </div>

    <a href="#" class="arrivals_btn">Learn More</a>
  </div>
</div>

<div class="arrivals-card">
  <div class="arrivals-image">
    
  </div>

  <div class="arrivals-tag">
    <p>New Arrivals</p>
    <div class="arrivals-icon">
      <i class="bx bxs-star"></i>
      <i class="bx bxs-star"></i>
      <i class="bx bxs-star"></i>
      <i class="bx bxs-star"></i>
      <i class="bx bxs-star-half"></i>
    </div>

    <a href="#" class="arrivals_btn">Learn More</a>
  </div>
</div>

<div class="review-icon">
  <i class="bx bxs-star"></i>
  <i class="bx bxs-star"></i>
  <i class="bx bxs-star"></i>
  <i class="bx bxs-star"></i>
  <i class="bx bxs-star-half"></i>
</div>

<div class="review-card">
  <i class="bx bxs-quote-alt-right"></i>
  <div class="card-top">
    
  </div>
  <div class="card">
    <h2>John Doe</h2>
    <p>Lorem ipsum dolor sit amet, consectetur adipisicing elit. Sint aliquam...
```



# Code: CSS

```
footer{
  width: 100%;
  background: #eaeaea;
}

footer .footer-main{
  width: 100%;
  display: flex;
  justify-content: space-around;
}

footer .footer-main .tag{
  margin: 10px 0;
}

footer .footer-main .tag img{
  width: 100px;
  margin-bottom: 10px;
}

footer .footer-main .tag p{
  width: 250px;
  line-height: 22px;
  text-align: justify;
}

footer .footer-main .tag h1{
  font-size: 25px;
  margin: 25px 0;
  color: #000;
}

footer .footer-main .tag a{
  display: block;
  color: #000;
  text-decoration: none;
  margin: 10px 0;
}

footer .footer-main .tag i{
  margin-right: 10px;
}

footer .footer-main .tag .social-link i{
  margin: 0 5px;
}

footer .footer-main .tag .search-bar{
  width: 230px;
  height: 30px;
  background: rgb(202,202,202);
  border-radius: 25px;
}

footer .footer-main .tag .search-bar input{
  width: 200px;
  padding: 2px 0;
}

/*-----blog-----*/
.blog{
  width: 100%;
  height: auto;
  margin: 25px 0;
}

.blog h1{
  text-align: center;
  font-size: 50px;
  margin-bottom: 30px;
}

.blog .blog-box{
  width: 95%;
  margin: 0 auto;
  display: grid;
  grid-template-columns: 1fr 1fr 1fr;
}

.blog .blog-box .blog-card{
  margin: 0 auto;
  width: 450px;
  height: auto;
  box-shadow: 0 0 8px rgba(0,0,0,0.5)
}

.blog .blog-box .blog-card .blog-img{
  width: 450px;
  height: 300px;
  overflow: hidden;
}

.blog .blog-box .blog-card .blog-img img{
  width: 100%;
  height: 100%;
  object-fit: cover;
  object-position: center;
}

.blog .blog-box .blog-card .blog-tag{
  padding: 20px;
}

.blog .blog-box .blog-card .blog-tag h2{
  color: #089da1;
}

.blog .blog-box .blog-card .blog-tag p{
  margin-top: 10px;
  text-align: justify;
  line-height: 22px;
}

/*-----banner-----*/
.blog .blog-box .blog-card .blog-tag .bl

.blog .blog-box .blog-card .blog-tag .bl{
  display: flex;
}

.reviews h1{
  text-align: center;
  font-size: 50px;
  padding-top: 55px;
}

.reviews .review-box{
  width: 95%;
  height: 50vh;
  margin: 15px auto;
  display: flex;
  align-items: center;
  justify-content: center;
}

.reviews .review-box .review-card{
  width: 400px;
  height: 320px;
  box-shadow: 0 0 8px #089da1;
  padding: 15px;
  margin: 0 12px;
}

.reviews .review-box .review-card i{
  float: right;
  font-size: 120px;
  position: relative;
  bottom: 20px;
  color: #eaeaea;
}

.reviews .review-box .review-card .card-top img{
  width: 80px;
  border-radius: 50%;
  margin-bottom: 10px;
}

.reviews .review-box .review-card .card p{
  margin: 10px 0 10px 0;
  text-align: justify;
  line-height: 22px;
}

.reviews .review-box .review-card .card .review-

.reviews .review-box .review-card .card .review-
  font-size: 16px;
  float: left;
  margin-top: 20px;
  color: #089da1;
  padding: 0 1px;
}

/*-----banner-----*/
.banner{
  width: 100%;
  height: 50vh;
}
```

```

.arrivals .arrivals-box .arrivals-card: hover {
  box-shadow: 0 0 5px #089da1;
}

.arrivals .arrivals-box .arrivals-image {
  width: 150px;
  height: 220px;
  margin: 0 auto;
  cursor: pointer;
  box-shadow: 0 0 8px rgba(0,0,0,0.5);
  overflow: hidden;
}

.arrivals .arrivals-box .arrivals-image img {
  width: 100%;
  height: 100%;
  object-fit: cover;
  object-position: center;
  transition: 0.3s;
}

.arrivals .arrivals-box .arrivals-card: hover .arrivals-image {
  transform: scale(1.1);
}

.arrivals .arrivals-box .arrivals-card .arrivals-image {
  font-size: 20px;
  margin: 8px 0;
}

.arrivals .arrivals-box .arrivals-card .arrivals-image /*-----arrivals-----*/
  color: #089da1;
  margin-bottom: 18px;
}

.arrivals .arrivals-box .arrivals-card .arrivals-image {
  padding: 8px 20px;
  border: 2px solid #089da1;
  text-decoration: none;
  text-align: center;
  color: #000;
}

/*-----reviews-----*/

.reviews {
  width: 100%;
  height: auto;
}

.reviews h1 {
  text-align: center;
  font-size: 50px;
  padding-top: 55px;
}

.reviews .review-box {
  width: 100%;
  height: 100%;
  margin: 0 auto;
  display: flex;
  flex-direction: column;
  align-items: center;
  justify-content: center;
  background-color: #f9f9f9;
  border-radius: 10px;
  box-shadow: 0 0 10px #089da1;
}

::-webkit-scrollbar {
  width: 10px;
  height: 15px;
}

::-webkit-scrollbar-track {
  box-shadow: inset 0 0 8px rgba(0,0,0,0.2);
}

::-webkit-scrollbar-thumb {
  background: #089da1;
  border-radius: 10px;
}

::-webkit-scrollbar-button {
  background-color: red;
  background-size: 10px 10px;
  border-radius: 5px;
}

::-webkit-scrollbar-button: hover {
  background-color: #3b09dd;
}

::-webkit-scrollbar-track-piece {
  background-color: aquamarine;
  border-radius: 10px;
  border: 1px solid red;
}

.arrivals {
  width: 100%;
  height: 100vh;
  margin-bottom: 35px;
}

.arrivals h1 {
  font-size: 50px;
  text-align: center;
  margin-bottom: 35px;
}

.arrivals .arrivals-box {
  width: 95%;
  margin: 0 auto;
  display: grid;
  grid-template-columns: 1fr 1fr 1fr 1fr 1fr;
  grid-gap: 25px 0;
}

.arrivals .arrivals-box .arrivals-card {
  width: 250px;
  height: 340px;
  text-align: center;
  padding: 5px;
}

/*-----social icon-----*/

.social-icon {
  margin: 0 5px;
  font-size: 18px;
  cursor: pointer;
}

section {
  width: 100%;
  height: 100vh;
  background: url(../image/bg.png);
  background-size: cover;
  background-position: center;
  background-repeat: no-repeat;
}

section nav {
  width: 100%;
  display: flex;
  align-items: center;
  justify-content: space-around;
  box-shadow: 0 0 10px #089da1;
  background: #fff;
  position: fixed;
  left: 0;
  z-index: 100;
}

section nav .logo img {
  width: 100px;
  cursor: pointer;
  margin: 8px 0;
}

section nav li {
  display: inline-block;
  padding: 0 10px;
}

section nav li a {
  color: #000;
  text-decoration: none;
  list-style: none;
}

section nav li a: hover {
  color: #089da1;
}

```



```

.featured-books{
width: 100%;
height: 100vh;
padding: 70px 0;
}

.featured-books h1{
display: flex;
align-items: center;
justify-content: center;
margin-bottom: 30px;
font-size: 45px;
}

.featured-books .featured-book-box{
width: 95%;
height: 60vh;
margin: 0 auto;
display: grid;
grid-template-columns: 1fr 1fr 1fr 1fr 1fr 1fr 1fr 1fr 1fr 1fr 1fr 1fr 1fr 1fr 1fr;
overflow: hidden;
overflow-x: scroll;
}

.featured-books .featured-book-box .featured-book-card{
width: 250px;
height: 420px;
text-align: center;
padding: 5px;
border: 1px solid #919191;
margin: auto 20px;
}

.featured-books .featured-book-box .featured-book-card:hover{
box-shadow: 0 0 5px #089da1;
}

.featured-books .featured-book-box .featured-book-card .featured-book-img img{
width: 150px;
height: 230px;
}

.featured-books .featured-book-box .featured-book-card .featured-book-tag h2{
margin: 12px;
}

.featured-books .featured-book-box .featured-book-card .featured-book-tag .writer{
color: #919191;
}

.featured-books .featured-book-box .featured-book-card .featured-book-tag .categories{
color: #089da1;
margin-top: 8px;
}

.featured-books .featured-book-box .featured-book-card .featured-book-tag .book-price{

```

```

.social-icon i:hover{
color: #089da1;
transform: scale(1.1);
}

section .main{
display: flex;
align-items: center;
justify-content: space-around;
position: relative;
top: 10%;
}

section .main h1{
position: relative;
font-size: 55px;
top: 80px;
left: 25px;
}

section .main h1 span{
color: #089da1;
}

section .main p{
width: 650px;
text-align: justify;
line-height: 22px;
position: relative;
top: 125px;
left: 25px;
}

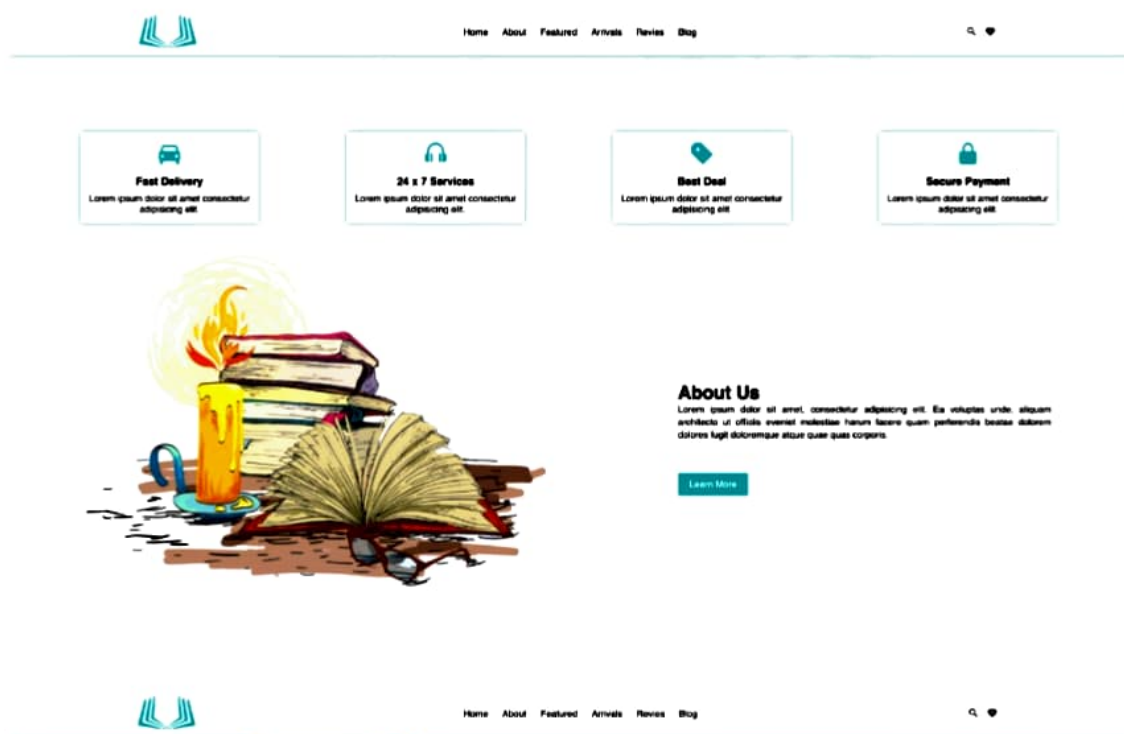
section .main .main-tag .main-btn{
background: #089da1;
padding: 10px 20px;
position: relative;
top: 200px;
left: 25px;
color: #fff;
text-decoration: none;
font-size: 20px;
}

section .main img{
width: 780px;
position: relative;
top: 90px;
left: 20px;
}

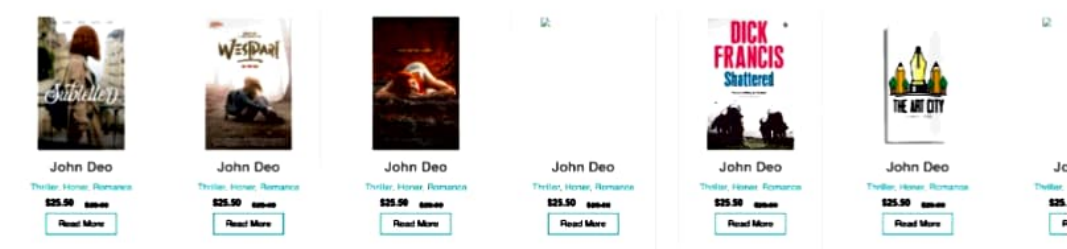
/*----- services -----*/
.sevices{
width: 100%;
height: auto;
margin: 35px 0;
}

```

# Output: (screenshot)




## Featured Books







## New Arrivals



## Our Blog



### Bliger

Lorem ipsum dolor sit amet consectetur adipiscing elit. Adipiscing soluta architecto temporibus unde, quam autem. Runt minus neque nulla repudiandae ex corpora. Consectetur conmodi mollitia veritatis minima magni noni. Sequi.



### Bliger

Lorem ipsum dolor sit amet consectetur adipiscing elit. Adipiscing soluta architecto temporibus unde, quam autem. Runt minus neque nulla repudiandae ex corpora. Consectetur conmodi mollitia veritatis minima magni noni. Sequi.



### Bliger

Lorem ipsum dolor sit amet consectetur adipiscing elit. Adipiscing soluta architecto temporibus unde, quam autem. Runt minus neque nulla repudiandae ex corpora. Consectetur conmodi mollitia veritatis minima magni noni. Sequi.



Lorem ipsum dolor sit amet consectetur adipiscing elit. Penatibus, cupiditate doloribus autem sequi adipiscing aliquam. Recusandae, cum modis natus dolutus aliquam. Aenean, voluptatem ipsum sit. Aliquam.

### Quick Link

[Home](#)  
[About](#)  
[Featured](#)  
[Arrivals](#)  
[Reviews](#)  
[Blog](#)

### Contact Info

+91 12 345 6789  
+91 22 444 567  
bookstore08@gmail.com

### News Letter

[f](#) [t](#) [in](#)

### Newsletter

you mail of home

[Subscribe](#)

**Name of Student: ROSHNI RAI**

**Roll Number: 08**

**Experiment No: 4**

**Title: Create an external style sheet named as “external\_css.css” and provide some styles for h2, hr, p & a tags. Create an html file named as “4Style\_sheet.html”**

- Include the external style sheet with necessary tag.
- Include the internal style sheet for body tags & also use class name, so that the style can be applied for all tags.
- Include a <p> tags with inline style sheet.

**Code:**

```
<!DOCTYPE html>
<html lang="en">
<head>
  <meta charset="UTF-8">
  <meta name="viewport" content="width=device-width, initial-scale=1.0">
  <title>Style Sheet Example</title>
  <!-- External Style Sheet -->
  <link rel="stylesheet" href="4_style_sheet.css">

  <style>
    /* Internal Style Sheet for body tags using a class */
    .body-styles {
      background-color: #lightgray;
      font-family: Arial, sans-serif;
    }
  </style>
</head>
<body class="body-styles">
  <!-- Internal Style for p tag -->
  <p style="font-weight: bold;">This is a paragraph with inline style.</p>

  <!-- Sample usage of other tags -->
  <h2>Heading 2</h2>
  <hr>
  <p>This is a paragraph.</p>
  <a href="#">This is a link</a>
</body>
</html>
```

```
/* external_css.css */

/* Styles for h2 tag */
h2 {
  color: blue;
  font-size: 24px;
}

/* Styles for hr tag */
hr {
  border: 1px solid black;
}

/* Styles for p tag */
p {
  color: green;
}

/* Styles for a tag */
a {
  text-decoration: none;
  color: red;
}
```

**Output: (screenshot)**

This is a paragraph with inline style.

Heading 2

This is a paragraph.

This is a link