

Retail Shops

Is it raining?

Not Raining

date

01-01-2023

31-12-2024

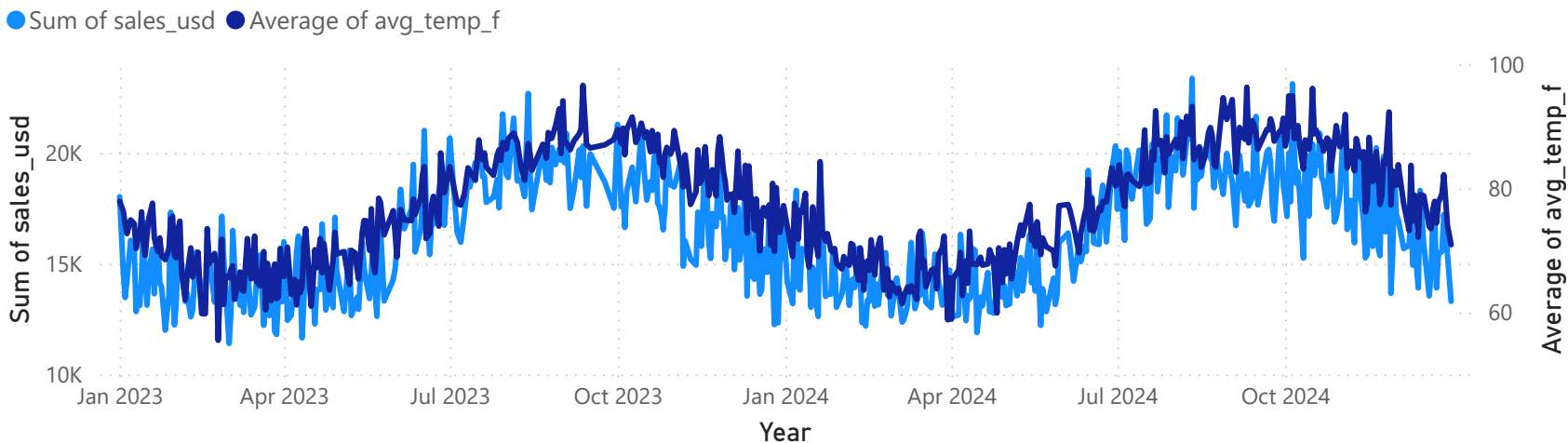
489K

customers

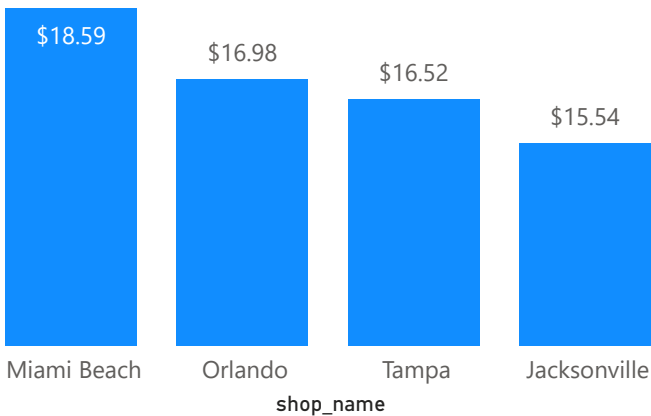
\$8.33M

Sales

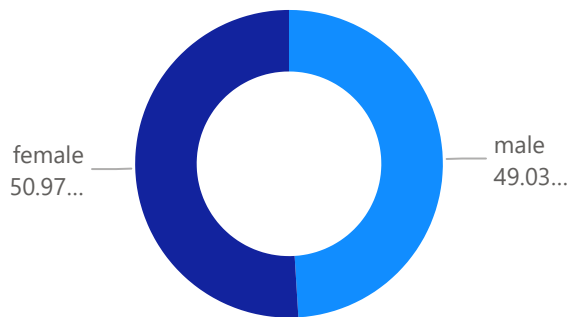
Sales and Temperature



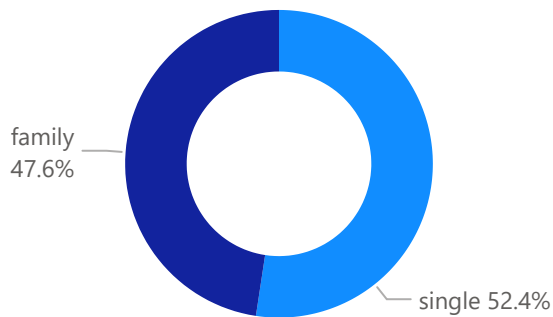
Average sales by shops



male and female



single and family



Year	sales_usd	sales_per_customer
2023	59,18,561.72	\$16.90
Qtr 1	12,52,524.92	\$16.93
Qtr 2	13,56,137.71	\$16.90
Qtr 4	15,68,675.56	\$16.85
Qtr 3	17,41,223.53	\$16.91
2024	59,58,650.46	\$16.90
Qtr 1	12,74,963.47	\$16.87
Qtr 2	13,49,833.35	\$16.90
Qtr 4	15,93,507.35	\$16.94
Qtr 3	17,40,346.29	\$16.87
Total	1,18,77,212.18	\$16.90