

SampleSuperstore

Texas

First State

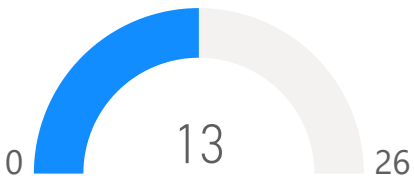
Allen

First City

-39.88

Profit

Quantity



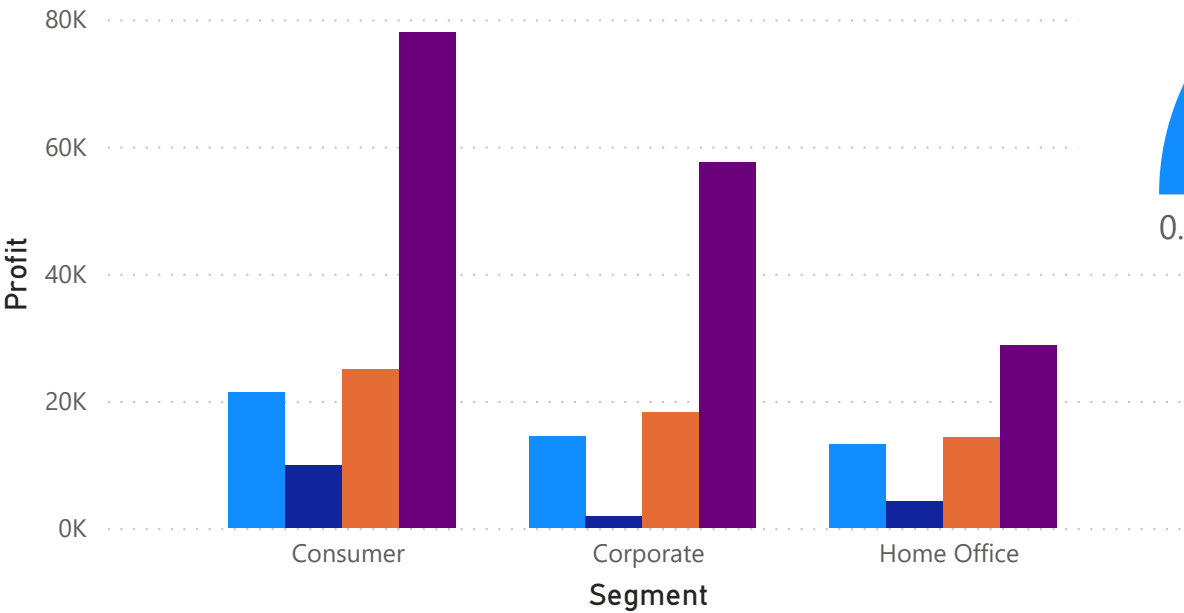
City



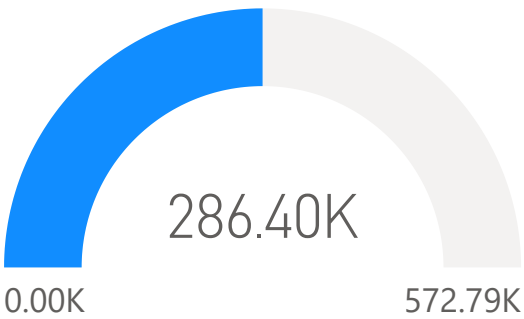
City	Profit
Aberdeen	6.63
Abilene	-3.76
Akron	-186.64
Albuquerque	634.09
Alexandria	318.62
Allen	-39.88
Allentown	-226.45
Altoona	-1.18
Amarillo	-387.97
Anaheim	1,234.00
Andover	124.19
Ann Arbor	228.92
Antioch	9.33
Apopka	54.36
Apple Valley	292.59
Appleton	554.77
Arlington	4,169.70
Arlington Heights	1.23
Arvada	59.86
Asheville	77.51
Athens	479.32
Atlanta	6,993.66
Atlantic City	11.68
Total	2,86,397.02

Profit by Segment and Ship Mode

Ship Mode First Class Same Day Second Class Standard Class



Profit



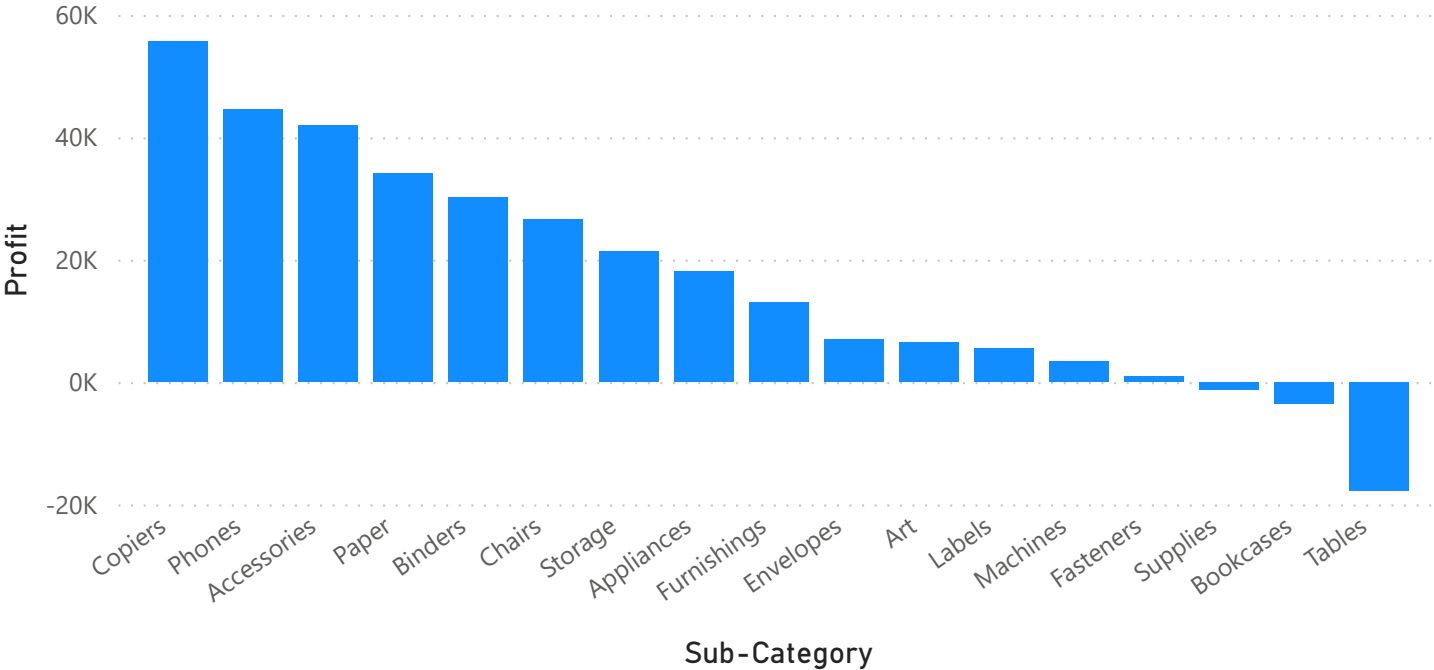
38K

Quantity

1.56K

Discount

Profit by Sub-Category



Profit by Category



Profit by Region

