



## HR ANALYTICS FOR ATTRITION

Employee Count

1,470

Attrition count

237

Attrition rate

16.12%

active emp

1,233

Avg. Age

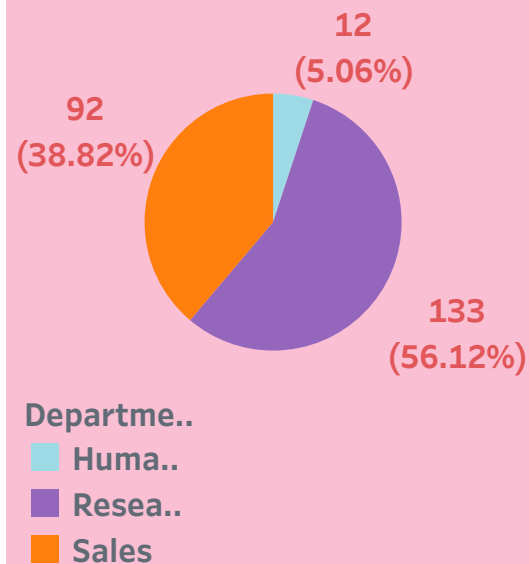
37

### attrition by Gender

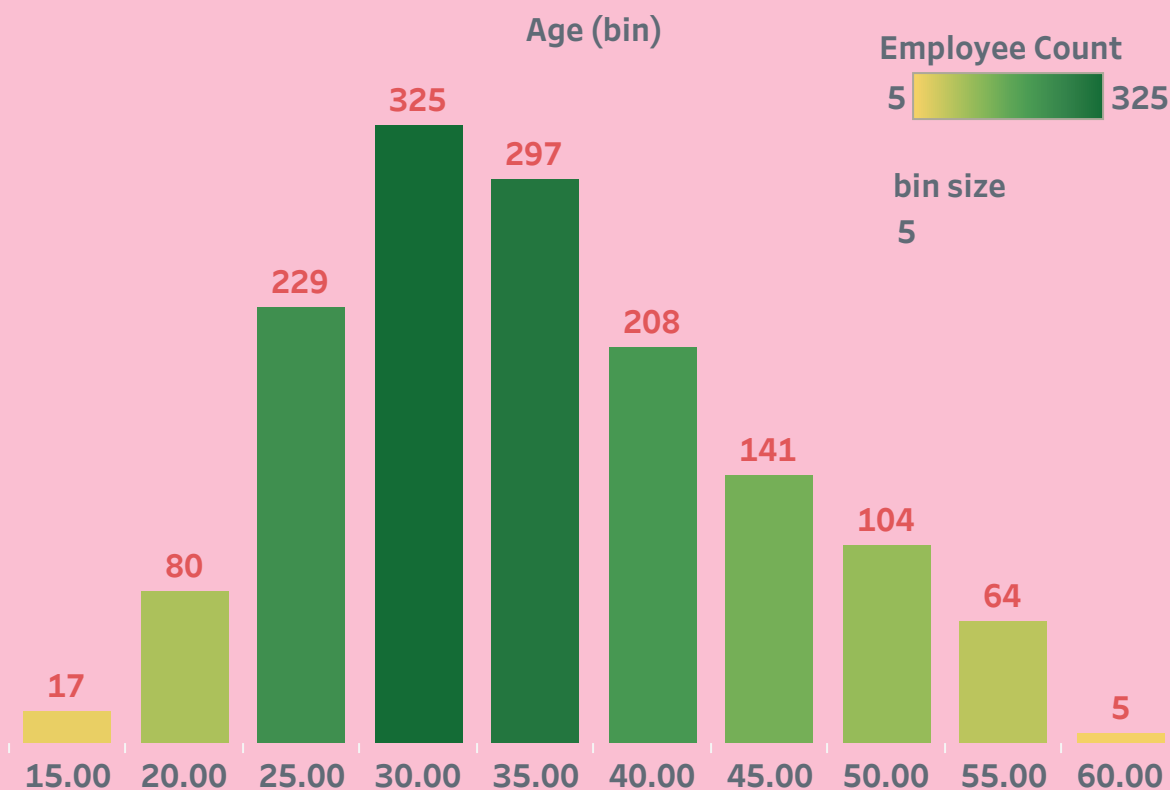
Female 87

Male 150

### Department wise Attrition



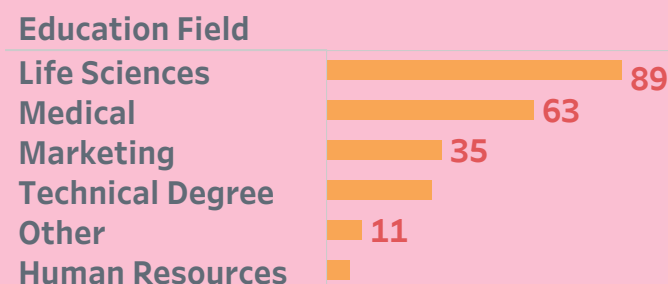
### NO of Employee by Age Group



### Job Satisfaction Rating

Job Role	Job Satisfaction				Grand Total
	1	2	3	4	
Healthcare R..	26	19	43	43	131
Human Resou..	10	16	13	13	52
Laboratory Te..	56	48	75	80	259
Manager	21	21	27	33	102
Manufacturin..	26	32	49	38	145
Research Dire..	15	16	27	22	80
Research Scie..	54	53	90	95	292
Sales Executi..	69	54	91	112	326
Sales Repres..	12	21	27	23	83
Grand Total	289	280	442	459	1,470

### Field wise attrition



### attrition Rate by Gender for different Age group

