



genpact

Business Analyst Dashboard

438K
Sum of Amount

37K
Sum of Profit

5615
Sum of Quantity

121K
Sum of AOV

Qtr 1

Qtr 2

Qtr 3

Qtr 4

All



438K
Sum of Amount

37K
Sum of Profit

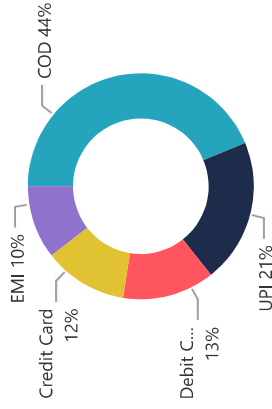
5615
Sum of Quantity

121K
Sum of AOV

Sum of Amount by CustomerName



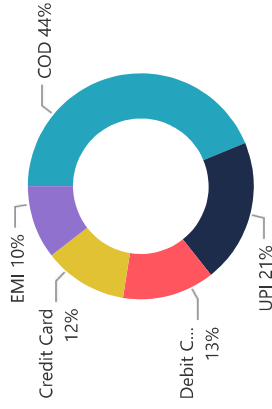
Sum of Quantity by PaymentMode



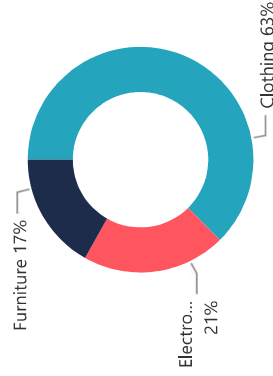
Sum of Amount by CustomerName



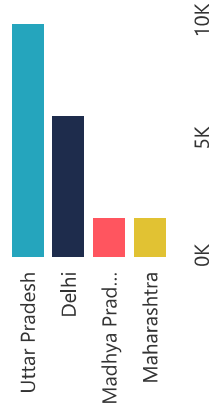
Sum of Quantity by PaymentMode



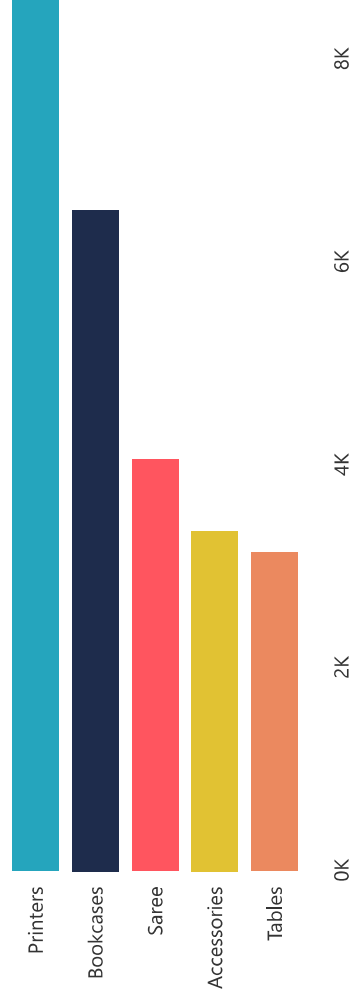
Sum of Quantity by Category



Profit by Sub-Category



Profit by Sub-Category



Profit & Loss by Month

