



All



\$2.19T

PY Market Cap: \$1.57T  
PY Δ: \$616bn 39% ↑



\$3.59T

PY Market Cap: \$2.99T  
PY Δ: \$594bn 20% ↑




\$2.09T

PY Market Cap: \$1.76T  
PY Δ: \$331bn 19% ↑



\$1.45T

PY Market Cap: \$0.91T  
PY Δ: \$540bn 59% ↑




\$3.15T

PY Market Cap: \$2.79T  
PY Δ: \$354bn 13% ↑



\$3.39T

PY Market Cap: \$1.22T  
PY Δ: \$2,163bn 177% ↑



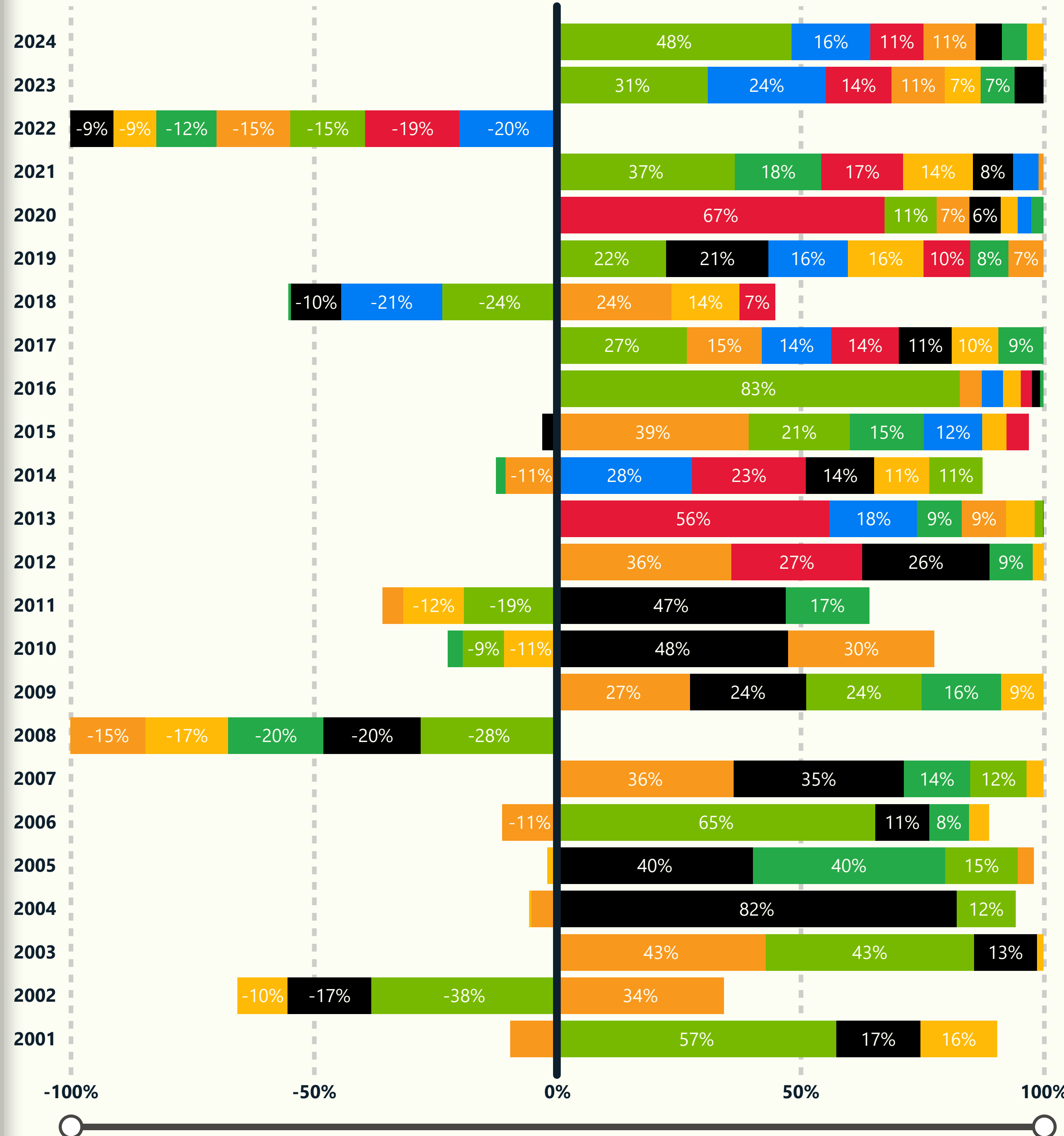
\$1.11T

PY Market Cap: \$0.79T  
PY Δ: \$318bn 40% ↑

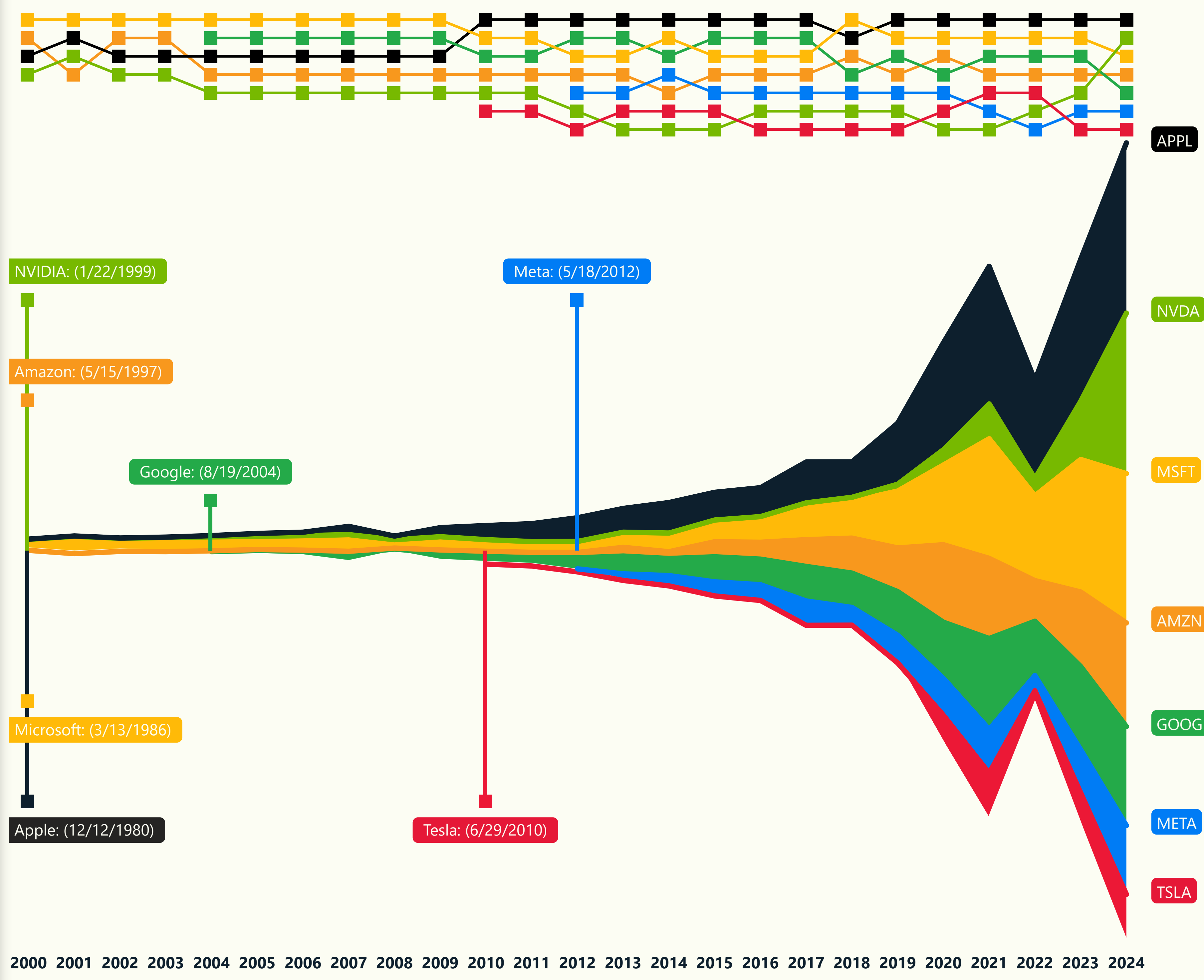
YEARLY COMPANY METRICS

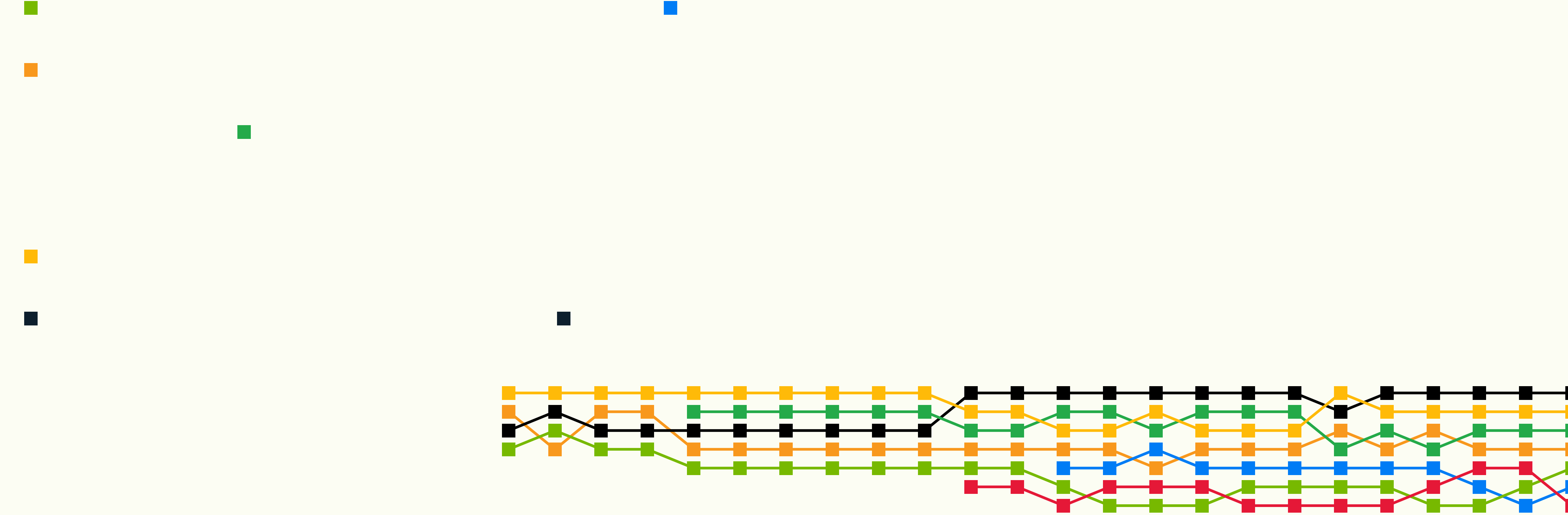
Mag 7	M Cap	Δ PP	Δ PP %
2024	\$16.95T	\$4.92T	41%
	\$2.09T	\$0.33T	19%
	\$3.15T	\$0.35T	13%
	\$1.11T	\$0.32T	40%
	\$2.19T	\$0.62T	39%
	\$3.59T	\$0.59T	20%
	\$3.39T	\$2.16T	177%
	\$1.45T	\$0.54T	59%
2023	\$12.04T	\$5.11T	74%
	\$1.76T	\$0.61T	53%
	\$2.79T	\$1.01T	56%
	\$0.79T	\$0.40T	103%
	\$1.57T	\$0.71T	83%
	\$2.99T	\$0.93T	45%
	\$1.22T	\$0.86T	236%
	\$0.91T	\$0.59T	184%
2022	\$6.93T	(\$4.82T)	-41%
	\$1.15T	(\$0.77T)	-40%
	\$1.79T	(\$0.74T)	-29%
	\$0.39T	(\$0.67T)	-63%
	\$0.86T	(\$0.83T)	-49%
	\$2.07T	(\$0.84T)	-29%
	\$0.36T	(\$0.37T)	-50%
	\$0.32T	(\$0.60T)	-65%
2021	\$11.75T	\$3.22T	38%
	\$1.92T	\$0.73T	62%
	\$2.52T	\$0.84T	50%
	\$1.06T	\$0.39T	59%
	\$1.69T	\$0.06T	3%
	\$2.90T	\$0.65T	29%
	\$0.74T	\$0.41T	128%
	\$0.92T	\$0.14T	19%
2020	\$8.53T	\$3.39T	66%

% MARKET CAP CHANGE VS PREVIOUS PERIOD



STACKED EXPANSION MARKET CAP GROWTH





Year	Symbol	Label	Year	2 - Middle of Max Yearly	Label	Order	Label
2000	Plug			8,476,500,000,000.00			8,476,500,000,000.00
2000	TSLA			8,476,500,000,000.00			
2000	META			8,476,500,000,000.00			
2000	GOOGL			8,476,500,000,000.00			
2000	AMZN	1997		8,476,500,000,000.00	5		12,109,285,714,285.71
2000	MSFT	1986		8,476,500,000,000.00	2		4,843,714,285,714.29
2000	NVDA	1999		8,476,500,000,000.00	6		14,531,142,857,142.86
2000	APPL	1980		8,476,500,000,000.00	1		2,421,857,142,857.14
2001	Plug			8,476,500,000,000.00			8,476,500,000,000.00
2001	TSLA			8,476,500,000,000.00			
2001	META			8,476,500,000,000.00			
Total				8,476,500,000,000.00			

Logo

M Cap



\$3.59T



\$3.39T



\$3.15T



\$2.19T



\$2.09T



\$1.45T



\$1.11T

Total

\$16.95T