



Overall



Vehicle Type



Revenue



Cancellation



Ratings

Date

01-07-2024

31-07-2024

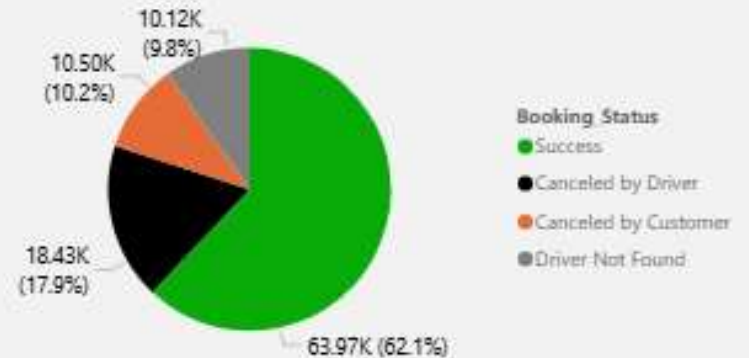
Total bookings count

1,03,024

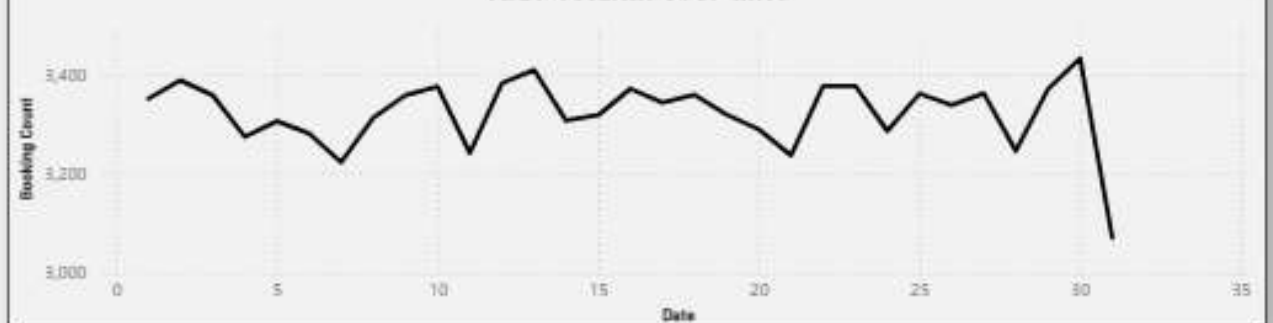
Total successful bookings val

35M

Booking status breakdown



Ride volumn over time





Overall



Vehicle Type



Revenue



Cancellation



Ratings

Vehicle Type	Total Booking Value	Success Booking Value	Avg. Distance Travelled	Total Distance Travelled
 Prime Sedan	8.30M	5.22M	15.76	234.54K
 Prime SUV	10.10M	4.88M	15.27	223.85K
 Prime Plus	10.24M	5.02M	15.61	227.19K
 Mini	10.11M	4.89M	15.64	225.70K
 Auto	10.28M	5.05M	11.02	92.04K
 Bike	10.20M	4.97M	24.97	227.75K
 E-Bike	10.28M	5.05M	15.58	230.84K



Overall



Vehicle Type



Revenue

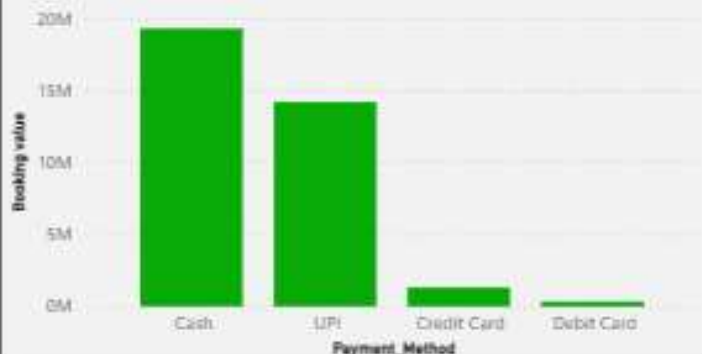


Cancellation



Ratings

Revenue by payment method



Date

01-07-2024

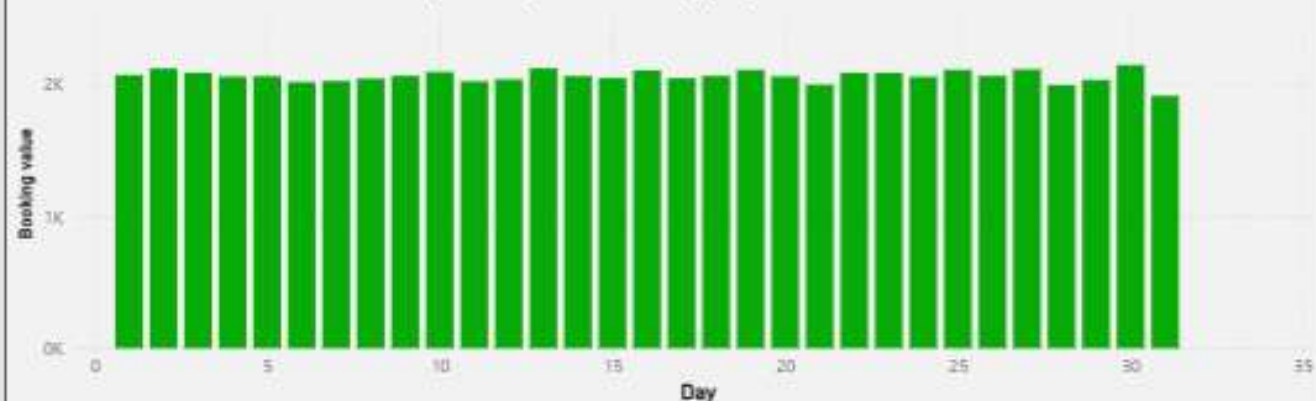
31-07-2024

Top 5 Customer

Customer ID Sum of Booking Value

CID308763	6281
CID353074	6110
CID734557	6177
CID785112	8025
CID836942	6019
Total	32612

day to day Revenue by payment method





Overall



Vehicle Type



Revenue



Cancellation



Ratings

Date

01-07-2024

31-07-2024

Total bookings

1,03,024

Succeeded Bookings

63,967

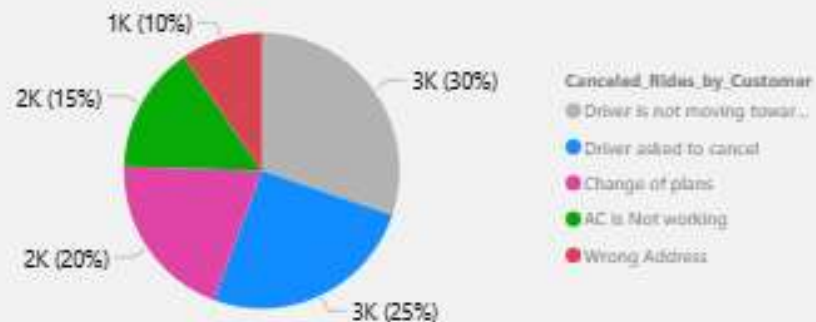
Canceled Bookings

28,933

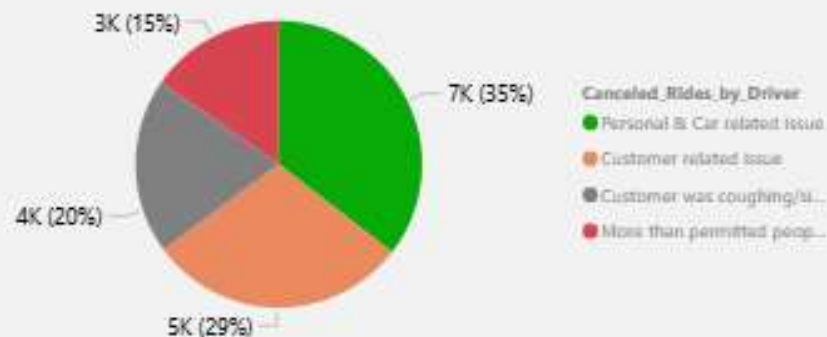
Cancellation rate

28%

canceled rides by customer



booking cancel by riders





Overall



Vehicle Type



Revenue



Cancellation



Ratings

Date

01-07-2024

31-07-2024

Driver's Rating

Prime Sedan	Prime SUV	Prime Plus	Mini	Auto	Bike	E-Bike
3.99	4.01	4.00	3.99	4.00	3.98	4.01

Customer's Rating

Prime Sedan	Prime SUV	Prime Plus	Mini	Auto	Bike	E-Bike
4.00	4.00	4.01	4.00	4.00	3.99	3.99