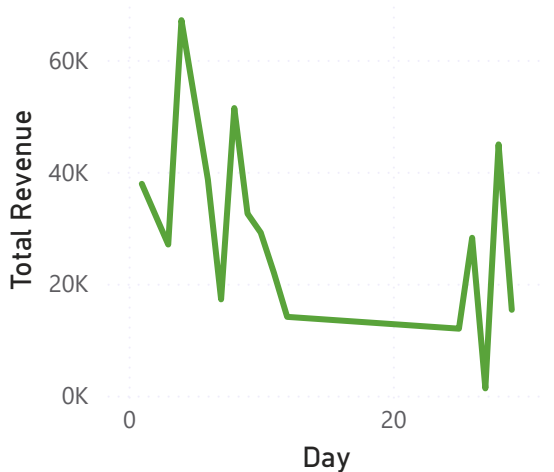


# SALES ANALYTICS DASHBOARD

Total Revenue

4.05K

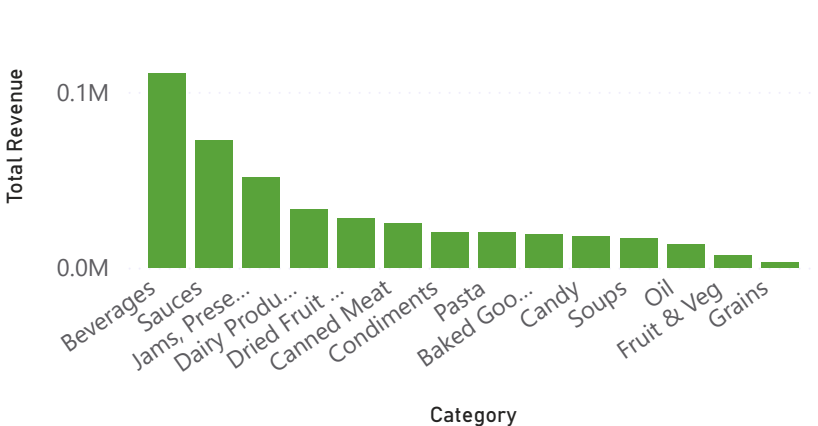
Sales Trend



Total Orders

195

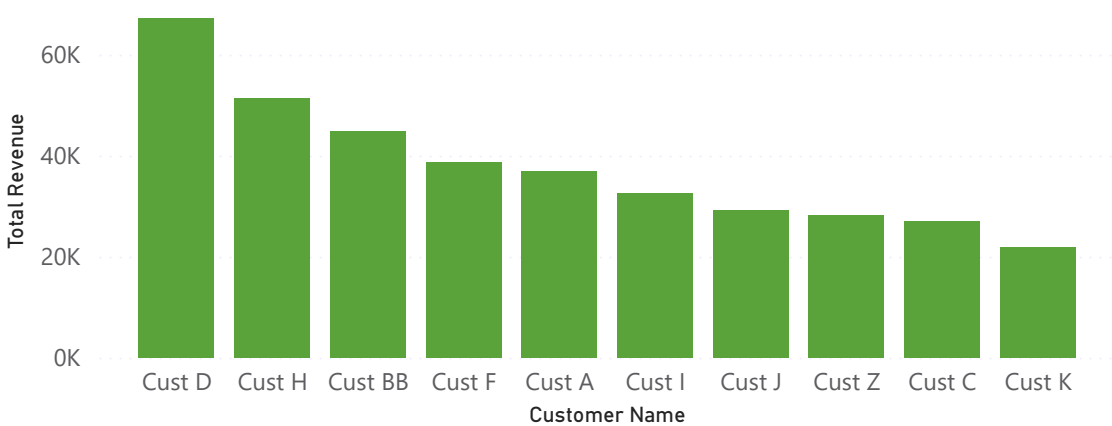
Total Revenue by Category



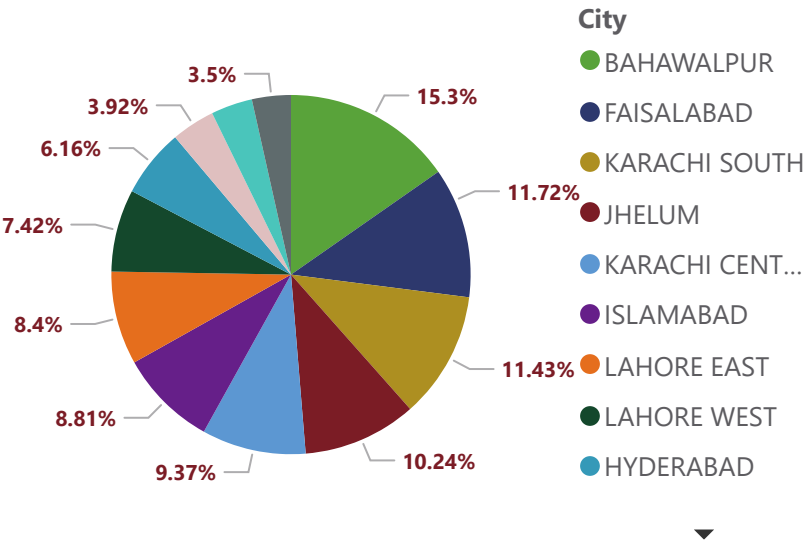
Total Customers

15

Top 10 customers



Sales by Region



Product Name	Category	Sum of Quantity	Total Revenue
Almonds	Dried Fruit & Nuts	444	4,440.00
Boysenberry Spread	Jams, Preserves	406	10,150.00
Cajun Seasoning	Condiments	684	15,048.00
Chai	Beverages	683	12,294.00
Chocolate	Candy	1399	17,837.25
Chocolate Biscuits Mix	Baked Goods & Mixes	1383	12,723.60
Clam Chowder	Soups	1744	16,829.60
Coffee	Beverages	1641	75,486.00
Crab Meat	Canned Meat	1384	25,465.60
Curry Sauce	Sauces	1815	72,600.00
Dried Apples	Dried Fruit & Nuts	180	9,540.00
Dried Pears	Dried Fruit & Nuts	344	10,250.00
Dried Plums	Dried Fruit & Nuts	1057	3,699.50
Total		20682	4,38,566.16

Payment Type

Cash

Check

Credit Card

Salesperson

Ahmed Ali

Kamran Ah...

Muhamma...

Munir Nizar

Salim Kanc...

Salman Sh...

Shahid Raza

Tausif Ali