

HOME

Best/Worst Seller

817.86K

Total Revenue

38.31

Avg. Order Value

49574

Total Pizzas Sold

21350

Total orders

2.32

Avg. Pizzas Per Order

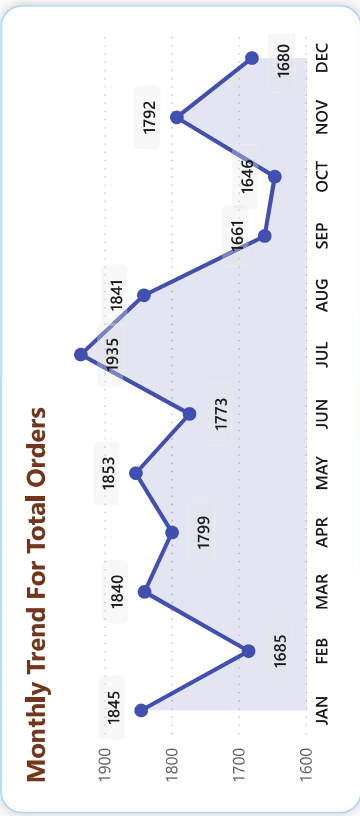
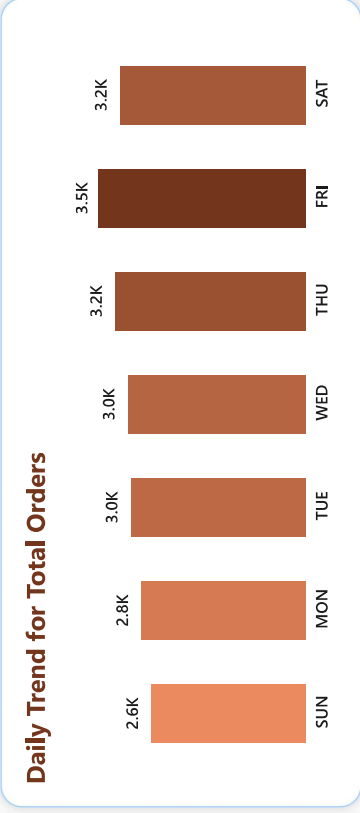
BUSIEST DAYS & TIMES

DAYS

Orders are highest on weekends, Friday/Saturday evenings.

MONTHLY

There are maximum orders from month of July and January.



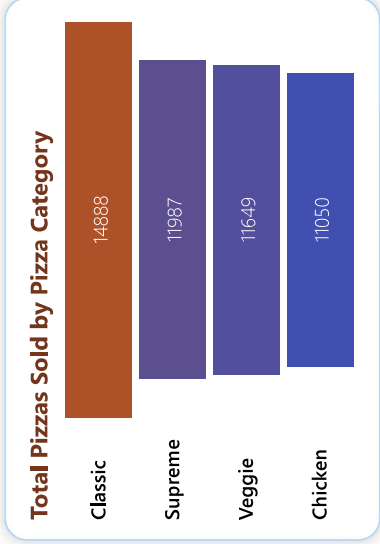
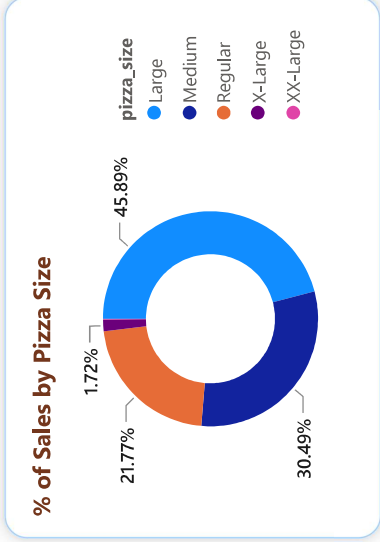
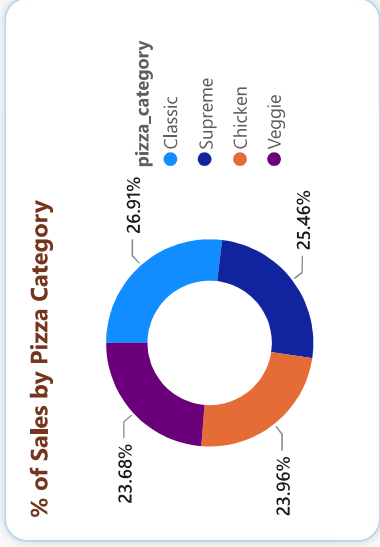
SALES PERFORMANCE

CATEGORY

Classic Category contribute to maximum sales & total orders.

SIZE

Large size pizza contributes to maximum sales.



BEST SELLERS

REVENUE

The Thai Chicken Pizza contributes to maximum revenue.

QUANTITY

The Classic Deluxe Pizza contributes to maximum Total Quantities.

WORST SELLERS

REVENUE

The Brie Carre Pizza contributes to minimum revenue.

QUANTITY

The Brie Carre Pizza contributes to minimum Total Quantities.

817.86K

Total Revenue

38.31

Avg. Order Value

49574

Total Pizzas Sold

21350

Total orders

2.32

Avg. Pizzas Per Order

