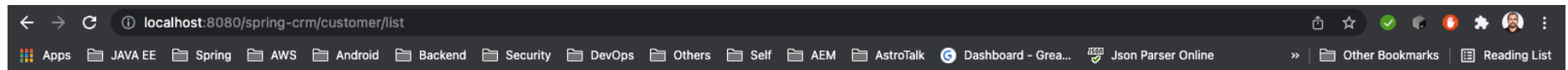


Read (Get All) – Landing Page –

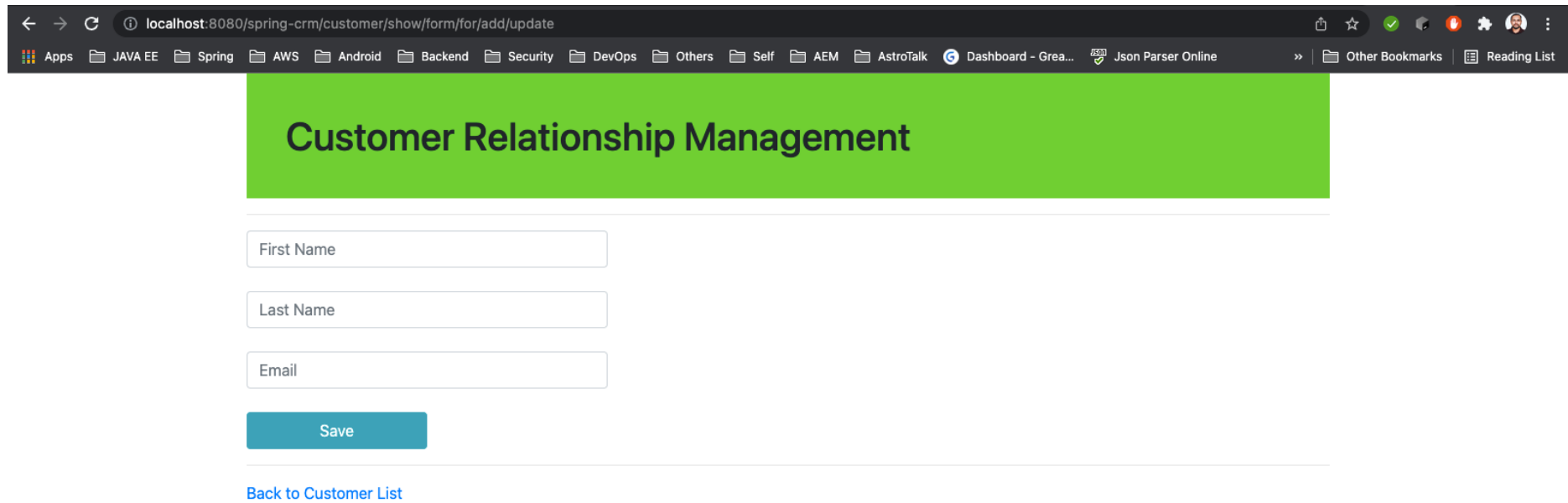


Customer Relationship Management

Add Customer

First Name	Last Name	Email	Action
Rajat	Jain	contact@rajatjain.xyz	<button>Update</button> <button>Delete</button>
Subhash	V	akhilsnaik@live.com	<button>Update</button> <button>Delete</button>
Barun	Bandhopadhyay	bb@gmail.com	<button>Update</button> <button>Delete</button>

Add – (On Clicking Add Customer Button)



The screenshot shows a web browser window with the address bar displaying `localhost:8080/spring-crm/customer/show/form/for/add/update`. The browser's bookmark bar includes links to 'Apps', 'JAVA EE', 'Spring', 'AWS', 'Android', 'Backend', 'Security', 'DevOps', 'Others', 'Self', 'AEM', 'AstroTalk', 'Dashboard - Grea...', 'Json Parser Online', 'Other Bookmarks', and 'Reading List'. The main content area features a green header with the text 'Customer Relationship Management'. Below the header, there is a form with three input fields: 'First Name', 'Last Name', and 'Email'. A blue 'Save' button is positioned below the 'Email' field. At the bottom of the form, there is a blue link labeled 'Back to Customer List'.

Customer Relationship Management

First Name

Last Name

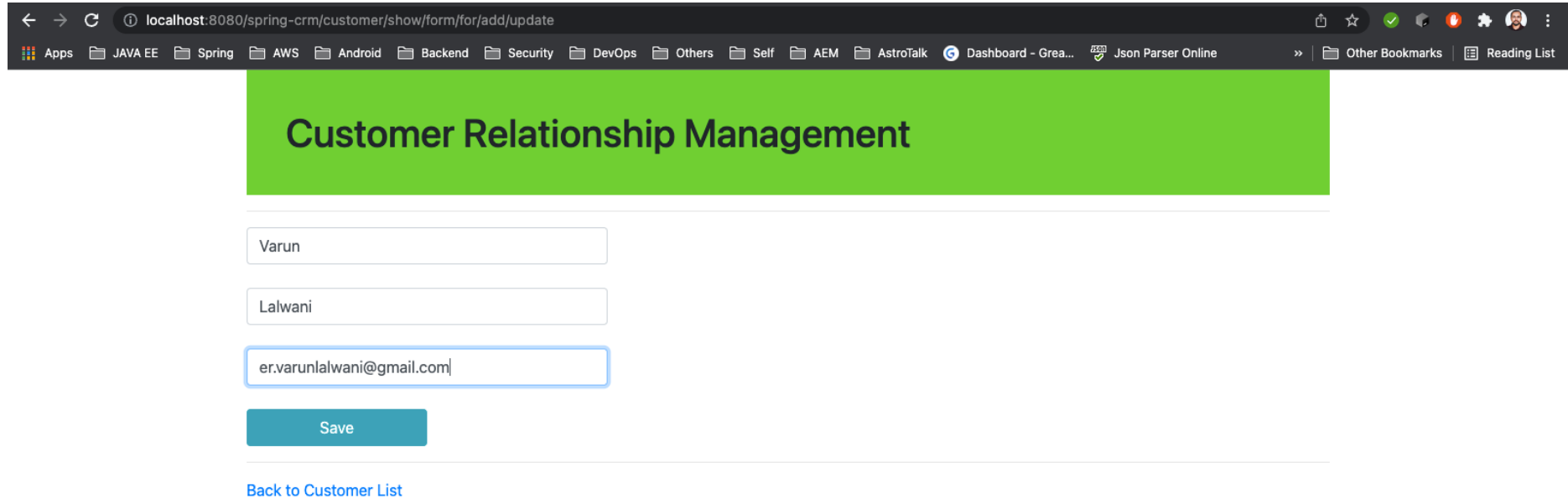
Email

Save

[Back to Customer List](#)

Please see next page for screenshot with filled form details –

Add – (After filling details -)



The screenshot shows a web browser window with the address bar displaying `localhost:8080/spring-crm/customer/show/form/for/add/update`. The browser's bookmark bar includes links to 'Apps', 'JAVA EE', 'Spring', 'AWS', 'Android', 'Backend', 'Security', 'DevOps', 'Others', 'Self', 'AEM', 'AstroTalk', 'Dashboard - Grea...', 'Json Parser Online', 'Other Bookmarks', and 'Reading List'. The main content area features a green header with the text 'Customer Relationship Management'. Below the header, there is a form with three input fields: the first contains 'Varun', the second contains 'Lalwani', and the third contains 'er.varunlalwani@gmail.com'. A blue 'Save' button is positioned below the email field. At the bottom of the form, there is a blue link labeled 'Back to Customer List'.

Customer Relationship Management

Varun

Lalwani

er.varunlalwani@gmail.com

Save

[Back to Customer List](#)

Please see next page for screenshot with updated list of customers after adding –

Add – (List of customers After Saving details -)

localhost:8080/spring-crm/customer/list

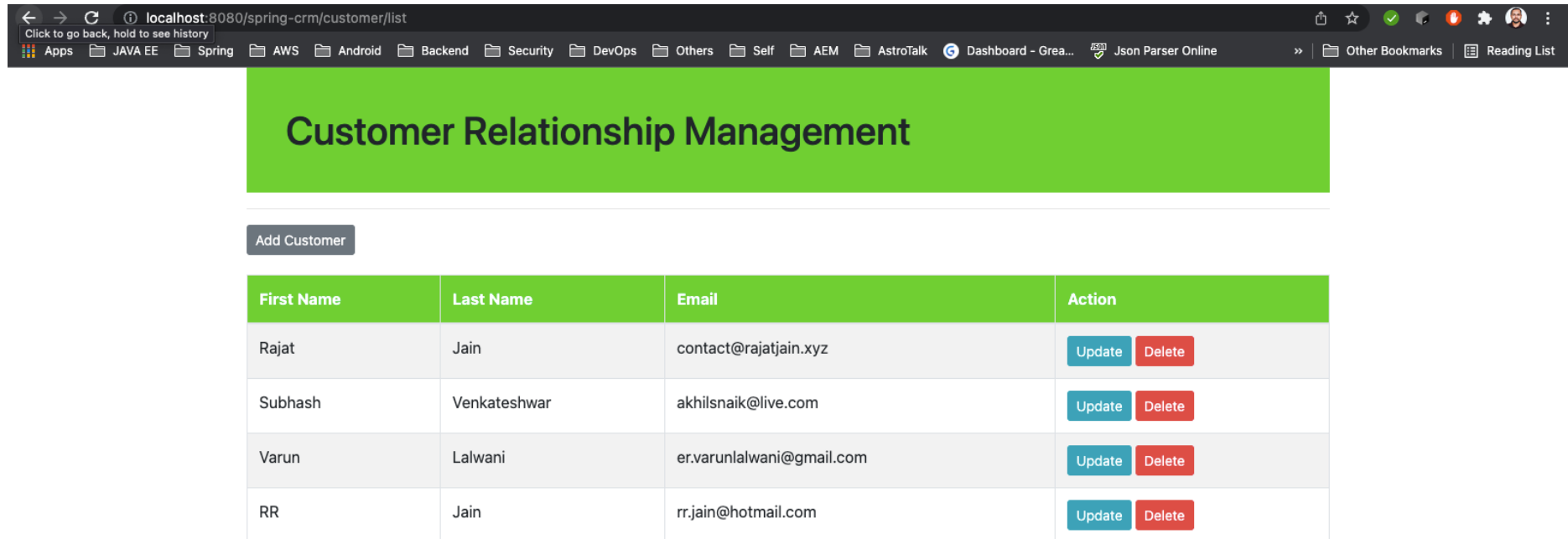
Apps JAVA EE Spring AWS Android Backend Security DevOps Others Self AEM AstroTalk Dashboard - Grea... Json Parser Online Other Bookmarks Reading List

Customer Relationship Management

Add Customer

First Name	Last Name	Email	Action
Rajat	Jain	contact@rajatjain.xyz	Update Delete
Subhash	V	akhilsnaik@live.com	Update Delete
Barun	Bandhopadhyay	bb@gmail.com	Update Delete
Varun	Lalwani	er.varunlalwani@gmail.com	Update Delete

Update –Before Updating List –



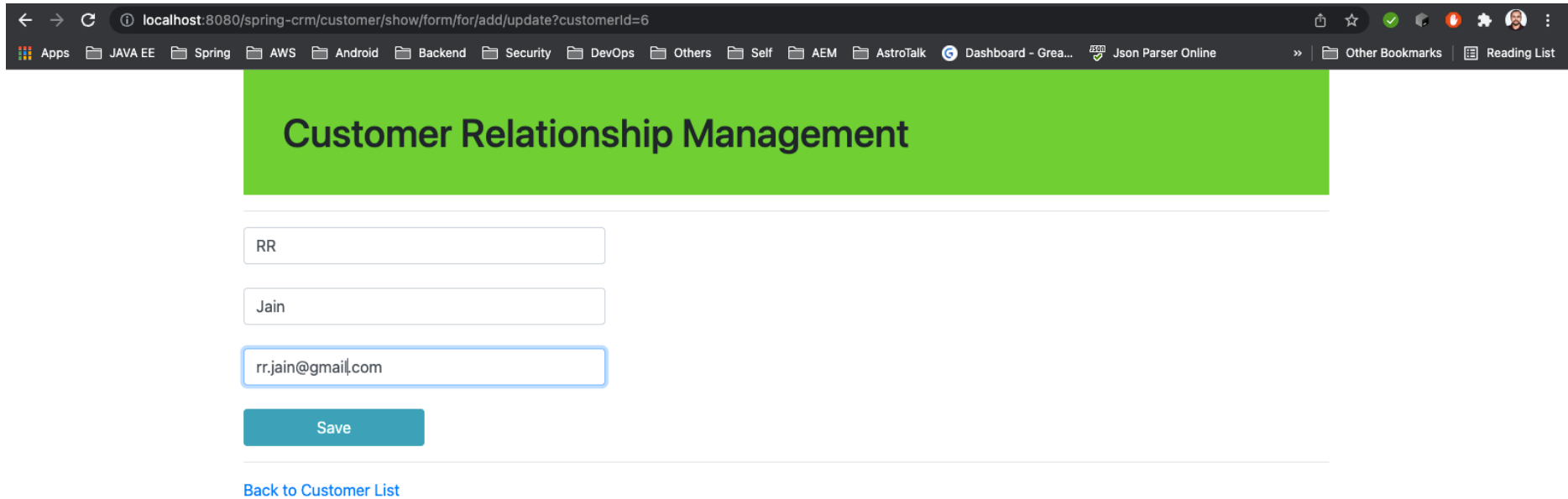
Customer Relationship Management

Add Customer

First Name	Last Name	Email	Action
Rajat	Jain	contact@rajatjain.xyz	Update Delete
Subhash	Venkateshwar	akhilsnaik@live.com	Update Delete
Varun	Lalwani	er.varunlalwani@gmail.com	Update Delete
RR	Jain	rr.jain@hotmail.com	Update Delete

Update – On clicking update button for RR Jain

- changed email to rr.jain@gmail.com from rr.jain@hotmail.com



The screenshot shows a web browser window with the address bar displaying `localhost:8080/spring-crm/customer/show/form/for/add/update?customerId=6`. The browser's bookmark bar includes links to 'Apps', 'JAVA EE', 'Spring', 'AWS', 'Android', 'Backend', 'Security', 'DevOps', 'Others', 'Self', 'AEM', 'AstroTalk', 'Dashboard - Grea...', 'Json Parser Online', 'Other Bookmarks', and 'Reading List'. The main content area features a green header with the text 'Customer Relationship Management'. Below the header, there is a form with three input fields: the first contains 'RR', the second contains 'Jain', and the third contains 'rr.jain@gmail.com'. A blue 'Save' button is positioned below the email field. At the bottom of the form, there is a blue link labeled 'Back to Customer List'.

Customer Relationship Management

RR

Jain

rr.jain@gmail.com

Save

[Back to Customer List](#)

Please see next page for screenshot with updated list of customers after updating –

Update – (List of customers After Updating details -)

localhost:8080/spring-crm/customer/list

Apps | JAVA EE | Spring | AWS | Android | Backend | Security | DevOps | Others | Self | AEM | AstroTalk | Dashboard - Grea... | Json Parser Online | Other Bookmarks | Reading List

Customer Relationship Management

Add Customer

First Name	Last Name	Email	Action
Rajat	Jain	contact@rajatjain.xyz	<button>Update</button> <button>Delete</button>
Subhash	Venkateshwar	akhilsnaik@live.com	<button>Update</button> <button>Delete</button>
Varun	Lalwani	er.varunlalwani@gmail.com	<button>Update</button> <button>Delete</button>
RR	Jain	rr.jain@gmail.com	<button>Update</button> <button>Delete</button>

Delete – on clicking delete button –

The screenshot shows a web browser at the URL `localhost:8080/spring-crm/customer/list`. A modal dialog box is displayed in the center, titled "localhost:8080 says", with the message "Are you sure you want to delete this customer?". The dialog has two buttons: "Cancel" and "OK".

The background of the web application features a green header with the text "Customer Relation". Below the header, there is a button labeled "Add Customer".

Below the button is a table with the following data:

First Name	Last Name	Email	Action
Rajat	Jain	contact@rajatjain.xyz	<button>Update</button> <button>Delete</button>
Subhash	Venkateshwar	akhilsnaik@live.com	<button>Update</button> <button>Delete</button>
Barun	Bandhopadhyay	bb@gmail.com	<button>Update</button> <button>Delete</button>
Varun	Lalwani	er.varunlalwani@gmail.com	<button>Update</button> <button>Delete</button>

Please see next page for screenshot with updated list of customers after deleting –

Delete – (List of customers After deleting Customer-) Deleted Barun Bandopadhyay

← → ↻ ⓘ localhost:8080/spring-crm/customer/list

Apps JAVA EE Spring AWS Android Backend Security DevOps Others Self AEM AstroTalk Dashboard - Grea... Json Parser Online >> Other Bookmarks Reading List

Customer Relationship Management

Add Customer

First Name	Last Name	Email	Action
Rajat	Jain	contact@rajatjain.xyz	<button>Update</button> <button>Delete</button>
Subhash	Venkateshwar	akhilsnaik@live.com	<button>Update</button> <button>Delete</button>
Varun	Lalwani	er.varunlalwani@gmail.com	<button>Update</button> <button>Delete</button>