

Cucumber Report

24-Oct-2022, 1:40:26 pm

Start : Oct 24, 1:38:46.624 pm

End : Oct 24, 1:40:24.641 pm

Duration : 1 m 38.017 s

Features

Scenarios

Steps

PASSED - 1

FAILED - 1

SKIPPED - 1

PASSED - 10

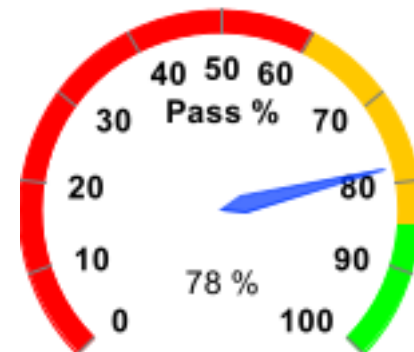
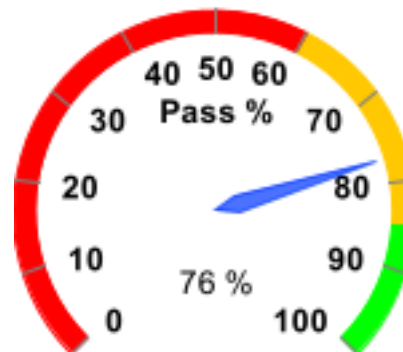
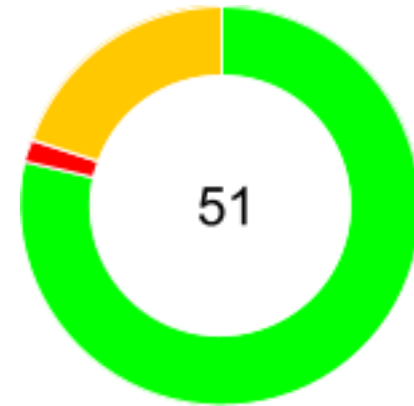
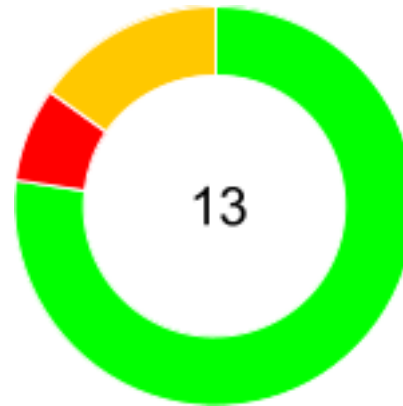
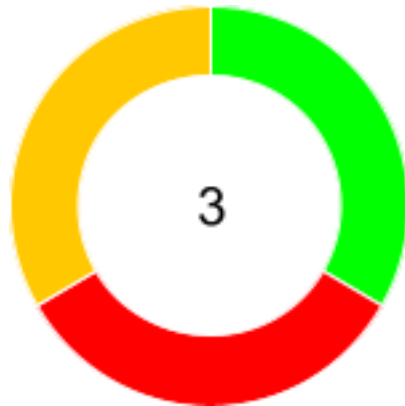
FAILED - 1

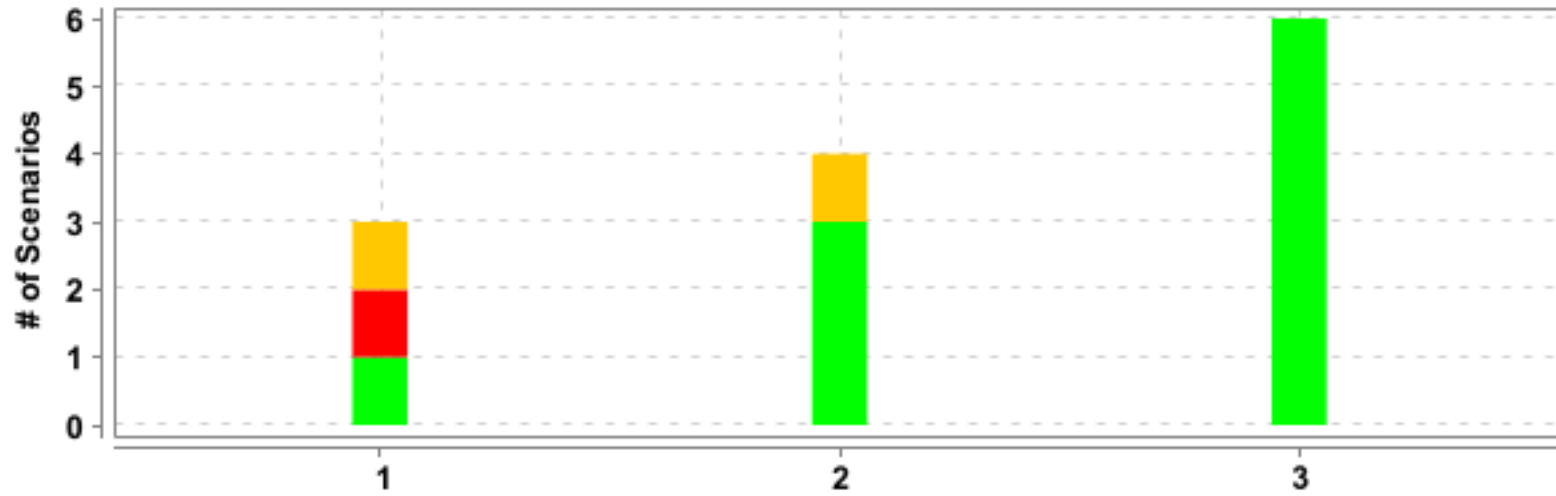
SKIPPED - 2

PASSED - 40

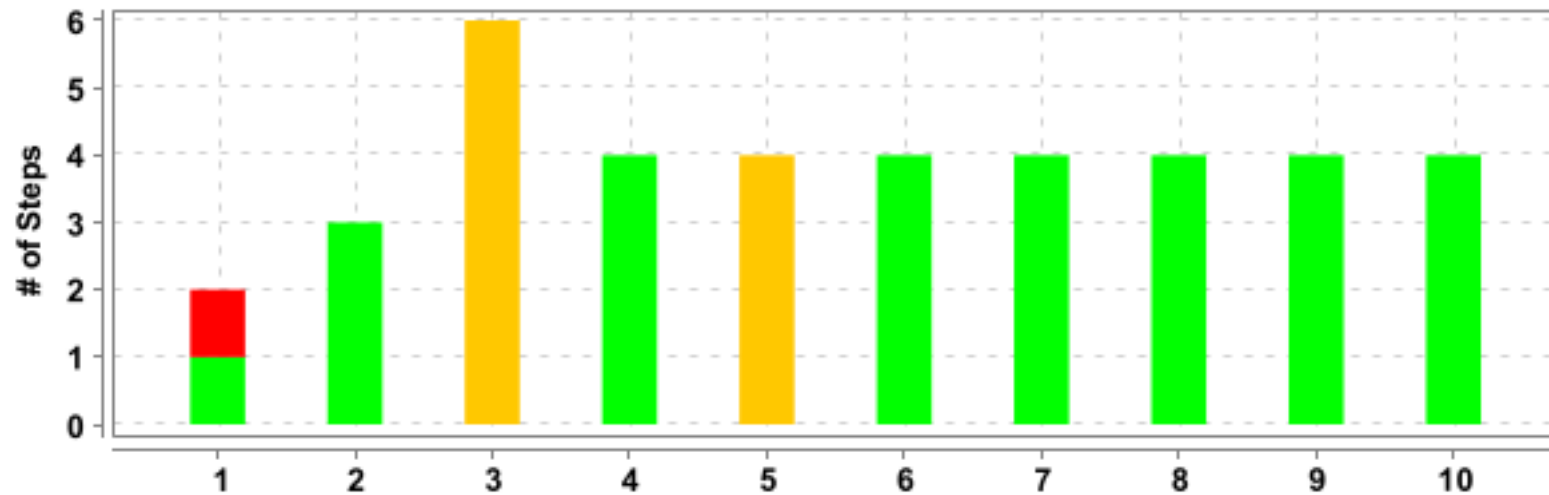
FAILED - 1

SKIPPED - 10

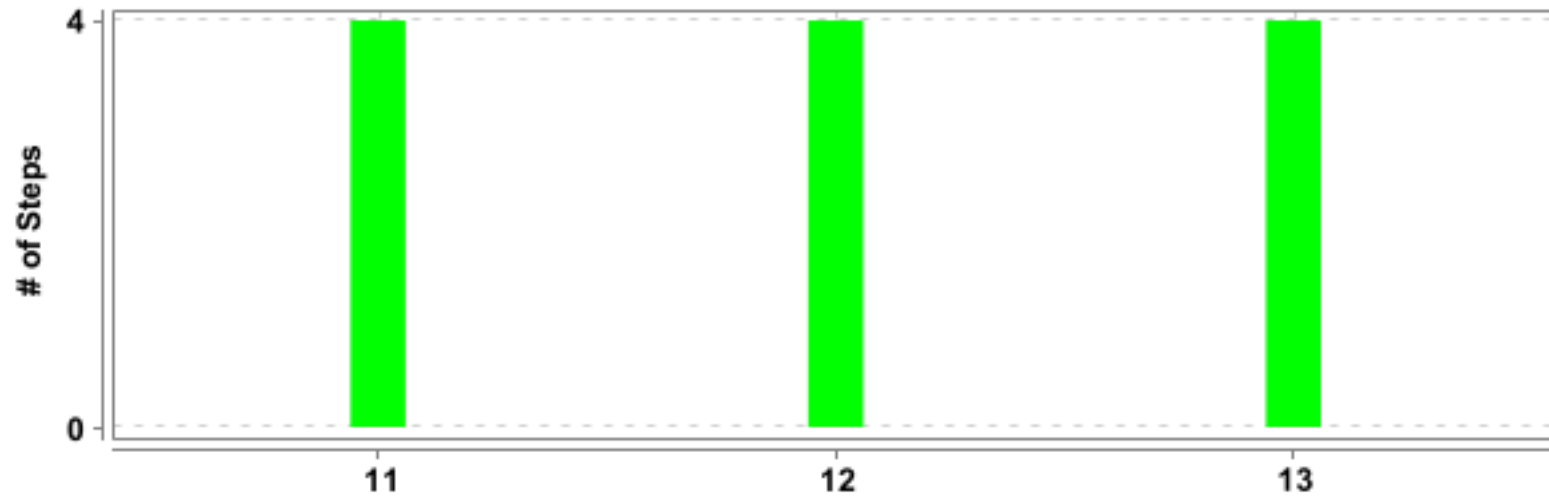




#	Feature Name	T	P	F	S	Duration
1	Login page feature	3	1	1	1	1 m 15.768 s
2	Account Page Feature	4	3	0	1	1 m 37.964 s
3	Contact Us Feature	6	6	0	0	1 m 26.972 s


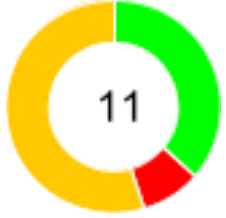


#	Feature Name	Scenario Name	T	P	F	S	Duration
1	<u>Login page feature</u>	<u>Forgot Password link</u>	2	1	1	0	1 m 4.925 s
2	<u>Login page feature</u>	<u>Login page title</u>	3	3	0	0	1 m 5.842 s
3	<u>Login page feature</u>	<u>Login with correct credentials</u>	6	0	0	6	46.589 s
4	<u>Account Page Feature</u>	<u>Accounts page title</u>	4	4	0	0	1 m 5.318 s
5	<u>Account Page Feature</u>	<u>Accounts section count</u>	4	0	0	4	28.964 s
6	<u>Account Page Feature</u>	<u>Accounts page title</u>	4	4	0	0	29.984 s
7	<u>Account Page Feature</u>	<u>Accounts section count</u>	4	4	0	0	32.607 s
8	<u>Contact Us Feature</u>	<u>Contact Us scenario with different set of data</u>	4	4	0	0	1 m 17.833 s
9	<u>Contact Us Feature</u>	<u>Contact Us scenario with different set of data</u>	4	4	0	0	1 m 16.788 s
10	<u>Contact Us Feature</u>	<u>Contact Us scenario with different set of data</u>	4	4	0	0	1 m 17.719 s





#	Feature Name	Scenario Name	T	P	F	S	Duration
11	Contact Us Feature	Contact Us scenario with different set of data	4	4	0	0	1 m 16.748 s
12	Contact Us Feature	Contact Us scenario with different set of data	4	4	0	0	1 m 17.686 s
13	Contact Us Feature	Contact Us scenario with different set of data	4	4	0	0	1 m 26.841 s

(F)- Login page feature

FAILED	DURATION - 1 m 15.768 s	Scenarios		Steps	
/ 1:38:46.624 pm // 1:40:02.392 pm /		Total - 3		Total - 11	
		Pass - 1		Pass - 4	
		Fail - 1		Fail - 1	
		Skip - 1		Skip - 6	

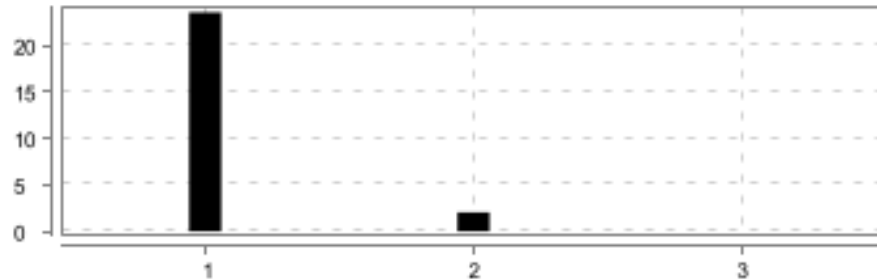

(S)- Forgot Password link

<div>FAILED</div> <div>DURATION - 1 m 4.925 s</div>		<div></div>	<div>Steps</div> <div>Total - 2</div> <div>Pass - 1</div> <div>Fail - 1</div> <div>Skip - 0</div>	<div></div>
<div>/ 1:38:46.634 pm // 1:39:51.559 pm /</div>				
<div>Login page feature</div>				
<div>@Smoke @Login</div>				

#	Step / Hook Details	Status	Duration
1	Given - Given user is on login page	PASSED	23.679 s
2	Then - Then forgot your password link should be displayed org.openqa.selenium.NoSuchElementException: no such element: Unable to locate element: {"method":"link text","selector":"Forgot your password?111"} (Session info: chrome=106.0.5249.119) For documentation on this error, please visit: https://selenium.dev/exceptions/#no_such_element Build info: version: '4.5.0', revision: 'fe167b119a' System info: os.name: 'Windows 10', os.arch: 'amd64', os.version: '10.0', java.version: '18.0.1.1' Driver info: org.openqa.selenium.chrome.ChromeDriver Command: [ae3928338ec4ec9cbc5183506845a764, findElement {using=link text, value=Forgot your password?111}] Capabilities {acceptInsecureCerts: false, browserName: chrome, browserVersion: 106.0.5249.119, chrome: {chromedriverVersion: 106.0.5249.61 (511755355844..., userDataDir: C:\Users\rajeev\AppData\Local\Temp\scoped_dir1060_10605249119}, goog:chromeOptions: {debuggerAddress: localhost:52705}, networkConnectionEnabled: false, pageLoadStrategy: normal, platformName: WINDOWS, proxy: Proxy(), se:cdp: ws://localhost:52705/devtools, se:cdpVersion: 106.0.5249.119, setWindowRect: true, strictFileInteractability: false, timeouts: {implicit: 0, pageLoad: 300000, script: 30000}, unhandledPromptBehavior: dismiss and notify, webauthn:extension:credBlob: true, webauthn:extension:largeBlob: true, webauthn:virtualAuthenticators: true} Session ID: ae3928338ec4ec9cbc5183506845a764 at java.base/jdk.internal.reflect.DirectConstructorHandleAccessor.newInstance(DirectConstructorHandleAccessor.java:67) at java.base/java.lang.reflect.Constructor.newInstanceWithCaller(Constructor.java:499) at java.base/java.lang.reflect.Constructor.newInstance(Constructor.java:483) at org.openqa.selenium.remote.codec.w3c.W3CHttpResponseCodec.createException(W3CHttpResponseCodec.java:200) at org.openqa.selenium.remote.codec.w3c.W3CHttpResponseCodec.decode(W3CHttpResponseCodec.java:133) at org.openqa.selenium.remote.codec.w3c.W3CHttpResponseCodec.decode(W3CHttpResponseCodec.java:53)	FAILED	3.038 s

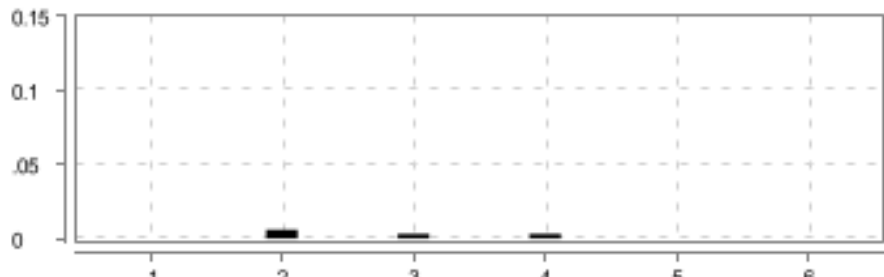

#	Step / Hook Details	Status	Duration
	<pre> at org.openqa.selenium.remote.HttpCommandExecutor.execute(HttpCommandExecutor.java:184) at org.openqa.selenium.remote.service.DriverCommandExecutor.invokeExecute(DriverCommandExecutor.java:167) at org.openqa.selenium.remote.service.DriverCommandExecutor.execute(DriverCommandExecutor.java:142) at org.openqa.selenium.remote.RemoteWebDriver.execute(RemoteWebDriver.java:547) at org.openqa.selenium.remote.ElementLocation\$ElementFinder\$2.findElement(ElementLocation.java:162) at org.openqa.selenium.remote.ElementLocation.findElement(ElementLocation.java:60) at org.openqa.selenium.remote.RemoteWebDriver.findElement(RemoteWebDriver.java:365) at org.openqa.selenium.remote.RemoteWebDriver.findElement(RemoteWebDriver.java:357) at com.pages.LoginPage.isForgotPwdLinkExist(LoginPage.java:28) at parallel.LoginPageSteps.forgot_your_password_link_should_be_displayed(LoginPageSteps.java:36) at ?.forgot your password link should be displayed(file:///C:/Users/rajee/git/CucumberPOMSeriesFramework_Repo/CucumberPOMSeries/ src/test/resources/parallel/LoginPage.feature:13) * Not displayable characters are replaced by '?'. </pre>		
	AFTER - parallel.ApplicationHooks.tearDown(io.cucumber.java.Scenario)	PASSED	5.978 s
	Forgot_Password_link		
			

(S)- Login page title

PASSED		DURATION - 1 m 5.842 s			<div>Steps</div> <div>Total - 3</div> <div>Pass - 3</div> <div>Fail - 0</div> <div>Skip - 0</div>	
/ 1:38:46.775 pm // 1:39:52.617 pm /						
Login page feature						
@Smoke @Login						



#	Step / Hook Details	Status	Duration
1	Given - Given user is on login page	PASSED	23.554 s
2	When - When user gets the title of the page	PASSED	2.038 s
3	Then - Then page title should be "Login - My Store"	PASSED	0.017 s

(S)- Login with correct credentials



SKIPPED		DURATION - 46.589 s			Steps	
/ 1:39:15.803 pm // 1:40:02.392 pm /					Total - 6	
Login page feature					Pass - 0	
@Regression @skip_scenario @Login					Fail - 0	
					Skip - 6	

#	Step / Hook Details	Status	Duration
1	Given - Given user is on login page	SKIPPED	0.000 s
2	When - When user enters username "rajeevanand1991@gmail.com"	SKIPPED	0.006 s
3	And - And user enters password "Selenium@12345"	SKIPPED	0.003 s
4	And - And user clicks on Login button	SKIPPED	0.003 s
5	Then - Then user gets the title of the page	SKIPPED	0.000 s
6	And - And page title should be "My account - My Store"	SKIPPED	0.000 s

(F)- Account Page Feature

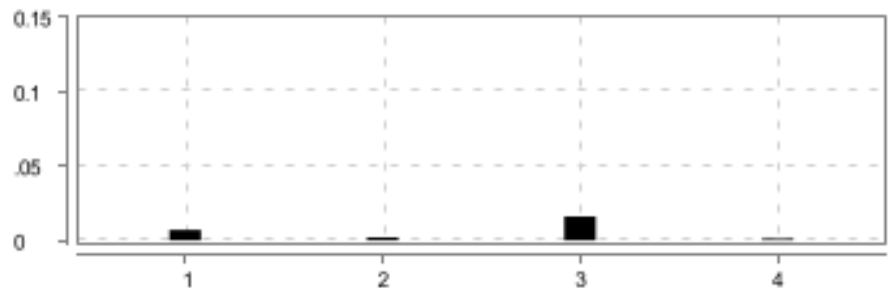

SKIPPED	DURATION - 1 m 37.964 s	<div>Scenarios</div> <div>Total - 4</div> <div>Pass - 3</div> <div>Fail - 0</div> <div>Skip - 1</div>	<div></div>	<div>Steps</div> <div>Total - 16</div> <div>Pass - 12</div> <div>Fail - 0</div> <div>Skip - 4</div>	<div></div>
/ 1:38:46.677 pm // 1:40:24.641 pm /					

(S)- Accounts page title

<div>PASSED</div> <div>DURATION - 1 m 5.318 s</div>		<div></div>	<div>Steps</div> <div>Total - 4</div> <div>Pass - 4</div> <div>Fail - 0</div> <div>Skip - 0</div>	<div></div>
<div>/ 1:38:46.678 pm // 1:39:51.996 pm /</div>				
<div>Account Page Feature</div>				
<div>@accounts</div>				

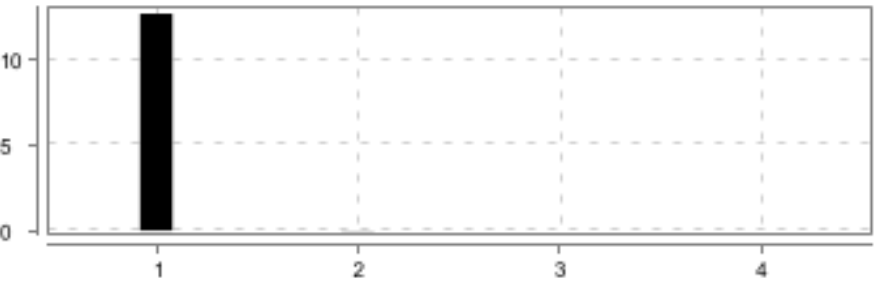

#	Step / Hook Details	Status	Duration	
1	Given - Given user has already logged in to application	PASSED	35.685 s	
	username			password
	rajeevanand1991@gmail.com			Selenium@12345
2	Given - Given user is on Accounts page	PASSED	0.213 s	
3	When - When user gets the title of the page	PASSED	0.124 s	
4	Then - Then page title should be "My account - My Store"	PASSED	0.001 s	

(S)- Accounts section count

SKIPPED		DURATION - 28.964 s			<div>Steps</div> <div>Total - 4</div> <div>Pass - 0</div> <div>Fail - 0</div> <div>Skip - 4</div> 	
/ 1:38:46.716 pm // 1:39:15.680 pm /						
Account Page Feature						
@skip_scenario						

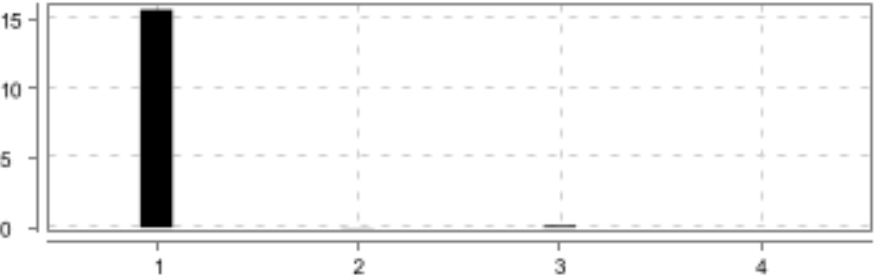

#	Step / Hook Details	Status	Duration	
1	Given - Given user has already logged in to application	SKIPPED	0.007 s	
	username			password
	rajeevanand1991@gmail.com			Selenium@12345
2	Given - Given user is on Accounts page	SKIPPED	0.002 s	
3	Then - Then user gets accounts section	SKIPPED	0.016 s	
	ORDER HISTORY AND DETAILS			
	MY CREDIT SLIPS			
	MY ADDRESSES			
	MY PERSONAL INFORMATION			
	MY WISHLISTS			
	Home			
4	And - And accounts section count should be 6	SKIPPED	0.001 s	

(S)- Accounts page title

PASSED	DURATION - 29.984 s		Steps Total - 4 Pass - 4 Fail - 0 Skip - 0	
/ 1:39:51.660 pm // 1:40:21.644 pm /				
Account Page Feature				
@accounts @Login				

#	Step / Hook Details		Status	Duration
1	Given - Given user has already logged in to application		PASSED	12.682 s
	username	password		
	dec2020secondbatch@gmail.com	Selenium@12345		
2	Given - Given user is on Accounts page		PASSED	0.022 s
3	When - When user gets the title of the page		PASSED	0.009 s
4	Then - Then page title should be "My account - My Store"		PASSED	0.000 s



(S)- Accounts section count

PASSED	DURATION - 32.607 s		Steps Total - 4 Pass - 4 Fail - 0 Skip - 0	
/ 1:39:52.034 pm // 1:40:24.641 pm /				
Account Page Feature				
@accounts				

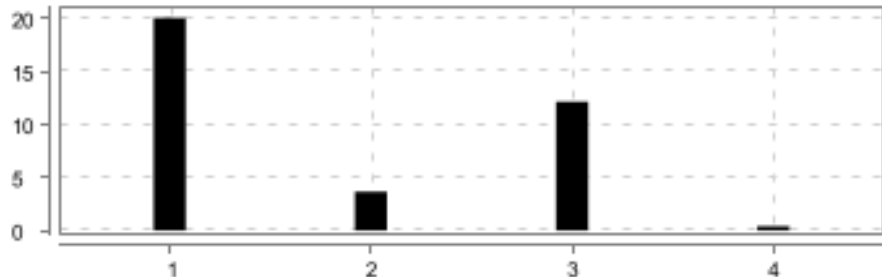

#	Step / Hook Details	Status	Duration	
1	Given - Given user has already logged in to application	PASSED	15.678 s	
	username			password
	dec2020secondbatch@gmail.com			Selenium@12345
2	Given - Given user is on Accounts page	PASSED	0.016 s	
3	Then - Then user gets accounts section	PASSED	0.139 s	
	ORDER HISTORY AND DETAILS			

#	Step / Hook Details	Status	Duration
	<div>MY CREDIT SLIPS</div> <div>MY ADDRESSES</div> <div>MY PERSONAL INFORMATION</div> <div>MY WISHLISTS</div> <div>Home</div>		
4	And - And accounts section count should be 6	PASSED	0.012 s

(F)- Contact Us Feature

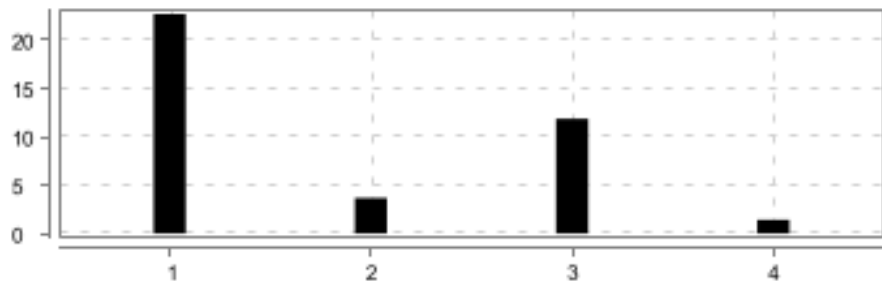

PASSED	DURATION - 1 m 26.972 s	Scenarios		Steps	
/ 1:38:46.700 pm // 1:40:13.672 pm /		Total - 6		Total - 24	
		Pass - 6		Pass - 24	
		Fail - 0		Fail - 0	
		Skip - 0		Skip - 0	

(S)- Contact Us scenario with different set of data

<div><div>PASSED</div><div>DURATION - 1 m 17.833 s</div></div>		 <table><thead><tr><th>Scenario</th><th>Count</th></tr></thead><tbody><tr><td>1</td><td>20</td></tr><tr><td>2</td><td>4</td></tr><tr><td>3</td><td>12</td></tr><tr><td>4</td><td>1</td></tr></tbody></table>	Scenario	Count	1	20	2	4	3	12	4	1	<div>Steps</div> <div>Total - 4</div> <div>Pass - 4</div> <div>Fail - 0</div> <div>Skip - 0</div>	
Scenario	Count													
1	20													
2	4													
3	12													
4	1													
/ 1:38:46.707 pm // 1:40:04.540 pm /														
Contact Us Feature														

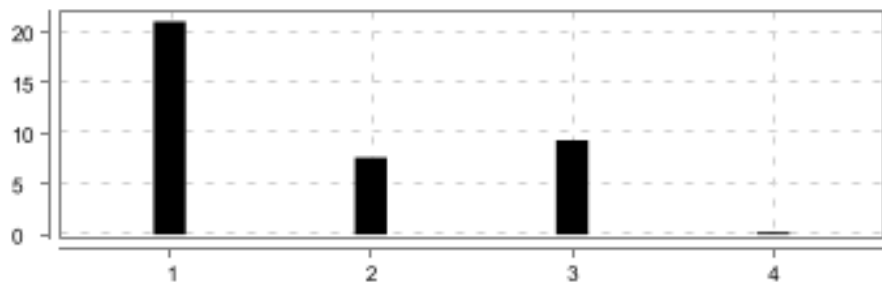

#	Step / Hook Details	Status	Duration
1	Given - Given user navigates to contact us page	PASSED	20.079 s
2	When - When user fills the form from given sheetname "contactus" and rownumber 2	PASSED	3.667 s
3	And - And user clicks on send button	PASSED	12.174 s
4	Then - Then it shows a successful message "Your message has been successfully sent to our team."	PASSED	0.398 s

(S)- Contact Us scenario with different set of data

<div>PASSED</div>	<div>DURATION - 1 m 16.788 s</div>	<div></div>	<div>Steps</div> <div>Total - 4</div> <div>Pass - 4</div> <div>Fail - 0</div> <div>Skip - 0</div>	<div></div>
<div>/ 1:38:46.719 pm // 1:40:03.507 pm /</div>				
<div>Contact Us Feature</div>				

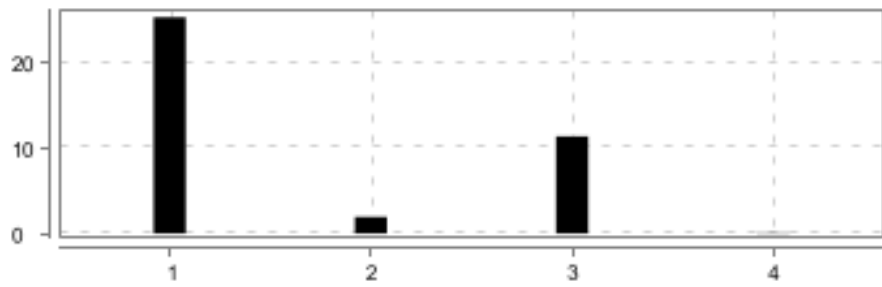

#	Step / Hook Details	Status	Duration
1	Given - Given user navigates to contact us page	PASSED	22.686 s
2	When - When user fills the form from given sheetname "contactus" and rownumber 0	PASSED	3.691 s
3	And - And user clicks on send button	PASSED	11.874 s
4	Then - Then it shows a successful message "Your message has been successfully sent to our team."	PASSED	1.427 s

(S)- Contact Us scenario with different set of data

<div>PASSED</div> <div>DURATION - 1 m 17.719 s</div>	<div></div>	<div><div>Steps</div><div>Total - 4</div><div>Pass - 4</div><div>Fail - 0</div><div>Skip - 0</div></div> <div></div>
<div>/ 1:38:46.728 pm // 1:40:04.447 pm /</div>		
<div>Contact Us Feature</div>		

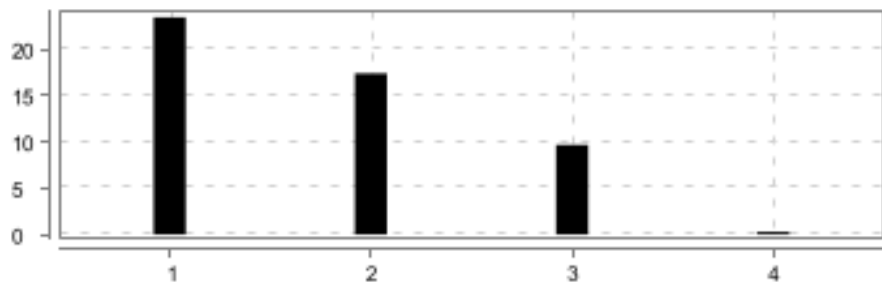

#	Step / Hook Details	Status	Duration
1	Given - Given user navigates to contact us page	PASSED	21.077 s
2	When - When user fills the form from given sheetname "contactus" and rownumber 3	PASSED	7.628 s
3	And - And user clicks on send button	PASSED	9.313 s
4	Then - Then it shows a successful message "Your message has been successfully sent to our team."	PASSED	0.211 s

(S)- Contact Us scenario with different set of data

<div>PASSED</div> <div>DURATION - 1 m 16.748 s</div>	<div></div>	<div><div>Steps</div><div>Total - 4</div><div>Pass - 4</div><div>Fail - 0</div><div>Skip - 0</div></div> <div></div>
<div>/ 1:38:46.759 pm // 1:40:03.507 pm /</div>		
<div>Contact Us Feature</div>		

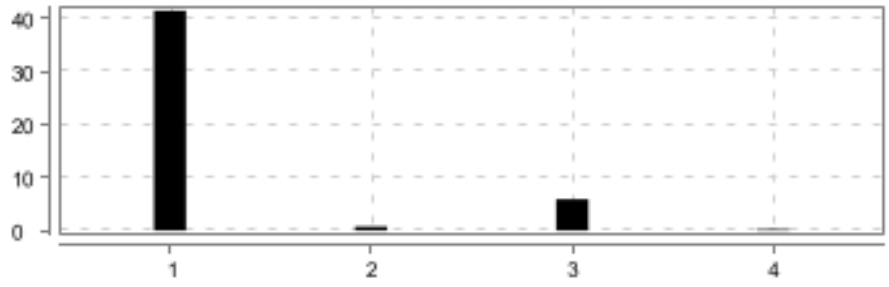

#	Step / Hook Details	Status	Duration
1	Given - Given user navigates to contact us page	PASSED	25.268 s
2	When - When user fills the form from given sheetname "contactus" and rownumber 4	PASSED	1.933 s
3	And - And user clicks on send button	PASSED	11.372 s
4	Then - Then it shows a successful message "Your message has been successfully sent to our team."	PASSED	0.074 s

(S)- Contact Us scenario with different set of data

<div>PASSED</div> <div>DURATION - 1 m 17.686 s</div>	<div></div>	<div><div>Steps</div><div>Total - 4</div><div>Pass - 4</div><div>Fail - 0</div><div>Skip - 0</div></div> <div></div>
<div>/ 1:38:46.823 pm // 1:40:04.509 pm /</div>		
<div>Contact Us Feature</div>		

#	Step / Hook Details	Status	Duration
1	Given - Given user navigates to contact us page	PASSED	23.423 s
2	When - When user fills the form from given sheetname "contactus" and rownumber 5	PASSED	17.380 s
3	And - And user clicks on send button	PASSED	9.667 s
4	Then - Then it shows a successful message "Your message has been successfully sent to our team."	PASSED	0.293 s

(S)- Contact Us scenario with different set of data

PASSED	DURATION - 1 m 26.841 s		Steps Total - 4 Pass - 4 Fail - 0 Skip - 0	
/ 1:38:46.831 pm // 1:40:13.672 pm /				
Contact Us Feature				

#	Step / Hook Details	Status	Duration
1	Given - Given user navigates to contact us page	PASSED	41.478 s
2	When - When user fills the form from given sheetname "contactus" and rownumber 1	PASSED	0.757 s
3	And - And user clicks on send button	PASSED	5.903 s
4	Then - Then it shows a successful message "Your message has been successfully sent to our team."	PASSED	0.224 s

(Step) AFTER - parallel.ApplicationHooks.
tearDown(io.cucumber.java.Scenario)

(S) Forgot Password link

(F) Login page feature

Call us now: 0123-456-789

GET SAVINGS NOW

Contact us Sign in

Your Logo
a new experience

Search

Cart (empty)

WOMEN DRESSES T-SHIRTS

Authentication

AUTHENTICATION

CREATE AN ACCOUNT

Please enter your email address to create an account.

Email address

Create an account

ALREADY REGISTERED?

Email address

Password

Forgot your password?

Sign in