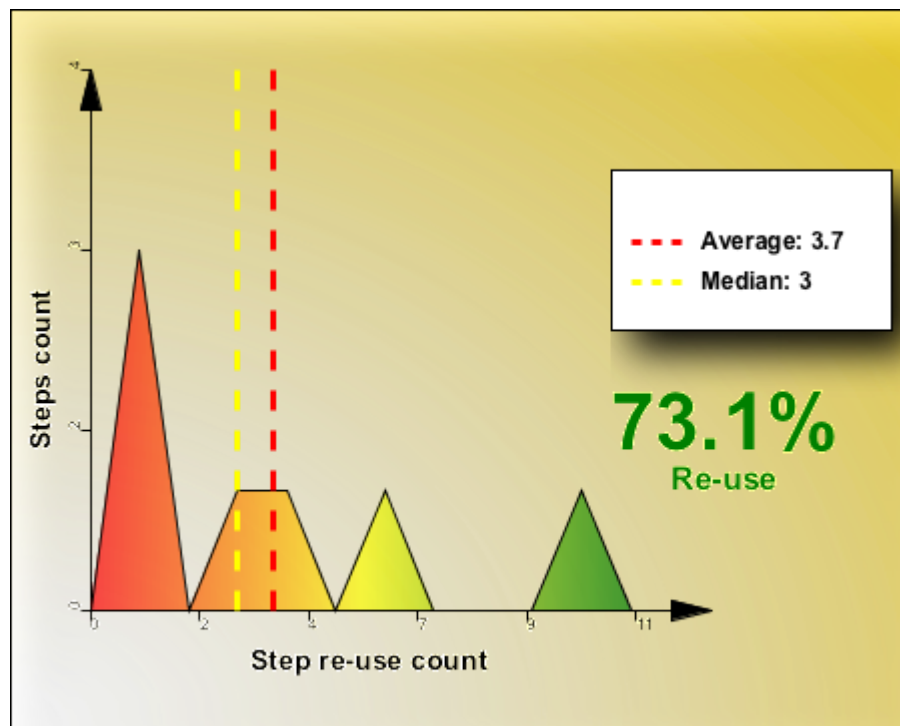


Cucumber Usage Statistics

Overview Graph



Overview Table

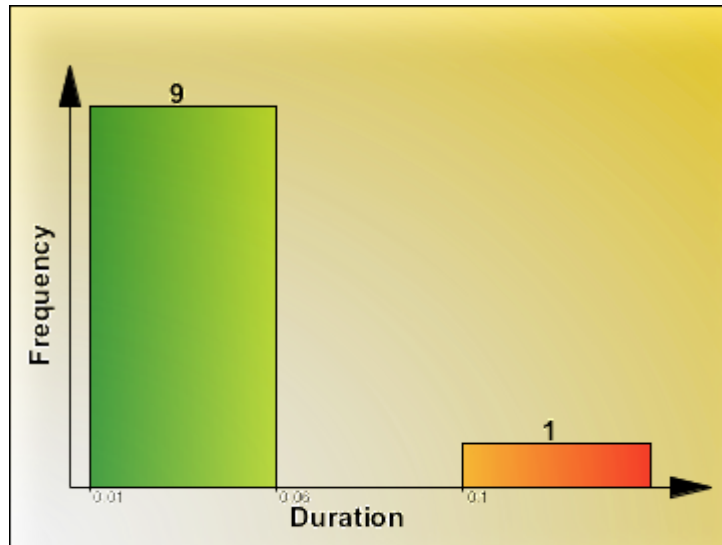
#	Expression	Occurences	Duration				
			Average	Median	Minimal	Maximal	Total
1	^I wait for (\d+) seconds	10	0.03s	0.02s	0.01s	0.15s	0.29s
2	^I click on "([^"]*)"	6	24.01s	39.34s	2.48s	47.04s	144.08s
3	^I scroll till "([^"]*)"	4	51.47s	69.73s	16.37s	83.38s	205.88s
4	^I wait until "([^"]*)" (appears disappears)	3	19.66s	11.02s	6.74s	41.22s	58.98s
5	^I start the automation	1	2.34s	2.34s	2.34s	2.34s	2.34s
6	^I see "([^"]*)"	1	31.98s	31.98s	31.98s	31.98s	31.98s
7	^I executing the hookclass	1	0s	0s	0s	0s	0s

Cucumber Usage Detailed Information

[^I wait for \(\d+\) seconds](#)

Step Name	Duration	Location
I wait for 20 seconds		
	0.15	Home.feature:10
	0.026	Home.feature:16

	0.027	Home.feature:22
	0.012	Home.feature:26
	0.012	Home.feature:32
I wait for 10 seconds		
	0.019	Home.feature:13
	0.011	Home.feature:30
I wait for 40 seconds		
	0.013	Home.feature:20
I wait for 30 seconds		
	0.017	Home.feature:24
	0.009	Home.feature:28



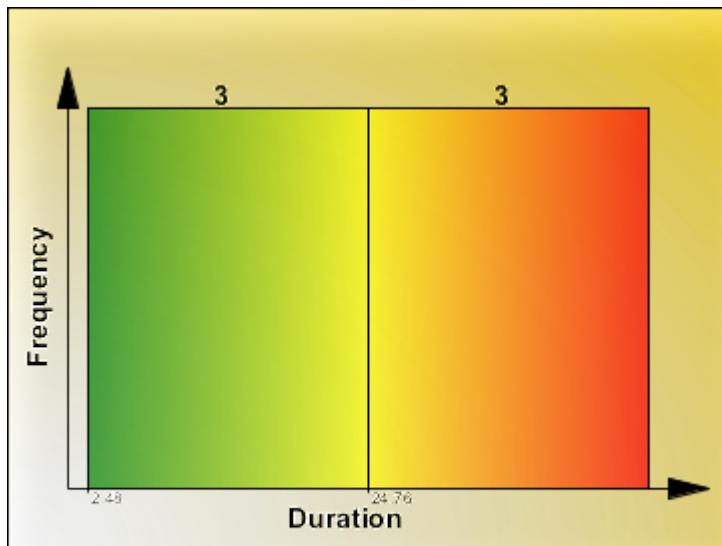
Duration Characteristic	
Average	0.03s
Median	0.02s
Variance	0
Skewness	2.57
Minimum	0.01s
Maximum	0.15s
Total	0.29s

[To Overview Table](#)

^I click on "([^\"]*)" \$

Step Name	Duration	Location
I click on "Category"		
	12.075	Home.feature:12
I click on "TV, Appliances"		
	2.53	Home.feature:17
I click on "Televisions"		
	2.481	Home.feature:19
I click on "View all 40 & 43 TVs"		
	47.042	Home.feature:23
I click on "Sony Bravia 108"		
	40.613	Home.feature:27
I click on "Add to Cart"		
	39.336	Home.feature:33

Duration Characteristic	
Average	24.01s
Median	39.34s




Variance	351.4
Skewness	-0.03
Minimum	2.48s
Maximum	47.04s
Total	144.08s

[To Overview Table](#)

I scroll till "([^"]*)"

Step Name	Duration	Location
I scroll till "TV, Appliances"	16.37	Home.feature:15
I scroll till "View all"	69.726	Home.feature:21
I scroll till "Sony Bravia 108 cm"	36.401	Home.feature:25
I scroll till "Add to Cart"	83.38	Home.feature:31




Duration Characteristic	
Average	51.47s
Median	69.73s
Variance	702.65
Skewness	-0.11
Minimum	16.37s
Maximum	83.38s
Total	205.88s

[To Overview Table](#)

I wait until "([^"]*)" (appears|disappears)

Step Name	Duration	Location
-----------	----------	----------

I wait until "Category" appears		
	11.024	Home.feature:11
I wait until "TV, Appliances" appears		
	41.224	Home.feature:14
I wait until "Televisions" appears		
	6.737	Home.feature:18




Duration Characteristic	
Average	19.66s
Median	11.02s
Variance	235.52
Skewness	0.67
Minimum	6.74s
Maximum	41.22s
Total	58.98s

[To Overview Table](#)

^I start the automation\$

Step Name	Duration	Location
I start the automation		
	2.343	Home.feature:5




Duration Characteristic	
Average	2.34s
Median	2.34s
Variance	0
Skewness	0
Minimum	2.34s
Maximum	2.34s
Total	2.34s

[To Overview Table](#)

^I see "([^"]*)" \$

--	--	--

Step Name	Duration	Location
I see "rupees 37,990"		
	31.98	Home.feature:29




Duration Characteristic	
Average	31.98s
Median	31.98s
Variance	0
Skewness	0
Minimum	31.98s
Maximum	31.98s
Total	31.98s

[To Overview Table](#)

^I executing the hookclass\$

Step Name	Duration	Location
I executing the hookclass		
	0	Home.feature:6



Duration Characteristic	
Average	0s
Median	0s
Variance	0
Skewness	0
Minimum	0s
Maximum	0s
Total	0s

[To Overview Table](#)