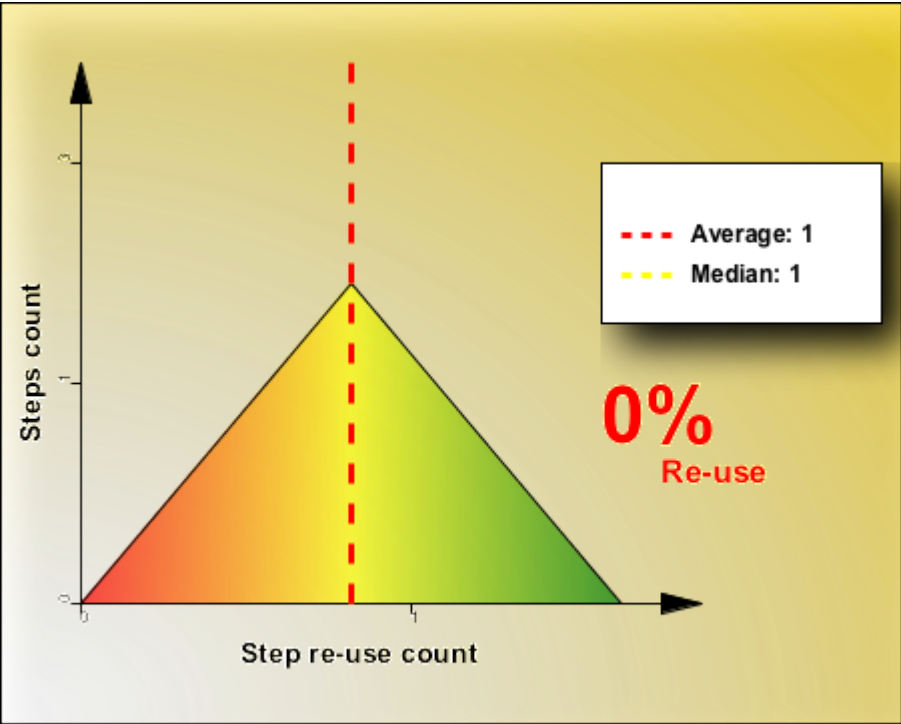


Cucumber Usage Statistics

Overview Graph



Overview Table


| # | Expression | Occurences | Duration | | | | |
|---|------------------------------|------------|----------|--------|---------|---------|-------|
| | | | Average | Median | Minimal | Maximal | Total |
| 1 | ^I start the automation\$ | 1 | 0.38s | 0.38s | 0.38s | 0.38s | 0.38s |
| 2 | ^I executing the hookclass\$ | 1 | 0s | 0s | 0s | 0s | 0s |

Cucumber Usage Detailed Information

^I start the automation\$

| Step Name | Duration | Location |
|------------------------|----------|-----------------------------|
| I start the automation | 0.385 | ChromeBrowserTest.feature:7 |

| Duration Characteristic | |
|-------------------------|-------|
| Average | 0.38s |
| Median | 0.38s |
| Variance | 0 |
| Skewness | 0 |
| Minimum | 0.38s |
| | |




| | |
|---------|-------|
| Maximum | 0.38s |
| Total | 0.38s |

[To Overview Table](#)

^I executing the hookclass\$

| Step Name | Duration | Location |
|---------------------------|----------|-----------------------------|
| I executing the hookclass | 0 | ChromeBrowserTest.feature:8 |



| Duration Characteristic | |
|-------------------------|----|
| Average | 0s |
| Median | 0s |
| Variance | 0 |
| Skewness | 0 |
| Minimum | 0s |
| Maximum | 0s |
| Total | 0s |

[To Overview Table](#)